



GameDay Registration Guideline

Purpose

This policy outlines the requirements for Team and Player registrations to the NPBA Leagues using the GameDay App.

Definitions

GameDay Application database that BBNZ uses to register its members.

BBNZ Basketball New Zealand Inc BBT Basketball Taranaki Inc

NPBA New Plymouth Basketball Association Inc

Policy Statement

- 1. All teams must be registered to the relevant NPBA competition.
- 2. All players must register via the link for Player Registrations on the New Plymouth Basketball Association website or the link that will be sent to previous years contacts.
- 3. All players must register to the team they intend to play for.

Approval

This policy has been approved by the NPBA Leagues committee on 14th February 2023

Guideline

Teams Registration

Team contacts entering teams into NPBA competitions must read the terms and conditions on the entry form that will be available on the New Plymouth Basketball Association website. If they intend to enter a team, they must complete and return the entry form, then register online using the GameDay app which will be available on the website. Once the "Team Registration" app is selected, follow the prompts on screen:

- 1. Select "New Team Registration" and continue.
- 2. Select the Competition from the dropdown list.
- 3. Populate the remaining fields on this page. (Note: the fields with an * are compulsory.
- 4. Confirm selection.

Team contacts are to take note of their team code as this is required for your players to register to the team.

Players Registration

All players, coaches, managers, officials, and volunteers must register to NPBA for the current season to entitle them to play. If they already have a GameDay registration passport from previous seasons, all of the information is retained, and the only requirement is to confirm member type (i.e. player, coach, manager, official, or volunteer) then confirm their details. This is required at the star of each year. New members are required to populate all mandatory fields. A link for "Player Registration" can be found on the NPBA website, or use this QR code:

An email notification may have also been sent to existing members to register for the upcoming season.

Players Registering to Their Team

Each player is required to register to their team. First, they must register as a player. The team contact person should have received a team code when registering the team. This will be required when each player want to register to their team. The link to the "Member to Team" form can be found on the NPBA website under the registration tab:

- 1. Open the NPBA website: http://www.newplymouthbasketball.co.nz/
- 2. Click on Registrations tab:



3. Click on Member to Team (or use this QR code):

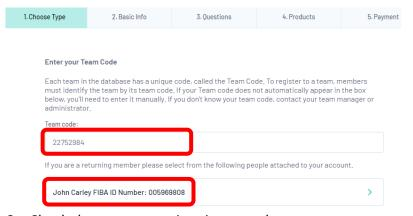




4. Enter your email address logon, continue, then your password:

1. Choose Type	2. Basic Info	3. Questions	4. Products	5. Payment
Please enter your email address below				
Email address				
This email is required for confirmation of your registration and future registration access.				
		Continue		

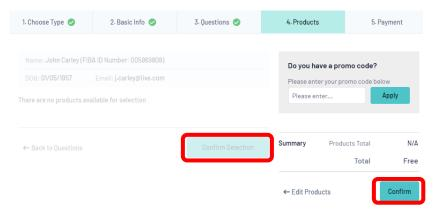
5. Enter the team code, then click on your name.



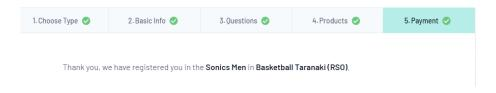
6. Check that you are registering as a player:



- 7. On the questions tab, if all data is correct, then confirm.
- 8. On the products tab, confirm selection, then confirm.



9. Your confirmation should look like this:



Thankyou for your GameDay registration.