

2015

ANNUAL REPORT



CONTENTS

| AFL Sydney 2015 Officials | 2 |
|---|-----|
| Football Operations Manager's Report | 3 |
| Sponsorship/Approved Suppliers | 7 |
| AFL Sydney Umpiring Group Report | 8 |
| Representative Football | 10 |
| Phelan Medal | 16 |
| Phelan Medallist | 18 |
| AFL Sydney Rising Star | 19 |
| Volunteer of the Year | 21 |
| AFL Merit Award | 21 |
| Hall of Fame | 22 |
| Life Membership | 23 |
| Club Championship Award | 25 |
| AFL Sydney Team of the Year | 26 |
| Finals | 28 |
| Finals Match Results | 30 |
| Grand Final Photos | 40 |
| Club of the Year Program | 41 |
| Digital Sports | 42 |
| Football Record | 42 |
| Photography | 42 |
| Tribunal | 43 |
| 2015 Premiers | 44 |
| 2015 Grand Final Best on Ground Winners | 45 |
| 2015 Miscellaneous Awards | 45 |
| 2015 Leading Goal Kickers | 46 |
| 2015 League Best and Fairest | 47 |
| 2015 Competition Ladders | 60 |
| From the Vault | 63 |
| 2015 Home and Away Results | 64 |
| Club Statistics | 97 |
| Benchmarking | 104 |

Photos in the Annual Report courtesy of Michael Vettas Photography & Leigh Gazzard

AFL SYDNEY

2015 OFFICIALS

Football Operations Manager
Matthew Graham

Football Operations Coordinator Scott Burkinshaw

State Football Operations Manager
Darren Simpson

Community Football Manager
Taleah Neowhouse

Tribunal Panel

Brian Langton (Chair)

Chris Raper

Barry Richardson

Richard O'Keefe

Kim Perry

Tony O'Donnell

Appeals Board

Peter Hastings (Chair)

Alec Leopold

Tim Barling

Trish McDonald

Jason Downing Investigations Officer
Daniel Reiss Graeme Merkel

Representative Staff

| Coach | Seniors Roger Moten | Womens Stuart Newman Siom Berry |
|-----------------------------|---|--|
| Asst Coaches/ Selectors | Terry Mudge Jon Hayres Tony Overall | Tracey Kick Abe Caroca |
| Selector/Manager Captain | Matthew Graham Matt Carey | Matthew Graham Jen Lew & Nikki Perrett |
| Physios Trainers | James Sutherland Russell Penton | |

Hall of Fame Members

Ralph Roberston, Jack Dean, Stan Milton, Roy Hayes, Jimmy Stiff, Jack Williamson, Harry Free, Col Harris, Billy McKoy, Rod Podbury, Ellis Noack, Cec Quilkey, Jack Armstrong, John Hardy, Frank Dixon, Rod Miles, Bryan Tyler, Dan Wilson, Ray Moore, Alf Penno, Ian Allen, John Grose, Anthony Quinn, Chris O'Dwyer, Graeme Sambrook, Paul Bouchier, Simon Wilson, William Cottis, Ralph Turner, Bob Sterling, Trevor Burnett, Jarrod Crosby, Jaret Hogarth, Jason McPherson, Cliff Matson, Barnaby Howarth, Lindsay Hetherington, Russell Matheson, Geoffrey Green, Albert Herbert-Ellis

Life Members

Pat Hayes, Ellis Noack, Mark Rendell, John Armstrong, Peter Physick, Ian Wright, Barbara Dickins, Frank Kalayzich

FOOTBALL OPERATIONS REPORT

Having now moved into a new role within AFL NSW/ACT, it is with mixed emotions that I reflect on not just the 2015 season, but also the previous few years in my role as AFL Sydney Football Operations Manager. It was a passion for the league itself that led me to a career change and a job at AFL NSW/ACT and was always one I felt extremely privileged to be in. While certainly a very challenging role, it is one that I very much enjoyed and look fondly back on.

Things don't stand still for very long at all in footy and the 2015 AFL Sydney season was no different with a typically busy year starting as soon as the 2014 season concluded. As always there were highs and lows along the way but overall the league enjoyed another season of growth and increased professionalism.

2015 was the first year where the immediate support team remained steady which was certainly a huge advantage in all aspects and was reflected in the way the competition was administered. Scott Burkinshaw as Football Operations Coordinator was once again a pillar of support in the operations of the competition and deserves significant recognition for his unwavering assistance. There were plenty of noteworthy events across the 2015 season and once again AFL Sydney was fortunate enough to share in a feature milestone of one of its members when Frank Kalayzich umpired his 500th AFL Sydney First Grade match in the Round 10 Premier Division blockbuster between Manly-Warringah and East Coast. This day would prove one of the real highlights of the 2015 season with the two competing clubs, the wider AFL Sydney community and a few high profile umpiring stars coming together at Weldon Oval for a brilliant celebration of an amazing achievement. In what would be Frank's final season of umpiring, his wonderful contribution to umpiring and AFL Sydney was recognised at the year end Phelan Medal night with a feature video package on the day finished off with Frank being made a Life Member of AFL Sydney.

The league once again saw 10 divisions of football as per 2014 with a total of 91 teams completing the season. This included 59 senior men's teams, 16 senior women's teams and 16 Under 19's teams.

The season itself got off to a bumpy start with the withdrawal of Campbelltown from the Premier Division competition just days before the first round which put the best laid plans into disarray. The withdrawal meant that the Premier Division Competition would only be contested by nine teams across eighteen rounds with a bye each weekend for one team. While not ideal, the clubs should be thanked for their understanding in this difficult situation and despite a few anomalies in the fixture which couldn't be helped due to the timing, the change didn't have a significant impact on the division.

Similarly, the Women's Division One competition was also affected by a late team withdrawal when the previously dominant Balmain Dockers side advised the league in the lead up to the season that they did not have the numbers to field a side. This change saw the competition reduced to seven teams and like the Premier Division competition, one bye each weekend. Outside of these late team withdrawals, the most anticipated change in 2015 was the return of the East Coast Eagles First Grade side into Premier Division after their withdrawal from the NEAFL competition at the conclusion of the 2014 season. The return of this side created a huge amount of interest in the lead up to the season and now that the season has concluded, there is no question that their return was a real positive for the league.

Across the divisions, we saw the most even competitions since divisionalisation came into effect which is evidenced best by the number of wins by the lesser performed teams in most of the divisions. While the nature of Sydney football means that there will always be anomalies that do not necessarily support this, the settling of teams into the correct divisions is close to being correct and should be evident in 2016. Of course the flip side to divisionalisation is the significant added stretch on clubs and resources, in particular for larger clubs, and this is something that certainly needs continual review of.

To support this, of the ten premiership cups on offer in 2015, we once again saw a very good spread of clubs winning them with nine separate clubs crowned premiers and only Sydney University claiming two (Men's Divisions One and Three). We also saw Wollondilly (Men's Division Four) and Gosford (Women's Division Two) claim their first silverware within AFL

Sydney which shows the spread of clubs we now have in the league. Interestingly, only two of the ten minor premiers managed to win the premiership which also shows the evenness of the competitions.

The 2015 finals series were once again a season highlight and arguably the best and certainly the tightest for many years. Outside of the Division Five match won comfortably by UTS, the biggest winning margin of the other nine Grand Finals was Pennant Hills Premier Division victory by 35 points, a game in which they trailed at three quarter time!

This years Premier Division competition had plenty of interest in it well before the first bounce of the ball with the return of East Coast's first grade side to the league. With some well-planned fixturing, the Eagles kick started their season at home against Manly-Warringah, the new boys on the block who were coming off back-to-back flags in their first two years of the competition. With great weather and a big crowd, the season kicked off in style and the game certainly didn't disappoint. Running riot, the Eagles looked home early in the last quarter as they led by 40 points however a typical Manly-Warringah fight back followed where they claimed victory with a kick after the siren. The season was underway.

The opening round loss for East Coast would be their last however until the final game of the year as they dominated the competition. Pennant Hills finally broke the curse Manly-Warringah held over them in Round 2 with one of three victories over the year against the Giants and those two sides along with St George were the only real genuine threats to the Eagles during the year. UTS under new coach Nic Fosdike were the big improvers in Premier Division and showed signs that their maiden Premier Division finals appearance may not be too far away. With a huge turnover of players, Western Suburbs struggled for consistency and were the big fallers while UNSW/ES finished the year with the wooden spoon after managing just the single win for the year.

After falling short against Manly-Warringah in the 2013 and 2014 Grand Finals, it was a very popular and deserved Premier Division premiership for the Pennant Hills Demons in what was a high quality, thrilling Grand Final at Henson Park (due to the unavailability of Blacktown International Sportspark).

The Men's Division One competition was once again an even affair with Balmain the benchmark during the home and away season. It was however Sydney University, the clubs third grade side who were in their first year in the Division One competition who amazingly came from 5th position on the ladder to claim a heart stopping 1 point victory over Pennant Hills in the Grand Final. After a dominant couple of recent seasons by Sydney University, the Women's Division One competition was a much more even affair in 2015 as highlighted by the finals series. Newtown were the main beneficiary of Balmain's withdrawal from the competition with a number of key in's which ultimately proved the difference for the Breakaways as they defeated Sydney University in a tight Grand Final.

The Under 19's competitions this year couldn't have had two different seasons. The Division One competition proved to be a high quality and extremely even division which highlights the talent coming from the city. Pennant Hills were dominant early but in the end the quality within North Shore showed through as they defeated UNSW/ES in a very close Grand Final. The Division Two competition however was a completely different story as teams struggled for numbers which meant a number of team withdrawals prior and during the season and a competition littered with forfeits. In saying that, the two sides that contested the Division Two Grand Final, put on an extremely entertaining and high quality match (the highest quality Division Two football have seen in recent years) where eventually Western Suburbs claimed back to back flags.

The Under 19 Division Two sides do face a difficult challenge year on year to attract the more participant style player with generally the talented players naturally attracted to Division One which is flourishing. The issues particularly in Division Two were a regular topic of discussion at the AFL Sydney Strategy Group meetings and clubs were also consulted on their thoughts of the right ages for this competition. Being only the first genuine year of Under 19's, it was unanimously agreed by clubs and the Strategy Group that another year of Under 19's football was required to determine the success or otherwise of the Under 19 age.

And so at the conclusion of the 2015 season, the full list of premiers were: Pennant Hills (Premier Division), Sydney University (Men's Division One), Blacktown (Men's Division Two), Sydney University (Division Three), Wollondilly (Division Four), UTS (Division Five), Newtown (Women's Division One), Gosford (Women's Division Two), North Shore (Under 19's Division One) and Western Suburbs (Under 19 Division Two).

As one of the benchmark clubs across all area in the league, it was fitting that Pennant Hills added the Club Championship award to their list of achievements this year. The Club Championship award is given for on field results of the clubs three highest grades, in their case Premier Division, Division One and Under 19's Division One who all finished in the top 3 after the home and away season in each competition. Camden enjoyed their best season in all aspects and finished runner-up with the winner of the previous three years award Manly-Warringah finished third.

Once again Representative football had an important role within AFL Sydney in 2015 in the form of senior men's and women's sides. The Development / Under 23's representative team did not continue in 2015 for a number of reasons including budget pressures. Once again the buy in from the players was brilliant and I sincerely thank the clubs and players involved for their support. Their support once again ensured a great program and confirmation it is an important piece for AFL Sydney.

The 2015 Representative program started on the opening weekend of the AFL Sydney season which was obviously much earlier than ever before when the womens side played AFL Canberra in Game 1 of the two game series. This was mainly due to the fixture of the AFL Women's match being earlier than normal and provided an opportunity for the players to be viewed in order to be drafted by either the Melbourne Demons or the Western Bulldogs. After a dour first half, the AFL Sydney side exploded into action in the 3rd and 4th quarters to play some very attractive football and run out dominant 8.5-53 to 2.6-18 winners.

Once again the Queens Birthday Long weekend saw the main weekend of representative football when the AFL Sydney senior men's and women's teams took on AFL Canberra on the Saturday at Blacktown International Sportspark. Missing more than a dozen of their first string side who were in Melbourne to play in the State game against Victoria, the women's side were outplayed by AFL Canberra in the second game of the series to go down by 38 points. The men however recorded their first back to back rep footy victory in many years when they scraped home by 12 points in a thrilling contest and retain the Carter – Jesaulenko Shield.

2015 saw significant changes to the AFL Sydney – NEAFL relationship which must be seen as a huge positive for the league. This included changes to the eligibility criteria (required to be former players, students etc) for Sydney University Premier Division players. Players who did not meet this criteria but were selected on the Sydney University NEAFL list, were put into a mini draft where AFL Sydney Premier Division clubs (excluding Sydney University) bid on players and would be required to play with the team they were selected by if they were not selected in the NEAFL team (or Swans or Giants NEAFL sides). This led to quite a number of these players playing a significant number of AFL Sydney games.

This year we also ran a Blue Sock themed round in support of the important work which Beyond Blue do which all men's clubs took part in. All senior men's sides wore specially designed blue socks for one round with proceeds of the socks, and additional fundraising, going directly to Beyond Blue. Close to \$30,000 was contributed to the cause which was a very impressive effort and particular praise should be given to Wollondilly who contributed over \$20,000 of this! The Club of the Year program was again in place in 2015 to reward those clubs who achieve administration excellence. Pennant Hills set the benchmark for all clubs in this program to go with their on field success. In total this year \$19,020 was returned to the clubs under this program.

The contentious Pathway Policy was abolished at the start of the 2015 season meaning junior players were able to go to any senior club of their choice without restrictions putting the onus back on clubs to develop relationships with their natural feeder clubs.

Umpires were again supplied by the NSWAF Umpires Association under the existing CBA Agreement, and we thank them for their support. 2015 saw the appointment of more umpires to AFL Sydney matches than ever before which is a real positive for all involved. In particular

thanks should go to AFL Sydney Head Coach Ashley Thomas and NSW/ACT Community Umpiring Manager Graham Glassford for their work and support throughout the season. A new Prescribed Penalty System (PPS) was introduced in 2015 to line up with the AFL's new matrix. Again players who were reported were given the option of taking a set penalty rather than appearing before the tribunal. The reporting umpire completed a report template which was then assessed and converted into points and subsequently the penalty that the player would be offered under the PPS. The main change from previous years was that players offered a prescribed penalty received a one match discount if they plead guilty.

The independent tribunal panel were kept very busy in 2015 with at least one hearing almost every week so thanks must go to the panel, led by Chairman Brian Langton, who volunteer their time week in week out.

The Phelan Medal Presentation Dinner was once again a huge night for the league with over 650 people attending the gala event at Doltone House, Pyrmont. It was a great way to end the season for all those involved and congratulations to all award winners. In particular, Connor Pettersson from Manly-Warringah who claimed his first Phelan Medal after polling well in recent years.

The Women's Division One medal was named for the first time in 2015 in honour of the first women's AFL Commissioner Sam Mostyn who has been a regular at the awards night for many years and played a significant role in female football in the region. Macquarie Universities Amanda Farrugia was a popular winner of the medal.

Fittingly, Barb Dickin and Frank Kalayzich were awarded Life Membership for their exceptional service to the code in Sydney while the late Albert Ellis was inducted into the Hall of Fame. The AFL Sydney website was once again the main source of information for the AFL Sydney competition. This was again updated on a daily basis providing plenty of interesting information for the AFL Sydney community. These articles, linked in with our social media platforms, proved as popular as ever with huge viewer numbers and discussion among the community.

The AFL Sydney Football Record was once again published for all home and away rounds and finals weeks. A monumental weekly task completed by Scott Burkinshaw, we would also like to acknowledge the clubs for their contributions along with the NSW AFL History Committee for their input.

Once again we were fortunate enough to have the AFL Sydney Match of the Week streamed live through the AFL Sydney YouTube channel. This service was again provided by Craig Abercrombie and Digital Sports and continued to be cutting edge with the introduction of some great features. A big thank you goes to Craig for the quality productions of the Match of the Week, the Phelan Medal and the finals series.

As can be clearly seen, 2015 was once again another extremely busy AFL Sydney season and I would like to acknowledge in particular the work of Scott Burkinshaw who for the past two years has made my job so much easier. I would like to also acknowledge the dedicated staff of AFL NSW/ACT and volunteers who's hard work and dedication to contribute to another successful year, namely Darren Simpson, Luke Turner, Taleah Neowhouse, Bob Robinson, Sam Canavan, Graham Glassford and the Umpiring Group, Club Presidents and their committees along with the AFL NSW/ACT Management Team and AFL Sydney Tribunal.

Before I move on however, I would like to thank all clubs for their support and assistance over the past three years in this challenging role. While the nature of any footy ops position means that it is not always smooth sailing, my endeavour has always been to make decisions for the betterment of the league and our great game. AFL Sydney was the department where I wanted to work when I joined AFL NSW/ACT so I feel incredibly fortunate to have spent close to 4 seasons in and around this great league. I have met countless amazing people, all passionate about the game and am very fortunate to have made many great friends along the way.

I now move into the role of AFL NSW/ACT Facilities Manager and look forward to continuing to work closely with AFL Sydney clubs, albeit in a different capacity.

Matthew Graham AFL Sydney Football Operations Manager

SPONSORSHIP/APPROVED SUPPLIERS

AFL NSW/ACT was again the major contributor to the funding of the AFL Sydney competition.

As part of the AFL NSW/ACT Licence Agreements, AFL Sydney was able to benefit by way of assistance for resources such as Footballs, Representative gear and medical supplies. Clubs were able to benefit by way of cheaper prices due to the AFL's buying power.

BLK, 'Beyond Limits Known', came on as the major sponsor of the AFL Sydney competition and will continue the sponsorship for the next two years.

In 2015 AFL NSW/ACT continued more cost effective process for ordering footballs via a centralised ordering system. Rather than each club sourcing their own Sherrin footballs they could now place an order with the AFL who would then in turn place a bulk order with Sherrin and arrange for distribution of the footballs.

In 2015 the Approved Suppliers were:

Apparel:

Aceit, Canterbury, Powerplay, JSsports, Star Athletic, BLK

Football:

Sherrin

Medical:

Victor

Sports Supplies:

Hart Sport, PILA

Drinks

Coca-Cola

Compression Garments:

■ 2XU





Annual Report - Sydney AFL Umpiring Group



The 2015 season can be adjudged a successful year for the umpires. While having modest growth the engagement of the umpires at training and also at games was the best it has ever been.

With the additional engagement of the umpires the Umpiring group committed to ensuring Field umpires were appointed to six grades of football each week (from after the fourth week of the season). This meant that Women's Division One and the Under 19 Division Two had Field umpires appointed to all games.

In 2015 a six week trial was conducted in the Women's Division One utilizing only one Field Umpire that was from our Umpire Talent Pathway. With the importance of women's football growing, 70% of all the games played had Field/Boundary/Goal umpires appointed. Two games towards the end of the season were identified for NEAFL Umpires to be appointed to.

Junior Umpires from the Greater Sydney Juniors again provide great assistance by filling many of the Boundary and Goal umpire appointments. This is a terrific vehicle to

provide a link between juniors and seniors and is an integral part of a young umpire's pathway.



Round Ten of Premier Division saw Frank Kalayzich umpire his 500th Premier Division game with two legends of umpiring, Ray 'Razor' Chamberlin and AFL games record holder Hayden Kennedy. The support of the football community was sensational in particular Manly Warringah Giants and the East Coast Eagles Football Clubs. The game drew national media attention and provided a great promotion of umpiring.

111 Club Appointed Field Umpires registered online this season which is the best result since the inception of formal registration. In lower grades there will always be a heavy reliance on Club Appointed Umpires to fill the void. The challenge is ensuring that each of the umpires is correctly skilled to ensure a safe and fair environment for all players. With only 11% of the umpires involved



currently accredited, clubs, the umpires involved, the league and the umpiring group need to ensure that the appropriate education is undertaken.

Representative Appointments for 2015 were:-

AFL Sydney v AFL Canberra

Field: Dean Garroway; Luke Jobson **Boundary:** Max Petrovic; Braydon Pilot

Goal: Alex Chisholm

AFL Sydney v AFL Canberra Women's

Field: Tom Smith

Boundary: Emma Bellenger; Sam Button **Goal:** Andre Avedissian; Nic Ford

AFL Sydney/Canberra U22's v Black Diamond AFL

Field: Matt Geddes

Boundary: Conor Nakkan

Goal: Victor Petrovic

Sydney Umpires are well represented on the NEAFL Umpires Panel. Five Goal umpires, seven Boundary and eight Field umpires were selected to games in 2015.

At the NSWAFUA Presentation Dinner the following awards were presented to AFL Sydney Umpires:

Field Umpire of the Year:

Boundary Umpire of the Year:

Coal Umpire of the Year:

Dean Garroway

Phil Barkman

Victor Petrovic

Best First Year Umpire: Emma Bellenger (Boundary)

Training for the Sydney group was split between two venues, North Sydney Oval on Tuesday nights and Blacktown International Sports Park on Thursday nights. This year we had a fantastic training attendance with 44% of the group attending training on a weekly basis.

The coaches as listed below provided a remarkable service to the umpiring group. Their hard work and dedication to football is certainly appreciated by everybody. Each week 37% of Field umpires are being observed and coached. Given the number of games and umpires this is a huge result given the number of coaches involved.

Umpires CoachAshley ThomasAssistant Field Umpires CoachAndrew RutherfordGoal Umpires CoachAndrew ScovellBoundary Umpires CoachStephen Archer

Match Day CoachesNick Angelos, Steve Chisholm, RichardCox, Andy Smyth, Steven Wallbank

Some Quick Statistics

41% of games played had field, boundary and goal umpires appointed. 75% of games played had at least one Field Umpire appointed. 4841 umpire appointments were made in 2015.

Umpire Numbers

| | 2011 | 2012 | 2013 | 2014 | 2015 |
|-----------|------|------|------|------|------|
| Field | 66 | 56 | 57 | 83 | 90 |
| Boundary | 26 | 24 | 19 | 30 | 34 |
| Goal | 17 | 28 | 31 | 35 | 30 |
| Juniors * | | | | 108 | 97 |



REPRESENTATIVE FOOTBALL

The 2015 Men's AFL Sydney Representative program was different from previous years with the Under 23s Representative program being removed. The AFL Sydney Senior Mens Representative went ahead once again playing AFL Canberra at Blacktown International Sports Park on the June Long Weekend. The AFL Sydney Women's side played a two match series against AFL Canberra similar to 2014. The first game was played at Gungahlin Oval on April 11 while the second match was played at Blacktown International Sports Park on the June Long Weekend.

At the start of the 2014 season the coaching and support staff positions for both the Senior and Under 23s teams were advertised to the AFL Sydney community. Following receipt of applications Roger Moten was reappointed as the Senior coach after a successfull program in 2014. Co-coaches were announced the women's team with Stuart Newman and Simon Berry taking control of the side after all coach interviews were conducted.

Roger Moten was ably assisted by Jon Hayres, Terry Mudge and Tony Overall. Matthew Graham acted as the Senior Team Manager with Liam Davis actook statistics during the game. The full coaching panel for both squads along with Matthew Graham and Scott Burkinshaw were involved in the selection process. Stuart Newman and Simon Berry was assisted by Abraham Caroca and Tracey Kick.

A representative of the selection panel attended many of the Premier Division games as well as numerous women's matches in the lead up to selection and players were advised of their selection by phone and also a follow up email. From the original squad there were a number of players who withdrew during the representative program for varying reasons.

The senior squad trained a total of five times with training at Henson Park with one session being held at Lakeside Oval at Moore Park. The women squad trained on Sundays with a squad of about 60 training in the the first few weeks before the squad was trimmed to around 35. During the program there were sessions run being conducted at Blacktown International Sportspark and Lakeside Oval. Each training session was attended by at least one of James Sutherland from Balmain Physiotherpaists staff to ensure that all injuries and ailments were well managed which was very much appreciated by the players. The

All players and officials were required to wear their team shirt, black dress pants and black shoes to their game. This requirement was completed without exception and presented a positive image once again for AFL Sydney.

The women's side departed for game 1 Saturday morning to compete the next day and stayed at the Tradies that Saturday night. The side returned back to Sydney by coach on the Sunday afternoon.

All players from both teams were also provided with a large selection of food and drink for lunch at the ground prior to their match.

Follwoing both matches at Blacktown, there was a small presentation where finger food was provided and best on ground medals were handed out.

A big thanks must go to the coaching and support staff, in particular coaches Roger Moten, Simon Berry and Stuart Newman as well James Sutherland and his team for assisting in making the representative program for 2015 a huge success.

Seniors Match Report

AFL Sydney have claimed the Carter- Jesaulenko Trophy for the third consecutive year after they defeated AFL Canberra by 12 points at Blacktown International Sports Park today.

It was a tough and tight opening quarter with both sides looking to gain the upper hand. As the sides went to the first break, it was AFL Sydneytaking a one point lead into the huddle.

As the second quarter started, it was Sydney who took control with last years best on ground medal winner Brayden Fowler starting to take over the game helping Sydney stretch out their lead to 28 points after a seven goal to two second quarter.

The third quarter was tight once again with both sides going goal for goal. Four goals to three third quarter by the boys from down south closed the margin to 16 points at the final change.

Canberra threw everything at Sydney closing the margin to five points halfway through the last quarter. However, Sydney steadied though and ended up running out 12 points victors,

Fowler finished with 6 goals for the match, vice captain Andre2w McConnell also finished with five goals and was voted best on ground with Blake Guthrie, James Brain and Trent Stubbs also impressive throughout the match. For Canberra, James Bennett, Ben Fulford and Jack Baker tried hard all day.

AFL Sydney 2.4, 9.6, 12.9, **15.14 (104) AFL Canberra** 2.3, 4.8, 8.11, **13.14 (92)**

GOALS,

AFL Sydney: B. Fowler 6, A. McConnell 5, T. Stubbs 3, M. Carey 1

AFL Canberra: C. York 3, B. Fruend 3, D. Biermann 2, J. Hiep 1, J. Hancock 1, S. Fisher 1, S. Wilkinson 1, D. Smith 1

BEST.

AFL Sydney: B. Fowler, B. Guthrie, J. Brain, A. McConnell, T. Stubbs, A. Browning

AFL Canberra: J. Bennett, B. Fulford, J. Baker, C. Robinson, J. Hancock, M. Boak

AFL Sydney Representative Team:

| NAME | CLUB | NAME | CLUB |
|------------------|-----------------|----------------|-------------------|
| Andrew Browning | East Coast | Jordan Weir | Manly Warringah |
| Jack Dimery | East Coast | Matthew Carey | Pennant Hills |
| Keiran Emery | East Coast | James Dunn | Pennant Hills |
| Andrew McConnell | East Coast | Bryce Addsion | St George |
| Karl Merson | East Coast | Blake Guthrie | St George |
| Trent Stubbs | East Coast | Nathan Kenny | St George |
| Sam Batten | Manly Warringah | Alexander Wynn | St George |
| Gareth Benbow | Manly Warringah | Tom Elkington | Sydney University |
| Damian Bonney | Manly Warringah | Tom Larby | UTS |
| James Brain | Manly Warringah | Taran Etto | Western Suburbs |
| Brayden Fowler | Manly Warringah | Jake Ross | Western Suburbs |
| Harrison Koch | Manly Warringah | | |



Back Row: Russel Penton (Trainer), Matthew Graham (Manager), Jon Hayres (Asst. Coach), Jordan Weir, Keiran Emery, Jack Dimery, Trent Stubbs, Harrison Koch, Tom Elkington, Andrew Browning, Brayden Fowler, Jake Ross, Tom Larby, Bryce Addison, Tony Overall (Asst. Coach), Terry Mudge (Asst. Coach),

Front Row: Karl Merson, Damian Bonney, Blake Guthrie, Alexander Wynn, James Dunn, Matt Carey (C), Roger Moten (Coach), Andrew McConnell (VC), Nathan Kenny, Taran Etto, Sam Batten, James Brain, Gareth Benbow

Women's Game 1 Match Report

Sunday morning saw the first representative match of the season played when the AFL Sydney women took on AFL Canberra at Gungahlin Enclosed Oval in the ACT.

AFL Sydney had a new look coaching panel with Simon Berry and Stu Newman taking the reigns along with assistants Yucel Celenk and Abraham Caroca. The coaches kept a similar game plan to the successful one of 2014 and with a number of new faces into the team from last year, the team was confident heading into the first game of the series which also had NSW/ACT spots up for grabs. Additionally, with the Western Bulldogs womens coach Craig Starcevich in attendance, it provided an opportunity for the womens draft hopefuls to show their wares.

The lead up to game one had been good with the team structures put in place over the past months training sessions with strong numbers. Stalwart Jennifer Lew was appropriately named as captain of the side with Kathryn Hull Vice captain.

Conditions were perfect for good fast footy on Sunday however it was a dour opening half as both sides sized up their opposition. Sydney started the better and had a number of forward raids however were unable to capitalise managing the sole behind. Canberra weathered the early attack and then went forward and found key forward Karina Demant who kicked truly to get the opening goal of the game. Canberra star Heather Anderson then imposed herself on the game with plenty of the football and contested marks, including one hanger to drive the ball forward. Demant goaled again on the run and Canberra went into the quarter time huddle with a 13 point lead.

The second quarter again saw Sydney have the better of the play but were again unable to capitalise and only managed the 2 behinds for the quarter. The sides defence held strong though led by Lara Hilmi and Kristy De Pellegrini as Canberra were unable to hit the scoreboard at all. Up the ground, Jen Lew was dominating the centre racking up plenty of positions but the side was unable get the key first goal on the board and trailed Canberra 2.2 to 0.3 at halftime.

The halftime break was just what the Sydney girls required as a number of positional changes and the reinforcement of the game plan from the coaches was made. It had an immediate impact as Kristy De Pellegrini who had moved from her regular defensive position to the forward lined goaled within the opening 2 minutes to finally get Sydney on the board. This sparked both sides into action as the game noticeably lifted in intensity with some great play and tough footy being played led by small stars Steph Walker and Maddie Collier who were ferocious with their tackling. Lael Kassem also injected herself into the game with some electrifying run and carry which really sparked the side into action. One of Kassem's runs then led to Kristy De Pellegrini

kicking her second goal of the match and all of a sudden the Sydney girls had hit the lead. A couple of late points from Canberra saw the home side take a 2 point lead into the final break.

After dominating the 3rd quarter, Sydney hit the ground running in the last quarter and Lael Kassem was rewarded with a running goal in the opening minute of the last to give Sydney back the lead, one they wouldn't surrender. With the shackles broken, the Sydney girls completely outran and outplayed their Canberra counterparts who started running out of legs and the floodgates opened. Brilliant youngest Tayla Stahl kicked a well deserved goal which was closely followed by goals to Nikki Perrett, Laura Holdsworth and Ashlee McClure and the game was secured. Captain Jen Lew then kicked a well deserved goal on the final siren to round a comprehensive victory for the Sydney-siders 8.5-53 to 2.6-18.

The Sydney side had the better of the play for the majority of the match and thoroughly deserved their victory. Captain Jennifer Lew was voted the players player from her side after a great performance which saw her win plenty of the football all game. Closely behind the skipper was Lael Kassem whose run and carry sparked the side in the third quarter while Tayla Stahl was next thanks to her hardness at the football.

AFL Sydney Women's 0.1, 0.3, 2.4, 8.5 (53) AFL Canberra Women's 2.2, 2.5, 2.6 (18)

GOALS.

AFL Sydney Women's: K. DePellegrini 2, L. Kassem, T. Stahl-Smith, N. Perrett, L.

Holdsworth, A. McClure, J. Lew

AFL Canberra Women's: K. Demant 2

BEST,

AFL Sydney Women's : J. Lew, L. Kassem, T. Stahl-Smith, K. DePellegrini, S. Walker, M. Collier

AFL Canberra Women's: H. Anderson, K. Demant, H. Gill, H. Dunn, E. Ross, H. Wallet

AFL Sydney Women's Game 1 Squad:

| NAME | CLUB | NAME | CLUB |
|----------------------|----------------|-------------------|-------------------|
| Amy Hessell | Gosford | Kathryn Hull | Southern Power |
| Megan Lawrence | Gosford | Ashlee McClure | Southern Power |
| Tess Mutton | Gosford | Nicola Barr | Sydney University |
| Salome Cerda-Vargas | Macquarie Uni | Lara Creber | Sydney University |
| Codie Briggs | Newtown | Jennifer Lew | Sydney University |
| Laura Holdsworth | Newtown | Stephanie Walker | Sydney University |
| Alison Parkin | Newtown | Jacinda Barclay | UNSW/ES |
| Tayla Stahl-Smith | Newtown | Maddy Collier | UNSW/ES |
| Georgia Verkuylen | Newtown | Sandra Janjetovic | UNSW/ES |
| Natalie Camilleri | Penrith | Mai Nguyen | UNSW/ES |
| Nikki Perrett | Penrith | Lara Hilmi | UTS Shamrocks |
| Kristy De Pellegrini | Southern Power | Lael Kassem | Western Wolves |

Game 2 Match Report

AFL Sydney Women's team and AFL Canberra Women's team went head to head in Game 2 of the Women's State of Origin series on Saturday afternoon at Blacktown International Sports Park

After losing the first match of theseries, the Canberra side was far too good for the Sydney siders, running out 38 point victors

Sydney controlled the match early taking a small lead into the first break. From after that though it was all Canberra, outscoring the Sydney side nine goals to one for the rest of the match.

As the series ended at one all, Canberra retained the trophy due to them currently holding it.

AFL Canberra Women's 1.0, 4.1, 8.2, 10.3 (63) AFL Sydney Women's 2.1, 2.2, 2.3, 3.7 (25)

GOALS,

AFL Canberra Women's: K. Demant 6, K. Reid 2, H. Wallett 1, R. Friend 1

AFL Sydney Women's: A. McClure 2, G. Behan 1

BEST,

AFL Canberra Women's: E. Ross, K. Demant, B. Beatson, C. Bunker, M. Godfrey, H. Wallett

AFL Sydney Women's: T. Mutton, N. Perrett, A. Kowski, M. Lawrence, L. Creber, G. Behan



Back Row (left to right); Simon Berry (Coach/Runner), Jess Purcel, Tess Mutton, Lara Creber, Sasha Banki, Alice Wood, Ashlee McClure, Rachael Elcoate, Melissa Ciralo, Lara Hilmi, Stuart Newman(Coach)

Middle Row (left to right); Meg Lawrence, Amy Kowski, Jenna Miller, Eloise O'Brien, Nikki Perrett, Nat Camilleri, Lyndel McMartin, Kiona Vance, Karina Berry

Front Row (left to right): Kim Chan, Nicola Vrachnas, Haneen Zreika, Gillian Behan

AFL Sydney Women's Game 2 Squad:

| NAME | CLUB | NAME | CLUB |
|-------------------|------------------|-----------------|----------------|
| Haneen Zreika | Auburn | Amy Kowski | Southern Power |
| Karina Berry | Gosford | Lyncel McMartin | Southern Power |
| Megan Lawrence | Gosford | Ashlee McClure | Southern Power |
| Tess Mutton | Gosford | Jenna Miller | Southern Power |
| Rachael Elcoate | Gosford | Lara Creber | Sydney Uni |
| Kiona Vance | Macquarie Uni | Alice Wood | Sydney Uni |
| Eloise O'Brien | Maitland (BDAFL) | Sasha Banki | UNSW/ES |
| Jessica Purcell | Moorebank | Nicola Vrachnas | UNSW/ES |
| Natalie Camilleri | Penrith | Gillian Behan | UTS Shamrocks |
| Nikki Perrett | Penrith | Lara Hilmi | UTS Shamrocks |
| Melissa Ciralo | Southern Power | Kim Chan | Wollongong |

Howarth Medal (Rep Player of the Year)

The winner of the 2015 Howarth Trophy was Andrew McConnell

In terms of the selection criteria for the AFL Sydney representative player of the year is concerned, that criteria was extended so as to recognise the individual who best typifies a representative player in terms of approach, preparation, leadership and on ground performance.

McConnell was selected for his first year in representative football in 2015 as East Coast came back into the AFL Sydney competition. McConnell was exceptional in the rep game against AFL Canberra and was awarded best on ground by the commentators.



PHELAN MEDAL NIGHT

In excess of 650 people attended AFL Sydney's Night of Nights at Doltone House, Pyrmont. Hosted by comedian, Cam Knight, the night recognised the achievements of individuals, volunteers and clubs who excelled during the 2015 season.

All past Phelan Medal winners were invited along with Life Members, members of the NSW AFL History Committee, Representatives of GWS Giants and sponsors. Special guests included AFL Commissioner Sam Mostyn, GWS Giants executives, and White Ribbon Ambasador Phil Davis.

Digital Sports provided the audience with a fantastic presentation which included video and photographic highlights from the 2015 season. A vote count was revealed after rounds 4, 8 & 12 with all votes read out for the final six rounds for the Premier Division Seniors games where Connor Pettersson was named the winner of the 2015 Phelan Medal with 24 votes. In the Women's Division One count, the final four rounds were counted down. In all other divisions, the top ten vote getters were acknowledged.

Barbara Dickin & Frank Kalayzich was awarded Life Membership on the night. There were also one inductee into the AFL Sydney Hall of Fame on the night with Albert Herbert-Ellis family in attendance to celebrate his achievements and contribution to AFL in Sydney.

Warren Back from Camden was presented with the Ken Ferguson Award as AFL Sydney Volunteer of the Year.

| Award | Recipient | Club |
|---|--------------------|----------------------|
| Phelan Medal – AFL Sydney Best & Fairest | Connor Pettersson | Manly Warringah |
| Snow Medal – Division One Best & Fairest | Hugh Priest | Balmain |
| AFL Sydney Women's Division One Best & Fairest | Amanda Farrugia | Macquarie University |
| Club Championship Award | | Pennant Hills |
| Ken Ferguson Award – Volunteer of the Year | Warren Back | Camden |
| AFL Sydney Rising Star | Eli Prescott | St George |
| AFL Sydney Women's Rising Star | Nicola Barr | Sydney University |
| Kealy Medal – U19 Division One Best & Fairest | Lukas De Vries | Pennant Hils |
| Sanders Medal – Division Two Best & Fairest | Ben Mayer | Penrith |
| Howarth Trophy – Rep Player of the Year | Andrew McConnell | East Coast |
| McFarlane Medal – Division Three Best & Fairest | Riordan Lee | Sydney University |
| Armstrong Medal – Division Four Best & Fairest | Peni Mahina | Campbelltown |
| Apted Medal – Division Five Best & Fairest | Jake Reid | UNSW/ES |
| Hart Medal – U19 Division Two Best & Fairest | Mitchell Sapiatzer | Holroyd Parramatta |
| | Reece Morris | Holroyd Parramatta |
| | Tom Kannan | Western Suburbs |
| | Martin Faulkner | Moorebank |
| AFL Sydney Women's Division Two Best & Fairest | Nikki Perrett | Penrith Ramettes |

| | Tess Mutton | Gosford |
|--|---|--------------|
| | 1 COS IVIGUOTI | 0031010 |
| AFL Sydney Hall of Fame | Albert Herbert-Ellis | |
| Stan Milton Trophy – PD Leading Goalkicker | Trent Stubbs – East Coas | t – 59 goals |
| Division One Leading Goalkicker | Luke Jarjoura – Balmain - | - 49 goals |
| Division Two Leading Goalkicker | Matt Lecek – Camden – 34 goals | |
| Division Three Leading Goalkicker | Jared Patira – East Coast – 66 goals | |
| Division Four Leading Goalkicker | Cameron Desmond – Campbelltown – 50 goals | |
| Division Five Leading Goalkicker | Nathan Peters – Holroyd Parramatta – 52 goals | |
| Under 19s Division One Leading Goalkicker | Matthew Preen – Pennant Hills – 44 goals | |
| Under 19s Division Two Leading Goalkicker | Marcus Pasfield – Holroyd Parramatta – 33 goals | |
| Women's Division One Leading Goalkicker | Verna Leigh –Newtown – 33 goals | |
| Women's Division Two Leading Goalkicker | Jessie Burnham – Penrith – 31 goals | |

2015 PHELAN MEDALLIST

Manly-Warringah captain Connor Pettersson has claimed AFL Sydney's most prestigious honour by claiming the 2015 Phelan Medal. Pettersson accepted the medal in front of more than 600 people at a gala event at Darling Harbour's Doltone House last night.

Pettersson had a stand out year for the Giants and has gone one better than 2014 when he finished runner up behind Pennant Hill's Alex Goodall.

Pettersson took over the captaincy this season for the Giants and thrived on the added responsibility by finishing on an impressive 24 votes, nine ahead of pre count favourite in East Coast Eagles Trent Stubbs with the Eagles Andrew Browning a further two votes behind. Pettersson becomes the second Manly Warringah player to claim the Phelan Medal in only the clubs third season in the top division following good mate Tyrone Armitage's victory in 2013 (Manly's inaugural season in Premier Division).

Following the disappointment of a runners up finish in the award last year, Pettersson started the 2015 season in scintillating fashion polling an astonishing 16 votes in the opening six rounds including being best on ground in five of those games. He led by 8 votes after six rounds and from then on was always in a strong position to claim the award. Further votes in Rounds 8 and 11 pushed his total to 20 votes before a rib injury kept him from playing from Rounds 13 to 16. On his return, Pettersson continued on where he has left off to poll in the final two games to finish on 24 votes and claim a deserved victory.

Trent Stubbs, the 2015 Stan Milton Trophy holder for the Premier Division competition's leading goal kicker, finished on 15 votes while his team mate and ruckmen Browning, who missed three games at the end of the season, finished on 13 votes. Rounding out the top 5 were former Phelan Medallist Matt Carey from Pennant Hills in fourth position on 13 votes while Western Suburbs midfielder Taran Etto rounding out the top five after an outstanding year with 11 votes.







Photos: Connor Petterson was all smiles after winning the Phelan Medal (left), playing for Manly Warringah (middle), and on (right) receiving Phelan Medal from 2014 Phelan Medallist Alex Goodall

AFL SYDNEY RISING STAR

St George running defender, Eli Prescott has been awarded the 2015 AFL Sydney Rising Star.

The 17 year old Prescott had a fantastic year which included representing the Sydney Swans reserve grade team on 6 occasions kicking three goals and also playing one game for the NSW/ACT side in the TAC Cup

Prescott polled 18 votes, three clear of Ryan Speed from Western Suburbs. Pennant Hills onballer Connor Owen Auburn rounded out the top three on 12 votes.

Full voting:

| Name | Club | Votes |
|------------------------|-------------------|-------|
| Eli Prescott | St George | 18 |
| Ryan Speed | Western Suburbs | 15 |
| Connor Owen-Auburn | Pennant Hills | 12 |
| Campbell Luscombe | Pennant Hills | 10 |
| Jack Hill | St George | 10 |
| Tom Harvey | North Shore | 9 |
| Ben Hawtin | Sydney University | 8 |
| Nathan Cooper | Pennant Hills | 8 |
| Alex McKenzie | UNSW/ES | 8 |
| Kirk Lower | UNSW/ES | 7 |
| Brayden Kilpatrick | St George | 7 |
| Jake Brown | St George | 5 |
| Dylan Sanderson | St George | 4 |
| Allister Clarke | Sydney University | 3 |
| Bradley Keough | Pennant Hills | 3 |
| Ben van den Nieuwenhof | Western Suburbs | 3 |
| Other Nominees | | |
| Jack Mapleson | North Shore | |
| | | |



Photo: Eli Prescott (Right) accepting his award from GWS Giants Academy Coach Jason Saddington

AFL SYDNEY WOMEN'S RISING STAR

Sydney University star midfielder Nicola Barr has been awarded the 2015 Sydney AFL Women's Rising Star.

The 19 year old is in her second year of senior football previously playing in the youth girls competition for Queenswood. It has been a great year for Nicola who also represented NSW/ACT in the state game against Queensland in July.

Barr polled 34 votes, finishing 5 votes ahead of runner up, UNSW/ES Jen Chan with Kiona Vance of Macquarie University finishing third with 25 votes.

.

Full voting:

| Name | Club | Votes |
|--------------------|----------------------|-------|
| Nicola Barr | Sydney University | 34 |
| Jen Chan | UNSW/ES | 29 |
| Kiona Vance | Macquarie University | 25 |
| Haneen Zreika | Auburn | 19 |
| Gabrielle Ferreira | Macquarie University | 18 |
| Emma Nolan | Penrith | 17 |
| Sharni Collins | Gosford | 13 |
| Quincy Dorans | Blacktown | 12 |
| Sam Murray | UNSW/ES | 11 |
| Rheanna Lotter | Southern Power | 10 |
| Isabella Rudolph | Manly Warringah | 9 |
| Telecia Brown | Macquarie University | 9 |
| Terri-Ann Martin | Newtown | 4 |
| Vivien Talbot | Macquarie University | 3 |
| | | |
| Other Nominees | | |
| Narmeen Mohammed | Auburn | |
| Tayla Stahl-Smith | Newtown | |



Photo: Nicola Barr (Right) with her rising star award

AFL SYDNEY VOLUNTEER OF THE YEAR

Warren Back from Camden is the winner of the Ken Ferguson Award as the 2015 AFL Sydney Volunteer of the Year.

Warren is currently the treasurer of the Camden Cats Football Club. Warren has been around the Camden club for over 15 years. Warren has done nearly every job there is to do at a footy club from playing, to being club umpire to being ground manager. Warren thanked his family and the club for all the support they have given him over the years.

The Camden club is extremely appreciative of Warren' commitment, enthusiasm and drive.



Photo: Warren Back (Left) with his Volunteer of the Year award

AFL MERIT AWARD

Geoff Pridgeon has been involved in AFL within New South Wales for the past 21 years, during which time he has been actively involved in organising junior football and Auskick for the Forest Lions Junior Club, and most recently holding the position of Football Operations Director at the Manly Warringah Giants FC for the past 13 years.

Geoff started at Manly in 2002 when they were known as the Wolves and this is when he took on the football operations portfolio for the club. This kind of role in any football club requires significant investment of time and energy and for a club like Manly who currently have 5 teams

across the AFL Sydney League, the amount of work Geoff takes on is enormous. He is responsible for game day and training logistics, which includes providing all the needed facilities/equipment/apparel for all teams each weekend and for training nights.

Geoff has been integral in supporting the success of the Manly Giants over the last 13 years, including the Giants rise to Premier Division premierships in 2013 and 2014, which followed on from back to back premierships in Division 1 in 2011 and 2012.

Geoff was also instrumental in initiating and establishing the Manly Giants Women's team, which is in its inaugural season this year.

The dedication that Geoff Pridgeon has shown to the Manly
Warringah Giants and to football in New South Wales is a clear indication of why he is a worthy recipient of this award.

Photo: Geoff Pridgeon accepting his AFL Merit Award

HALL OF FAME

In 2003, AFL Sydney established a Players' Hall of Fame. Nominees are judged by the selection committee to have made an outstanding contribution to the AFL Sydney competition.

The Hall of Fame is principally for players with the following criterion used in the selection of inductees:

- Level of service and overall contribution to the game
- The number of playing years is a consideration but not the sole determining factor in assessing a person's eligibility
- A player may only be eligible to be inducted as a Hall of Fame member once they have been retired from playing for a minimum period of three years
- Only those who have played in a senior competition in Sydney are eligible.

In 2015, one new member was inducted in to the AFL Sydney Players' Hall of Fame:

Albert Herbert Ellis

He began playing with Newtown FC in 1912 in a career spanning 14 years. A versatile player, Ellis spent his time on the field playing predominantly centre half forward and centre half back, going on to play over 200 games for Newtown.

Ellis' football career was put on hold in 1915 when he was enlisted to fight in WW1, during which time he was wounded in the leg and wrist via gunshot but recovered and went on to be commissioned as an officer in 1918, before returning home in 1919.

Ellis resumed playing football in 1920. Over his career he represented New South Wales on 23 occasions spanning over 12 years. This included games against Queensland, South Australia, Western Australia, Tasmania, and the VFL, along with games against the Melbourne, Carlton and Port Adelaide FCs. He was also captain of New South Wales on four occasions (two of which were during the 1924 Australian National Football Council Carnival) and vice captain on two occasions. Of the 23 representative games Ellis played, he featured in the best players on 15 occasions.

At club level, Ellis played in 5 consecutive grand finals for Newtown in 1920 to 1925, but unfortunately was never part of the winning side.



Photo: Award accepted by Albert's great nephew David Temperley.

AFL SYDNEY LIFE MEMBERSHIP

Life Membership is the highest honour that can be bestowed on an individual and is recognition of that person's contribution to football in Sydney.

In 2015, two individuals were awarded AFL Sydney Life Membership:

Frank Kalayzich

Frank began umpiring in 1978 in the North Shore Junior Football competition and has umpired every year since, bar 2001.

In 1983 he umpired his first senior match, presiding over his first top-level Sydney fixture three years later.

In a career flush with highlights, Kalayzich has umpired 10 first grade Grand Finals, including last year's Premier Division decider at 52 years of age.

Despite his stocky frame, Frankie K is an elite runner, beginning his career in the days where only two field umpires where permitted, where he estimates he'd clock "close to 25 kilometres" over four quarters.

Yesterday he umpired his 511th AFL Sydney First Grade match, a number which will unlikely ever be beaten.

An almost permanent fixture in Sydney umpiring circles, Kalayzich also officiated in 50 VFL reserves games, a couple of years in rural Queensland and five years of junior umpiring.

Frank retires at the conclusion of this season and his hoping for a 512th and last appointment in this Sundays Grand Final.



Barbara Dickins

Well known by the AFL Sydney community and loved by all, Barbara Dickin began her time in AFL Sydney with Western Suburbs over 30 years ago when her son began playing Australian Rules Football.

The worthy 2015 AFL Sydney Volunteer of the Year, Barbara has volunteered her time for many years as a timekeeper for AFL Sydney finals as well as representative matches every year.

Her son long since retired, Barbara has remained a constant at the Western Suburbs Football Club since and each season and each week, she gives her time freely and selflessly to time keep for the club at <u>ALL</u> home and away matches.

Due to back issues, Barbara has been unable to assist in the 2015 AFL Sydney finals for the first time in many years and her smiling faced is missed by all.

Barb has attended too many Phelan Medal nights to count and was going to miss this years but needed to be conned into coming so she could be awarded this honour.



CLUB CHAMPIONSHIP AWARD

The Club Championship Award is awarded to the leading AFL Sydney Club based on the on-field performance of their top three grades.

The points system was changed this year due to

Seniors: Win ration multiplied by three

Reserves: Win ration multiplied by two

Under 19s/Thirds: Win ratio multiplied by one

If a club only had two teams their total points have a 10% weighting added to them.


The winning club was presented with a perpetual trophy at the Phelan Medal Presentation Dinner as well as a payment of \$1,000. The Runner Up received \$500 and the third placed club \$250.

| | Seniors | Reserves | U19s/Thirds | Weighting | Total |
|----------------------|---------|----------|-------------|-----------|--------|
| Pennant Hills | 234 | 133 | 89 | | 456 |
| Camden | 264 | 122 | 27 | | 413 |
| Manly Warringah | 244 | 126 | 33 | | 403 |
| East Coast Eagles | 281 | 88 | 14 | | 383 |
| Macquarie University | 183 | 152 | 33 | | 368 |
| UTS | 113 | 156 | 88 | | 357 |
| Blacktown | 213 | 72 | 69 | | 354 |
| St George | 188 | 88 | 56 | | 332 |
| Holroyd Parramatta | 83 | 150 | 88 | | 321 |
| Penrith | 114 | 130 | 69 | | 313 |
| Balmain | 233 | 70 | 7 | | 310 |
| Sydney University | 141 | 111 | 33 | | 285 |
| Moorebank | 159 | 24 | 56 | | 239 |
| Southern Power | 133 | 66 | 31 | | 230 |
| Western Suburbs | 75 | 62 | 81 | | 218 |
| Nor-West | 117 | 86 | | 10.15 | 213.15 |
| North Shpre | 56 | 70 | 72 | | 198 |
| Campbelltown | 185 | | 0 | 9.16 | 192.15 |
| Gosford | 57 | | 75 | 6.6 | 138.6 |
| Randwick City | 57 | 30 | 20 | | 107 |
| UNSW/ES | 19 | 0 | 75 | | 94 |



Gleen Gunstone (Right) from Pennant Hills) with the Club Championship Trophy





FINALS

Premier Division Finals

Once again 2015 saw the Premier Division Finals consist of the top five finishers following the home and away season.

Henson Park was the venue for the Qualifying Final, Elimination Final, Preliminary Finals and Grand Finals due to its unavailability of Blacktown ISP for grand final dau with the ground only playing host to the 2nd Semi Finals and the 1st Semi Finals.

The venues were in excellent condition for the finals and players, officials and spectators all appreciated the excellent facilities available at the venues.

Catering for the AFL Sydney finals is allocated on a rotating basis and in 2015 it was Sydney University turn to undertake the task. They paid a catering levy to the League of \$3,000. I am certain that the club would have benefited greatly from this arrangement which would be a just reward for the effort they put in.

UTS were appointed the gatekeeping duties and they completed this task with great diligence. The club received 12.5% of the gate keeping proceeds.

The admission charge for all finals was unchanged at \$10 for adults whilst entry for children Under 16 remained free with each participating team (including umpires) receiving 35 player/official entry passes. Football Records were given away for free. Parking was free at all venues.

The finals were well supported with good crowds at all finals. The Grand Final Day was attended by in approximately 1,500 people. The atmosphere in the crowd was fantastic throughout the day with five clubs represented.

The weather for all finals was excellent with sun a constant feature.

BISP and Henson Park was in excellent condition for the Grand Finals and players, officials and spectators all appreciated the excellent facilities available at the venue. The ground staff at Blacktown Venue Management provided great support during the finals and we thank them for that.

For the Grand Final the AFL (NSW/ACT) logo, along with the logo of the two competing teams was painted onto the playing surface. This was well received and added to the presentation of the day.

The Premiers in each grade were presented with individual player medallions and the Premiership Cup on a stage on the ground in front of the grandstand. The presentations were completed with the assistance of a person nominated by the Premiership winning club. A presentation was also made to the player adjudged by the Digital Sports Commentators as "Best on Ground". In the Premier Division, Anthony Robertson received the Rod Podbury Medal off AFL NSW/ACT CEO, Sam Graham.

Annual Finals Gate Takings Comparison (2005-2015)

| YEAR | Qualifying Finals | Semi Finals | Prelim Final | Grand Final | TOTALS |
|------|----------------------|----------------|-----------------|----------------|-----------|
| 2005 | n/a | 3609.00 | 1430.10 | 7055.00 | 12094.10 |
| 2006 | n/a | 4125.00 | 2566.55 | 7085.00 | 13796.55 |
| 2007 | n/a | 4974.05 | 4731.75 | 8025.85 | 17731.65 |
| 2008 | 3963.00 | 1758.00 | 2978.00 | 6186.00 | 14885.00 |
| 2009 | 4349.00 | 4825.30 | 3045.00 | 7392.80 | 19612.10 |
| 2010 | 7410.30 | 6288.60 | 6320.10 | 12965.00 | 32984.00 |
| 2011 | 7660.00 | 6813.75 | 6055.90 | 15556.65 | 36086.30 |
| 2012 | 10320.00 | 7925.00 | 4327.95 | 12451.45 | 35024.40 |
| 2013 | 8918.90 | 7577.80 | 5540.00 | 12981.10 | 35017.80 |
| 2014 | 7450.80 | 8924.00 | 6,641.00 | 15,644.85 | 38,660.65 |
| 2015 | 8700.00 | 8981.50 | 6245.00 | 13272.10 | 38,198.60 |

Lower Division Finals and Women's Finals

The Lower Division Finals and Women's Division Two Finals consisted of the top five sides at the end of the Home and Away season. The Under 19s & Women's Division Finals it was the top four sides.

Four venues were used for the Lower Divisions in 2015; Blacktown ISP No. 2 for the Elimination Finals for Women's Division Two. Henson Park for Second Semi, First Semi for Division's Two, Three and Four and Preliminary Final for Division Five and Women's Division Two. Blacktown ISP No. 1 for Qualifying, Elimination, Preliminary & Grand Finals for Division's Two, Three and Four and Second Semi, First Sem & Grand Finalsi for Division Five. Mahoney Park for the 1st and 2nd Semi Finals.

Two venues were used for the Women's Division One Finals in 2015; Blacktown ISP for the Division One Preliminary Final and Grand Final, Henson Park for the Semi Finals.

The weather conditions were fine although some wind for the players and spectators to contend with.

The catering was undertaken by Macquarie University who was charged a levy of \$3,000. The Club did an excellent job in ensuring that those who attended the Lower Division finals were well fed and did not go thirsty.

Holroyd Parramatta was appointed the gatekeeping duties and they completed this task with great diligence. The club received 12.5% of the gate keeping proceeds.

The admission charge for the Lower Division Finals remained at \$10 for adults with children Under 16s, for all finals free. Each participating team (including umpires) received 35 player/official entry passes per team. Football Records were given away for free. Parking was free at all venues.

The finals were well supported with good crowds at all finals. The Grand Final Day was well attended with in excess 1,500 people in attendance. The atmosphere in the grandstand during the day was fantastic as supporters provided excellent encouragement for their teams, in particular the large number of supporters for the Division Two Grand Final, in particular the Sydney University supporters, provided a great atmosphere.

The Premiers in each grade were presented with individual player medallions and the Premiership Cup on the ground in front of the grandstand. The presentations were completed with the assistance of the President of the Premiership winning team. A presentation was also made to the player adjudged by the 'Digital Sports' commentators as "Best on Ground".

Annual Finals Gate Takings Comparison-Lower Division Finals (2009-2015)

| YEAR | Qualifying Finals | Semi Finals | Prelim Final | Grand Final | TOTALS |
|------|----------------------|----------------|-----------------|----------------|-----------|
| 2009 | n/a | 3175.00 | 1467.00 | 3617.00 | 8259.00 |
| 2010 | n/a | 3701.80 | 1342.00 | 10205.65 | 15249.45 |
| 2011 | 4417.95 | 3868.00 | 3040.55 | 9363.00 | 20689.50 |
| 2012 | 5837.40 | 4996.95 | 2622.00 | 10989.05 | 24445.40 |
| 2013 | 3946.20 | 5210.00 | 6910.65 | 9590.00 | 25656.85 |
| 2014 | 5121.00 | 5805.70 | 8923.90 | 10,396.00 | 30,246.60 |
| 2015 | 8502.40 | 7927.80 | 9744.00 | 14318.20 | 40,492.40 |

FINALS MATCH RESULTS

PREMIER DIVISION FINALS

Qualifying Final - Blacktown International Sports Park Saturday September 5

1.5, 3.7, 6.9, 7.11 (53) 1.2, 2.3, 3.7, 4.11 (35) Pennant Hills Demons Manly Warringah Giants

GOALS.

Pennant Hills Demons: J. Dunn 2, T. Moraitis 1, L. Bilbe 1, S. Wray 1, M. Talbot 1, C. Smith 1

Manly Warringah Giants: D. Sanderson 1, J. Brain 1, M. Carter 1, D. Dickerson 1

Pennant Hills Demons: M. Carey, D. Preen, D. Dell'Aquila, A. Crisfield, K. Wright, T. Angel Manly Warringah Giants : C. Pettersson, H. Koch, J. Brain, J. Weir, A. Robertson, M. Carter **UMPIRES:** F. Kalayzich, C. Fletcher, D. Garroway

Elimination Final - Blacktown International Sports Park Sunday September 6

4.2, 5.5, 8.7, 9.9 (63) 2.3, 5.5, 6.8, 8.11 (59) St George Dragons Sydney University GOALS,

St George Dragons: N. Ryan 4, D. Donohue 2, J. West 1, D. Sanderson 1, B. Jones 1

Sydney University: Z. Fyffe 3, C. Browne 1, D. Frawley 1, T. Elkington 1, R. Avis-Foster 1, M. Krochmal 1

St George Dragons: N. Shaw, N. Ryan, J. West, J. Hill, B. Guthrie, T. Preece Sydney University: G. Smith, A. Clarke, S. Clark, A. Hawtin, E. Sertbas, M. Krochmal

UMPIRES: A. Kittel, M. Baigent, L. Head

Second Semi Final – Henson Park Saturday September 12

East Coast Eagles 3.2, 3.4, 8.8, 9.9 (63) Pennant Hills Demons 0.3, 3.6, 5.6, 7.9 (51)

GOALS.

East Coast Eagles: J. Vlatko 4, T. Stubbs 2, S. Reed 2, D. Spiteri 1

Pennant Hills Demons: J. Dunn 3, N. Cooper 1, T. Edmonds 1, N. Hey 1, L. Bilbe 1

East Coast Eagles: J. Vlatko, A. Savage, A. Browning, D. Charleston, B. Anderson, S. Turner Pennant Hills Demons: M. Johnston, R. Ediriwickrama, D. Preen, A. Crisfield, D. Dell'Aquila, D. Witt

UMPIRES: F. Kalayzich, L. McDonald, M. Baigent

First Semi Final – Henson Park Sunday September 13

3.3, 6.5, 13.7, 17.9 (111) 1.1, 5.7, 6.10, 9.12 (66) St George Dragons Manly Warringah Giants

GOALS, St George Dragons: D. Donohue 5, N. Ryan 2, T. Preece 2, B. Kilpatrick 1, E. Prescott 1, N. Shaw 1, J. Okunbor 1, B. Jones 1,

N. Kenny 1, D. Gilbert 1, D. Sanderson 1

Manly Warringah Giants: A. Robertson 2, J. Pola-Smith 1, L. Brain 1, D. Dickerson 1, M. Bell 1, D. Sanderson 1, J. Monk 1, H. Koch 1

BEST.

St George Dragons : N. Kenny, T. Coenen, D. Donohue, J. West, T. Martin, N. Shaw Manly Warringah Giants : J. Weir, J. Brain, C. Johnston, M. Carter, L. Brain, H. Koch **UMPIRES**: L. Head, D. Garroway, A. Kittel

Preliminary Final - Henson Park Sunday September 20

2.3, 6.7, 9.11, 12.17 (89) 3.2, 6.2, 9.5, 13.8 (86) Pennant Hills Demons St George Dragons

GOALS,

Pennant Hills Demons:

L. Bilbe 4, D. Dell'Aquila 2, N. Hey 2, C. Owen-Auburn 1, J. Dunn 1, T. Angel 1, M. Talbot 1
St George Dragons: N. Ryan 3, T. Preece 3, P. Sain 2, J. Brown 1, N. Shaw 1, B. Hodgson 1, D. Lycakis 1, D. Gilbert 1

Pennant Hills Demons :L. Bilbe, S. Widmer, D. Dell'Aquila, T. Angel, C. Smith, R. Ediriwickrama

St George Dragons : B. Jones, T. Preece, T. Coenen, D. Tomlins, T. Martin, J. West

UMPIRES: D. Garroway, M. Baigent, F. Kalayzich

Grand Final - Henson Park Sunday September 27

3.2, 6.3, 6.3, 14.5 (89) 3.4, 5.6, 6.12, 7.12 (54) Pennant Hills Demons East Coast Eagles

GOALS.

Pennant Hills Demons: D. Dell'Aquila 3, T. Moraitis 2, J. Dunn 2, T. Edmonds 2, M. Carey 2, R. Ediriwickrama 1, N. Hey 1, L. Bilbe 1

East Coast Eagles: J. Vlatko 3, J. Dimery 1, A. McConnell 1, T. Stubbs 1, S. Reed 1

Pennant Hills Demons : D. Dell'Aquila, R. Ediriwickrama, T. Moraitis, T. Edmonds, C. Smith, T. Angel

East Coast Eagles: B. Anderson, S. Turner, A. McConnell, A. Browning, A. Savage, J. Vlatko **UMPIRES**: F. Kalayzich, M. Baigent, D. Garroway



DIVISION ONE FINALS

Qualifying Final - Blacktown International Sports Park Saturday September 5

Pennant Hills Demons 4.1, 4.3, 6.3, 9.5 (59) 0.3, 1.8, 6.9, 6.11 (47)

GOALS,

Pennant Hills Demons: S. Zikman 3, L. Urwin 2, T. Widmer 1, P. Barnes 1, B. Jack 1, A. Brawn 1 UTS Bats: N. Morling 1, E. Williams 1, R. Stainforth 1, H. Callahan 1, J. Prince 1, J. Reynolds 1

Pennant Hills Demons: B. Tos, T. Scoular, A. Nixon, L. Vile, T. Widmer, B. Jack UTS Bats: H. Winter, O. Tate, T. Reid, T. O'Donovan, M. Izhik, J. Reynolds UMPIRES: J. Day, J. Baber, M. Geddes

Elimination Final - Blacktown International Sports Park Sunday September 6

4.1, 6.4, 9.4, 11.5 (71) 3.1, 4.2, 5.6, 8.8 (56) Sydney University Macquarie University

GOALS.

Sydney University: N. Dale 3, C. Kendrick 3, N. Lloyd 1, T. King 1, J. Walsh 1, M. Carey 1, L. Freemantle 1 Macquarie University: J. Brackin 2, C. Hayes 2, T. Cordner 2, P. Le Breton 1, R. Harris 1

Sydney University : M. Higgins, S. Power, T. Kirkham, N. Dale, C. Kendrick, H. Bown Macquarie University: J. Brackin, T. Cordner, S. Simpson, L. Mead, A. Rodgers, J. Moylan

UMPIRES: M. Garroway, J. Cristani, Lachlan McDonald

 Second Semi Final – Henson Park Saturday September 12

 Pennant Hills Demons
 5.2, 7.7, 9.7, 15.7 (97)

 Balmain Tigers
 3.2, 4.4, 6.8, 8.8 (56)

Pennant Hills Demons: S. Zikman 4, P. Barnes 4, T. Widmer 1, R. Watts 1, S. Hodges 1, B. Jack 1, J. Clarke 1, L. Urwin 1, L. Vile 1

Balmain Tigers: T. Luff 4, A. Duell-Ferguson 2, W. Blackburne 1, B. Lambert 1

BEST

Pennant Hills Demons :T. Scoular, J. Gunstone, B. Tos, T. Widmer, P. Barnes, S. Zikman Balmain Tigers : K. Jones, L. Elasi, H. Jenkins, J. Fretwell, C. Brown, T. Luff **UMPIRES:** C. Fletcher, J. Cristani, J. Day

First Semi Final - Henson Park Sunday September 13

Sydney University 2.0, 3.1, 5.7, 6.12 (48) **UTS Bats** 2.4, 5.9, 5.10, 5.13 (43)

GOALS.

Sydney University: N. Dale 2, S. Clark 1, M. Carey 1, G. Burch 1, C. Browne 1

UTS Bats : E. Williams 2, N. Morling 1, J. Prince 1, T. Piner 1

Sydney University: C. Kendrick, B. Fitzpatrick, M. Higgins, R. Kennedy, S. Ryan, N. Dale

UTS Bats: H. Callahan, D. Brown, H. Whiting, E. Williams, P. Kilroy, D. Crouch

UMPIRES: M. Garroway, J. Baber, M. Geddes

Preliminary Final - Henson Park Sunday September 20

3.0, 6.2, 8.4, 9.10 (64) 1.2, 3.4, 4.4, 8.5 (53) Sydney University Balmain Tigers

GOALS.

Sydney University: N. Dale 3, C. Kendrick 2, S. Clark 2, A. MacPherson 1, C. Browne 1

Balmain Tigers: W. Blackburne 3, R. Chowanetz 1, J. Donato 1, D. Woodend 1, B. Lambert 1, A. Cottrell 1

Sydney University: M. Higgins, W. Gowers, R. Kennedy, S. Ryan, D. Vincent, D. Miller Balmain Tigers: C. Brown, K. Jones, A. Barr, W. Blackburne, B. Lambert, E. Woodend **UMPIRES**: C. Fletcher, M. Geddes, L. Head

Grand Final - Henson Park Sunday September 27

Sydney University 1.2, 4.3, 8.3, 8.5 (53) Pennant Hills Demons 1.3, 3.4, 5.6, 7.10 (52)

GOALS.

Sydney University: C. Kendrick 2, A. MacPherson 1, A. Holmes 1, M. Carey 1, G. Burch 1, C. Browne 1, N. Dale 1 Pennant Hills Demons: S. Zikman 3, T. Abbott 1, R. Watts 1, J. Clarke 1, A. Brawn 1

Sydney University: S. Ryan, M. Higgins, W. Pearse, D. Vincent, A. Hawkins, C. Kendrick Pennant Hills Demons: A. Smith, T. Scoular, T. Widmer, T. Abbott, S. Zikman, L. Vile

UMPIRES: L. McDonald, L. Head, J. Cristani



UNDER 19 DIVISION ONE FINALS

First Semi Final - Blacktown International Sports Park Sunday September 6

North Shore Bombers 4.3, 11.7, 12.12, 14.14 (98) 3.2, 3.6, 4.8, 6.10 (46) St George Dragons

GOALS,

North Shore Bombers: H. Carr 4, A. Quail 3, A. Treacy 3, B. Caddey 1, N. Hurrell 1, C. Sennitt 1, A. Roy 1

St George Dragons: R. Waters 2, D. Cooper 1, K. Anu 1, J. Maldigri 1, D. Michalak 1

North Shore Bombers: B. Parks, N. Garrick, S. Fraser-Krause, E. Harvey, C. Sennitt, H. Carr St George Dragons: D. Michalak, J. Maldigri, T. Mitchell, T. Gorman-Brown, S. Barnes, R. Waters

L. Donnelly, J. Miller, A. Kapruziak

Second Semi Final - Henson Park Sunday September 12

2.1, 3.2, 6.5, 9.6 (60) 1.1, 4.2, 5.4, 8.5 (53) UNSW/ES Bulldogs Pennant Hills Demons

GOALS.

UNSW/ES Bulldogs: N. Reinhard 2, J. Buckley 2, B. Davis 2, J. Deep 1, J. Wachman 1, J. Irvine 1
Pennant Hills Demons: M. Preen 3, E. Claxton 1, C. Furlong 1, C. Luscombe 1, L. de Vries 1, J. Carroll 1

UNSW/ES Bulldogs: N. Reinhard, J. Cann, J. Bartholomaeus, S. Lewinson, M. Lemme, T. Chichester

Pennant Hills Demons : C. Lee, J. Carroll, S. Brain, J. Preedy, L. de Vries, C. Furlong

UMPIRES: C. Brachenrig, F. Bailey, B. Mitchell

Preliminary Final – Blacktown International Sports Park Sunday September 20North Shore Bombers4.3, 5.3, 5.7, 8.12 (60)Pennant Hills Demons3.0, 7.1, 7.5, 7.5 (47)

North Shore Bombers : C. Silvester 2, B. Parks 2, J. Mapleson 1, A. Roy 1, M. Wilson 1, N. Campbell 1 Pennant Hills Demons: B. Clark 1, M. Vidler 1, I. Pearson 1, M. Preen 1, C. Lee 1, L. de Vries 1, B. Thompson 1 BEST

North Shore Bombers :D. Baron-Hay, J. Mapleson, J. Cubis, S. Fraser-Krause, N. Hurrell, M. Wright Pennant Hills Demons :J. Carroll, H. Rivers, C. Lee, L. de Vries, C. Luscombe, J. Preedy

UMPIRES: C. Brackenrig, F. Bailey, B. Mitchell

Grand Final – Blacktown International Sports Park Sunday September 27
North Shore Bombers 1.3, 4.6, 5.9, 7.15 (57)
UNSW/ES Bulldogs 2.2, 4.2, 6.4, 7.4 (46)

GOALS.

North Shore Bombers : J. Mapleson 1, D. Baron-Hay 1, M. Wright 1, B. Parks 1, A. Roy 1, H. Carr 1, M. Wilson 1 UNSW/ES Bulldogs : N. Reinhard 3, J. Cann 1, J. Buckley 1, B. Davis 1, T. Chichester 1

North Shore Bombers: M. Wright, D. Baron-Hay, S. Fraser-Krause, R. Hebron, J. Cubis, M. Buskariol UNSW/ES Bulldogs: N. Reinhard, J. Deep, C. Johnston, M. Lemme, J. Cann, B. Davis **UMPIRES:** F. Bailey, B. Mittchell, C. Brackenrig



DIVISION TWO FINALS

Qualifying Final - Blacktown International Sports Park Saturday August 29

3.1, 7.2, 9.4, 10.8 (68) 1.2, 1.3, 2.5, 5.7 (37) Blacktown Magic Manly Warringah Giants

GOALS.

Blacktown Magic: E. Barclay 5, A. Moeller 2, J. Moeller 1, D. Lim 1, B. Whale 1

Manly Warringah Giants: M. Bell 2, R. Hart 2, M. Rawle 1

Blacktown Magic: D. Bertram, M. Newson, T. Baracz, B. Whale, L. Corr, K. Weir

Manly Warringah Giants : A. Armstrong, A. Hurley, M. Atkinson, M. Bell, M. Douglas, C. D'Souza

UMPIRES: J. Button, C. Scammell, D. Elvey

Elimination Final - Blacktown International Sports Park Sunday August 30

3.4, 4.7, 6.15, 11.21 (87) 1.1, 4.6, 6.8, 6.11 (47) Penrith Rams Moorebank Magpies

GOALS,

Penrith Rams: B. McGovern 3, A. Ehrl 2, D. Mcdonald 2, J. Field 1, J. Dwyer 1, M. Denton 1, J. Bragg 1 Moorebank Magpies: B. Cavanagh 1, R. Forrester 1, A. Sheldon 1, S. Wicken 1, M. Burton 1, T. Currant 1

Penrith Rams: B. McGovern, P. Aumann, J. Edwards, J. Dwyer, T. McNamara, J. Denton Moorebank Magpies: D. Saunders, R. Horton, S. Wicken, M. Burton, D. Balderston, T. Gibson UMPIRES: J. Pulo, K. Paradis, S. Baker

Second Semi-Final - Henson Park Saturday September 6

Blacktown Magic 2.8, 2.9, 4.11, 6.13 (49) Camden Cats 1.2, 2.3, 3.9, 5.9 (39) GOALS

Blacktown Magic: E. Barclay 3, M. Newson 1, J. Moeller 1, B. Hynes 1 Camden Cats: M. Withers 2, J. Ayling 1, M. Lecek 1, R. Newham 1

Blacktown Magic: T. Baracz, K. Weir, A. Polkinghorne, B. Hynes, A. Moeller, D. Bertram Camden Cats: M. Withers, M. Hogan, M. Halteh, J. Ayling, B. Sommerville, B. Wharton

 $\textbf{UMPIRES}\text{: J. Pulo, C. Scammell, \bar{K}. Paradis}$

First Semi-Final - Henson Park Sunday September 6

Manly Warringah Giants 3.1, 4.5, 8.5, 9.10 (64) Penrith Rams 1.2, 1.4, 2.5, 4.5 (29)

GOALS,

Manly Warringah Giants: M. Douglas 2, M. Grant 2, M. Bell 2, B. Collins 2, M. Rawle 1, J. McDougall 1

Penrith Rams: D. Mcdonald 2, J. Dwyer 1, T. McNamara 1

Maniy Warringah Giants : M. Grant, M. Rawle, R. Hart, J. McDougall, A. Armstrong Penrith Rams : P. Aumann, M. McNamara, J. Vearing, T. McNamara, M. Denton, G. Paneras

UMPIRES: S. Baker, D. Elvey, J. Button

Preliminary Final - Blacktown International Sports Park Sunday September 13

Camden Cats 0.4, 4.5, 7.8, 9.8 (62) Manly Warringah Giants 3.3, 5.4, 9.5, 9.7 (61)

GOALS.

Camden Cats: M. Withers 3, J. Ayling 2, M. Broadstock 1, B. Wharton 1, S. Kershaw 1, M. Lecek 1

Manly Warringah Giants: M. Atkinson 2, H. Washington 2, A. Pilat 1, A. Roberts 1, E. Burke 1, C. D'Souza 1, R. Hart 1

Camden Cats: T. Vella, M. Withers, B. Wharton, B. Sommerville, M. Hogan, M. Maher Manly Warringah Giants: A. Harmer, M. Atkinson, E. Burke, P. Fabbro, A. Armstrong, R. Hart UMPIRES: D. Elvey, J. Button, C. Scammell

Grand Final - Blacktown International Sports Park Saturday September 19

2.1, 5.3, 6.5, 7.8 (50) 3.4, 3.5, 4.9, 5.12 (42) Blacktown Magic Camden Cats

GOALS, Blacktown Magic: E. Barclay 4, A. Moeller 1, D. Lim 1, L. Corr 1 Camden Cats: M. Withers 2, J. Van Luenen 1, M. Lecek 1, M. Maher 1

Blacktown Magic: K. Weir, L. Corr, E. Barclay, J. Moeller, B. Hynes, A. Polkinghorne Camden Cats: M. Withers, J. Van Luenen, M. Maher, M. Broadstock, J. Leys, B. Sommerville UMPIRES: D. Elvey, J. Button, C. Scammell



DIVISION THREE FINALS

Qualifying Final - Blacktown International Sports Park Saturday August 29

Sydney University 5.5, 8.7, 12.11, 19.12 (126) Penrith Rams 0.4, 3.5, 6.7, 8.10 (58)

GOALS.

Sydney University: G. Robbie 9, J. Walsh 2, W. Wright 2, A. Clark 2, N. Lloyd 1, B. Clendenning 1, T. King 1, T. Whitaker 1

Penrith Rams: J. Shelley 6, B. Robinson 1, J. Green 1

Sydney University: G. Robbie, K. Parker, E. Turner, M. Watson, S. Willesee, P. Younan

Penrith Rams: J. Stevens, B. Wilson, M. Pope, J. Shelley, J. Anasis, J. Rix **UMPIRES:** J. Wesley-Smith, D. Coburn

Elimination Final - Blacktown International Sports Park Sunday August 30

Western Suburbs Magpies 5.0, 9.1, 11.2, 12.8 (80) 3.2, 3.4, 3.6, 7.6 (48) Pennant Hills Demons

Western Suburbs Magpies: M. Eurell 6, M. Stokes 2, J. Lear 1, P. Chachaty 1, D. Coughlin 1, M. Cullen 1 Pennant Hills Demons: H. Angel 2, N. Breen 1, J. Myers 1, T. Wolnizer 1, D. Gardner 1, E. Danilo 1

BEST.

Western Suburbs Magpies: S. Lear, S. Hudson, M. Stokes, M. Eurell, A. Branthwaite, S. Page Pennant Hills Demons: M. Carter, D. Gardner, D. Brain, N. de Gorter, B. Hooper, J. Turner

UMPIRES: A. James, S. Parkinson

Second Semi-Final – Henson Park Saturday September 6

UTS Bats 3.1, 6.4, 7.6, 10.11 (71) Sydney University 1.4, 3.5, 4.6, 6.7 (43)

GOALS

UTS Bats: T. Nixon 2, M. Pennycuick 2, H. Sleigh 2, B. Day 1, T. Piner 1, N. Barrett 1, M. Bignell 1 Sydney University: G. Robbie 2, P. Lloyd 1, P. Oscar 1, C. Allworth 1, T. Millsteed 1

UTS Bats: M. Bignell, P. Tegart, T. Piner, M. Ayers, T. Nixon, D. Murrell

Sydney University: A. Clark, T. Millsteed, E. Turner, W. Wright, M. Fogarty, C. Allworth

UMPIRES: J. Wesley-Smith, A. James

First Semi-Final – Henson Park Sunday September 6

Western Suburbs Magpies 4.3, 6.3, 9.3, 16.5 (101) 3.1, 7.1, 8.9, 11.10 (76) Penrith Rams

Western Suburbs Magpies: M. Eurell 8, S. McWilliam 2, M. Cullen 2, J. Steer 1, P. Chachaty 1, E. Doherty 1, S. Lear 1

Penrith Rams: J. Shelley 3, B. Robinson 2, M. Stevens 2, L. Murphy 2, M. Brown 1, M. Pope 1

Western Suburbs Magpies: P. English, G. Gregory, S. Lear, A. Branthwaite, D. Shepherd, P. Chachaty Penrith Rams: M. Purse, L. Burcher, J. Clark, M. Payne, B. Wilson, J. Edwards UMPIRES: D. Coburn, S. Parkinson

Preliminary Final - Blacktown International Sports Park Sunday September 13

3.3, 9.8, 13.11, 17.13 (115) 3.1, 3.2, 4.5, 7.7 (49) Sydney University Western Suburbs Magpies

GOALS.

Sydney University: T. Millsteed 5, G. Robbie 4, N. Lloyd 2, J. Cutrupi 2, R. Lee 1, C. Allworth 1, T. King 1, P. Lloyd 1

Western Suburbs Magpies: M. Eurell 3, J. Steer 1, S. McWilliam 1, D. Coughlin 1, S. Hudson 1

Sydney University: T. Millsteed, R. Lee, G. Robbie, M. Whitaker, J. Cutrupi, N. Lloyd

Western Suburbs Magpies: M. Eurell, A. De Brouwer, D. Coughlin, S. McWilliam, P. Ritchie, M. Stokes

UMPIRES: D. Coburn, A. James

Grand Final - Blacktown International Sports Park Saturday September 19

Sydney University 1.4, 3.6, 7.9, 9.13 (67) 2.1, 3.4, 4.4, 7.7 (49) UTS Bats

GOALS,

Sydney University: G. Robbie 4, N. Lloyd 3, B. Clendenning 1, J. Walsh 1 UTS Bats: N. Barrett 3, M. Bignell 1, M. Ayers 1, G. Kaufman 1, M. Pennycuick 1

BEST.

Sydney University: N. Lloyd, C. Allworth, A. Clark, R. Lee, N. Danckert, P. Younan UTS Bats: H. Perks, B. Wooten, B. Day, M. Bignell, N. Barrett, R. Fitzgerald **UMPIRES**: D. Coburn, A. James



DIVISION FOUR FINALS

Qualifying Final - Blacktown International Sports Park Saturday August 29

Holroyd Parramatta Goannas 3.0, 10.1, 13.3, 15.6 (96) 5.4, 9.7, 10.7, 12.7 (79) Wollondilly Knights

GOALS,

Holroyd Parramatta Goannas: K. Davis-crowe 3, J. Pidgeon 2, M. Hill 2, K. Radford 1, J. Timms 1, S. Riddle 1, M. Ophof 1, A. Byrne 1, T.

Martin 1, M. Pasfield 1, G. Webb 1

Wollondilly Knights: J. Hamilton 4, J. Haddock 3, C. Wolfe 2, B. Cockerill 1, C. Fitzsimmons 1, A. Stamoulos 1

BEST.

Holroyd Parramatta Goannas : J. Pidgeon, T. Martin, G. Webb, M. Pasfield, A. Byrne, S. Nolan Wollondilly Knights: R. Andrews, C. Underwood, J. Haddock, J. Hamilton, R. Hamilton, S. Paget

UMPIRES: J. Bernardi, J. Benson

Elimination Final - Blacktown International Sports Park Sunday August 30

2.2, 4.6, 7.7, 10.9 (69) 1.2, 2.3, 6.4, 6.9 (45) Manly Warringah Giants Campbelltown Blues

GOALS.

Manly Warringah Giants: C. Gallo 4, A. Fraser 4, J. Pilat 1, R. Comans 1

Campbelltown Blues: K. Bradley 2, B. Smith 1, C. Desmond 1, N. Smith 1, G. Crompton 1

Manly Warringah Giants: A. Fraser, D. Knight, B. Collard, B. Horrell, D. Mountford, J. Pilat Campbelltown Blues: T. Makejev, P. Green, J. Quick, C. Jordan, N. Smith, G. Crompton

UMPIRES: J. Reiss, M. Redston

Second Semi-Final - Henson Park Saturday September 6

Macquarie University 4.4, 6.7, 7.9, 11.11 (77) Holroyd Parramatta Goannas 1.3, 2.4, 2.5, 2.6 (18) GOALS,

Macquarie University: J. Coburn 2, D. Munday 2, T. Cameron 1, M. Lawrence 1, B. Kucharski 1, G. Nixon 1, T. Ellen 1, P. Hayes 1, J.

Cooper 1

Holroyd Parramatta Goannas : S. Nolan 1, J. Pidgeon 1

BEST.

Macquarie University: D. Munday, S. Thompson, T. Ellen, S. Jamieson, T. Shumack, P. Hayes Holroyd Parramatta Goannas : M. Ophof, J. Haurua, S. Nolan, A. Townsend, K. Radford, J. Pidgeon

UMPIRES: M. Redston, T. Fletcher

First Semi-Final - Henson Park Sunday September 6

Wollondilly Knights 2.4, 6.7, 9.11, 13.14 (92) 1.1, 2.1, 4.4, 7.5 (47) Manly Warringah Giants

GOALS.

Wollondilly Knights: C. Fitzsimmons 3, J. Haddock 2, A. Debs 2, C. Wolfe 2, R. Hamilton 1, B. Robinson 1, J. Hamilton 1, C. Rutland 1 Manly Warringah Giants: C. Gallo 2, A. Fraser 2, A. Reid 1, B. Horrell 1, A. Michael 1

Wollondilly Knights: S. Paget, J. Purcell, J. Weston, C. Wolfe, D. Hockey, J. Haddock

Manly Warringah Giants : B. Horrell, D. Mountford, A. Michael, D. Knight, C. Cutmore, R. Comans

UMPIRES: J. Bernardi, J. Reiss

Preliminary Final - Blacktown International Sports Park Sunday September 13

Wollondilly Knights 2.1, 7.6, 8.6, 11.12 (78) Holroyd Parramatta Goannas 1.4, 1.7, 4.9, 7.10 (52)

GOALS,

Wollondilly Knights: C. Wolfe 3, J. Haddock 2, A. Stamoulos 2, R. Andrews 1, C. Fitzsimmons 1, B. Robinson 1, J. Hamilton 1 Holroyd Parramatta Goannas: K. Radford 2, R. Pasfield 1, K. Carville 1, J. Pidgeon 1, K. Davis-crowe 1, N. Peters 1 BEST

Wollondilly Knights: J. Purcell, C. Wolfe, A. Stamoulos, J. Haddock, S. Paget, D. Hockey Holroyd Parramatta Goannas : G. Webb, T. Martin, J. Haurua, A. Townsend, M. Ophof, A. Grogan

UMPIRES: M. Redston, S. Baker

Grand Final - Blacktown International Sports Park Saturday September 19

0.0, 1.5, 3.6, 6.6 (42) 2.2, 2.3, 5.4, 5.6 (36) Wollondilly Knights Macquarie University

GOALS.

Wollondilly Knights: D. Wolfe 1, R. Andrews 1, B. Robinson 1, J. Hamilton 1, A. Stamoulos 1, S. Paget 1

Macquarie University : T. Cameron 2, T. Ellen 1, A. Benson 1, J. Coburn 1

Wollondilly Knights: R. Hamilton, D. Hockey, J. Weston, R. Andrews, C. Fitzsimmons, S. Paget Macquarie University: R. Ludowyke, G. Nixon, J. Coburn, T. Cameron, M. Lawrence, T. McMurrich

UMPIRES: M. Redston, S. Baker



DIVISION FIVE FINALS

Elimination Final - Blacktown International Sports Park Sunday August 23

3.2, 7.6, 10.7, 10.16 (76) 4.0, 5.0, 6.0, 7.1 (43) Pennant Hills Demons Holroyd Parramatta Goannas

GOALS.

Pennant Hills Demons : G. Hume 3, J. McMullan 2, J. Hardman 2, N. Baglin 2, M. Baglin 1 Holroyd Parramatta Goannas : S. Smith 3, N. Tolley 2, N. Peters 1, L. Nolan 1

Pennant Hills Demons : P. Hare, D. Ollington, J. Brackin, M. Baglin, A. Downton, C. Mullins Holroyd Parramatta Goannas : M. Wagle, S. Smith, T. Mance, B. Rizzo, K. Carville, S. Riddle

UMPIRES: T. Shanahan, L. Walsh

Qualifying Final - Blacktown International Sports Park Sunday August 23

UNSW/ES Bulldogs 6.4, 7.5, 9.10, 12.11 (83) 3.3, 3.7, 3.9, 3.10 (28) Penrith Rams

GOALS,

UNSW/ES Bulldogs: M. Cullen 4, J. Hook 4, S. Wright 2, J. Reid 2

Penrith Rams: K. Kirk 1, R. Ooms 1, S. Ward 1

UNSW/ES Bulldogs: L. Gleeson, C. Stritch, J. Reid, T. Hurrell, A. Yanitsas, B. Travis Penrith Rams: C. Triffitt, S. Ward, T. Roberts, J. Edwards, K. Frazer, D. Fysh UMPIRES: C, Hayes, R. Ashby

Second Semi Final - Gipps Road Oval Sunday August 29

3.3, 5.3, 8.5, 10.8 (68) 1.3, 3.8, 5.9, 8.9 (57) **UTS Bats** UNSW/ES Bulldogs

GOALS,

UTS Bats: M. Hagias 3, L. Wesney 3, Z. Thorneycroft 1, N. Brunton 1, J. Bocking 1, J. Hedrick 1 UNSW/ES Bulldogs: C. Stritch 2, S. Wright 2, J. Hook 1, J. Reid 1, M. Cullen 1, M. Wright 1

UTS Bats: J. Bocking, Z. Thorneycroft, S. Henderson, M. Hagias, N. Brunton, D. Houston

UNSW/ES Bulldogs : C. Stritch, M. Cullen, L. Hedge, T. Reynolds, R. Williams, J. Reid

UMPIRES: B. Zunica, J. Markut

First Semi Final - Gipps Road Oval Saturday August 30

1.3, 4.6, 5.11, 7.17 (59) 0.1, 1.3, 4.4, 6.6 (42) Pennant Hills Demons Penrith Rams

GOALS.

Pennant Hills Demons: A. Downton 2, A. McKinnon 1, P. Jones 1, N. Baglin 1, C. Mullins 1, J. Swanton 1

Penrith Rams: K. Kirk 2, D. Hartney 1, R. Ooms 1, M. Wass 1, D. Nelson 1

Pennant Hills Demons : D. Ollington, N. Baglin, C. Mullins, G. Hume, C. Yard, J. Hardman

Penrith Rams : A. Boelhouwer, M. Wass, S. Ward, D. Hartney, R. Ooms **UMPIRES**: J. Baber, C. Sharpe

Preliminary Final - Henson Park Sunday September 6

UNSW/ES Bulldogs 3.3, 4.6, 8.6, 9.8 (62) Pennant Hills Demons 2.3, 3.4, 4.7, 5.11 (41)

GOALS,

UNSW/ES Bulldogs: S. Wright 4, J. Tighe 1, J. Hook 1, A. Yanitsas 1, M. Cullen 1, N. Dowsett 1 Pennant Hills Demons : G. Hume 1, J. McMullan 1, J. Hardman 1, N. Baglin 1, C. Mullins 1

BEST.

UNSW/ES Bulldogs: J. Tighe, J. Reid, D. Hughey, T. Reynolds, A. Yanitsas, C. Stritch Pennant Hills Demons: N. Baglin, C. Yard, A. Robertson, J. Brackin, J. Cousens, P. Hare

UMPIRES: M. Raso, C. Hayes

Grand Final - Blacktown International Sports Park Sunday September 12

3.5, 9.6, 14.11, 20.13 (133) 1.4, 4.7, 6.8, 7.12 (54) UTS Bats UNSW/ES Bulldogs

GOALS.

UTS Bats: M. Hagias 4, T. Thorn-Saville 4, L. Wesney 3, J. Hedrick 2, Z. Thorneycroft 1, S. Pascal 1, E. Taffa 1, J. Bocking 1, R. Simpkin 1, J. Alsford 1, J. Levy 1

UNSW/ES Bulldogs: N. Dowsett 1, S. Wright 1, J. Hook 1, R. Cosgrave 1, J. Reid 1, A. Yanitsas 1,

UTS Bats: T. Thorn-Saville, A. Reynolds, J. Alsford, N. Brunton, M. Hagias, Z. Thorneycroft

UNSW/ES Bulldogs : C. Stritch, J. Reid, M. Martin, J. Hook, D. Hughey, M. Cullen UMPIRES : J. Wesley-Smith, R. Ashby



UNDER 19 DIVISION TWO FINALS

First Semi Final - Blacktown International Sports Park Saturday September 6

1.2, 5.6, 6.7, 9.8 (62) 2.3, 3.4, 7.6, 8.10 (58) Moorebank Magpies Penrith Rams

GOALS,

Moorebank Magpies: B. Jones 4, H. Keenan 2, J. Purcell 1, J. Martyn 1, M. Togher 1
Penrith Rams: B. White 1, M. Bragg 1, K. Quirk 1, Z. Pianta 1, L. Hyland 1, T. Silvy 1, J. Noble 1, D. Nelson 1

Moorebank Magpies: B. Jones, M. Watson, M. Togher, J. Bryant, L. Phipps, A. Lombardo Penrith Rams: A. Ehrl, Z. Pianta, J. Bragg, L. Hyland, J. Moore, T. Morgan **UMPIRES:** J. Redston, J. Abfalter

Second Semi Final - Henson Park Saturday September 5

Western Suburbs Magpies 1.3, 6.7, 8.8, 10.13 (73) 4.0, 5.3, 5.5, 7.7 (49) Holroyd Parramatta Goannas

GOALS,

Western Suburbs Magpies : B. Zoppo 5, D. Kannan 2, D. Tilio 1, A. Yadav 1, T. Kannan 1

Holroyd Parramatta Goannas :

S. Smith 5, D. Newcombe 1, H. Landels 1

BEST.

Western Suburbs Magpies : B. Zoppo, K. Foreman, T. Kannan, A. Bell, D. Tilio, T. Amanatidis Holroyd Parramatta Goannas : S. Smith, D. Jenson, R. Morris, M. Sapiatzer, A. Storey, J. Bartlett **UMPIRES**: B. Dutton, R. Forster

Preliminary Final - Blacktown International Sports Park Sunday September 12

Holroyd Parramatta Goannas 3.4, 6.10, 13.14, 14.17 (101) 1.5, 2.8, 7.10, 7.12 (54) Moorebank Magpies

GOALS.

Holroyd Parramatta Goannas: M. Sapiatzer 5, M. Pasfield 3, H. Landels 2, S. Smith 2, C. Manut 1, K. Mansfield 1

Moorebank Magpies: M. Togher 2, J. Purcell 1, D. McLeod 1, Z. Podbury 1, L. Culhane 1, I. Carrera 1

Holroyd Parramatta Goannas: A. Storey, M. Sapiatzer, R. Pannu, R. Morris, H. Landels, C. Manut

Moorebank Magpies: J. Bryant, M. Faulkner, M. Innes, L. Phipps, I. Carrera, M. Togher

UMPIRES: R. Forster, J. Redston

Grand Final – Blacktown International Sports Park Saturday September 19
Western Suburbs Magpies 2.2, 5.6, 9.9, 15.12 (102)
Holroyd Parramatta Goannas 2.2, 5.3, 9.3, 11.4 (70)

Western Suburbs Magpies: J. Etto 5, B. Zoppo 3, T. Kannan 2, C. McEvoy - Grey 2, D. Kannan 1, D. Tilio 1, A. Bell 1 Holroyd Parramatta Goannas: S. Smith 4, B. Pidgeon 2, J. Upfill 2, H. Landels 1, K. Mansfield 1, M. Pasfield 1

BEST.

Western Suburbs Magpies: B. Zoppo, K. Bremner, A. Bell, J. Etto, T. Kannan, R. Connelly Holroyd Parramatta Goannas: M. Sapiatzer, S. Smith, C. Manut, M. Bleesing, R. Morris, J. Upfill UMPIRES: J. Redston, R. Forster



WOMEN DIVISION ONE FINALS

First Semi Final - Blacktown International Sports Park Saturday September 5

UNSW/ES Stingrays 4.2, 4.6, 7.10, 10.11 (71) Western Wolves 2.1, 2.1, 2.1, 2.1 (13)

GOALS,

UNSW/ES Stingrays: K. Bishop 4, S. Banki 2, R. Godman 1, K. Lancaster 1, L. Marzotto 1, J. Barclay 1

Western Wolves: M. Freckelton 1, K. Lawson 1

UNSW/ES Stingrays: H. Cogle, K. Bishop, M. Morriss, J. Barclay, K. Edwards, K. Lancaster Western Wolves: M. Freckelton, C. Calver, M. Obien, B. Harrison, A. Carpenter, N. Kriz

UMPIRES: J. Lee, T. Smith

Second Semi Final - Blacktown International Sports Park Saturday September 5

Sydney University Bombers 2.0, 5.0, 8.1, 11.3 (69) Newtown Breakaways 1.1, 4.3, 4.5, 5.6 (36)

GOALS,

Sydney University Bombers: B. Michalk 3, A. Morgan 2, M. Gray 2, C. Binazzi 1, S. Walker 1, T. Callaghan 1, N. Barr 1 Newtown Breakaways: L. Holdsworth 2, A. Parkin 1, M. Daley 1, V. Iles 1

Sydney University Bombers: R. Stack, N. Barr, M. Andresen, B. Michalk, A. Morgan, A. Foo Newtown Breakaways: R. Morison, V. Iles, G. Verkuylen, A. Schroder, C. Lees, T. Nguyen

UMPIRES: R. Ashby, B. Stewart

Preliminary Final – Henson Park Sunday September 12

Newtown Breakaways UNSW/ES Stingrays 1.0, 3.2, 5.2, 6.5 (41) 0.1, 1.1, 4.2, 5.4 (34) GOALS.

Newtown Breakaways: L. Holdsworth 3, C. Briggs 2, R. Morgan 1

UNSW/ES Stingrays: K. Edwards 1, J. Still 1, S. Lauf 1, R. Godman 1, E. Mackay 1

Newtown Breakaways: L. Holdsworth, C. Lees, C. Briggs, A. Schroder, V. Iles, F. Hocking UNSW/ES Stingrays: J. Barclay, E. Mackay, L. Marzotto, M. Morriss, J. Smith, J. Still

UMPIRES: J. Lee, B. Stewart

Grand Final – Blacktown International Sports Park Saturday September 19
Newtown Breakaways 2.3, 4.4, 6.4, 6.4 (40)
Sydney University Bombers 0.1, 1.5, 2.7, 3.8 (26)

Newtown Breakaways : C. Briggs 2, V. Iles 1, B. Small 1, L. Holdsworth 1, A. Schroder 1

Sydney University Bombers: B. Michalk 1, L. Sadler 1, N. Barr 1

BEST.

Newtown Breakaways: C. Briggs, C. Lees, R. Morison, S. Foster, L. Holdsworth, A. Parkin Sydney University Bombers: N. Barr, M. Andresen, R. Stack, E. Yuen, A. Foo, B. Michalk

UMPIRES: J. Lee, B. Stewart



WOMEN DIVISION TWO FINALS

Elimination Final - Blacktown International Sports Park No. 2 Sunday August 23

Penrith Ramettes 1.2, 4.9, 5.11, 8.17 (65) 1.0, 2.0, 2.2, 3.5 (23) Blacktown Magic GOALS,

Penrith Ramettes: K. Badger 3, J. Burnham 2, S. Kostic 1, J. Vella 1, D. Owen 1

Blacktown Magic: J. Mann 1, A. Weir 1, R. Leard 1

Penrith Ramettes: R. Tomkins, K. Butler, S. Kostic, J. Vella, N. Perrett, E. Nolan Blacktown Magic : A. Weir, R. Leard, T. Kleyn, J. Mann, A. Millett, Q. Dorans

UMPIRES: J. Redston, S. Parkinson

Qualifying Final - Blacktown International Sports Park Sunday August 23

Auburn Giants Women's 2.1, 3.1, 4.3, 4.4 (28) **UTS Shamrocks** 0.1, 1.2, 1.3, 1.3 (9)

GOALS.

Auburn Giants Women's : L. Karra-Hassan 1, M. Issa 1, H. Ajaj 1, H. Zreika 1

UTS Shamrocks : G. Behan 1

BEST, Auburn Giants Women's : H. Zreika, M. Issa, H. Ajaj, K. Boyd, F. Abdelkafi, N. Mohamad

UTS Shamrocks: L. Hilmi, S. Ryan, E. Treanor, L. Bowker, S. O'Loughlin, E. Wilcox

UMPIRES: A. James, J. Reiss

 Second Semi Final – Mahoney Park Sunday August 30

 Penrith Ramettes
 1.1, 4.7, 4.7, 5.8 (38)

 UTS Shamrocks
 2.8, 3.9, 4.12, 4.13 (37)

GOALS,

Penrith Ramettes: N. Camilleri 2, K. Easthope 1, I. Olchowik 1, J. Burnham 1

UTS Shamrocks: S. Ryan 2, M. Khoury 1, E. Treanor 1

Penrith Ramettes : K. Butler, R. Tomkins, I. Olchowik, N. Camilleri, N. Perrett, J. Vella UTS Shamrocks : L. Bowker, A. Cahill, K. Wright, C. Daylight, S. Ryan, E. Treanor

UMPIRES: A. Button, T. Shanahan

First Semi Final - Mahoney Park Sunday August 30

1.1, 2.1, 2.1, 4.1 (25) 1.3, 2.3, 3.3, 3.3 (21) Gosford Wildcats Auburn Giants Women's **GOALS**

Gosford Wildcats : M. Ross 1, A. Hessell 1, A. Beattie 1, K. Smallacombe 1

Auburn Giants Women's : M. Boughtwood 2, A. Issa 1

Gosford Wildcats: T. Mutton, R. Collins, A. Beattie, K. Smallacombe, A. Hessell, A. Chetcuti Auburn Giants Women's : A. Issa, M. Issa, J. Ghemraoui, M. Ismail, K. Boyd, H. Ajaj

UMPIRES: R. Cooksley, M. Raso

Preliminary Final – Henson Park Saturday September 5

1.3, 1.4, 2.9, 3.11 (29) 0.2, 2.4, 3.7, 3.9 (27) Penrith Ramettes Auburn Giants Women's

GOALS,

Penrith Ramettes:

J. Burnham 1, K. Easthope 1, R. Tomkins 1 Auburn Giants Women's: H. Zreika 2, M. Fung 1

BEST,

Penrith Ramettes: R. Tomkins, N. Perrett, J. Vella, S. Kostic, N. Camilleri, K. Easthope Auburn Giants Women's : H. Zreika, K. Boyd, J. Ghemraoui, S. Badr, H. Ajaj, F. Abdelkafi UMPIRES: A. Button, J. Markut

Grand Final - Blacktown International Sports Park Saturday September 12

Gosford Wildcats 1.3, 1.3, 3.3, 4.3 (27) Penrith Ramettes 0.4, 2.4, 2.5, 3.6 (24) GOALS.

Gosford Wildcats: M. Ross 4

Penrith Ramettes: J. Vella 1, R. Tomkins 1, N. Perrett 1

Gosford Wildcats: M. Ross, T. Mutton, E. Crookes, M. Lawrence, K. Mackay, K. Smallacombe Penrith Ramettes: R. Tomkins, J. Vella, N. Camilleri, N. Perrett, K. Easthope, S. Kostic


UMPIRES: R. Cooksley, A. Button



FINALS PHOTOS









CLUB OF THE YEAR PROGRAM

The Club of the Year incentive scheme was continued in 2015 to give clubs the opportunity to receive financial rewards for achieving excellence for off field administrative tasks. These tasks included provision of financial information, attendance at meetings and match day duties.

Points were allotted for each task, each worth \$0.50 to the club.

Each week points were calculated and clubs issued with a statement.

At the end of the season, clubs were paid the amount which they earned. If a club finished with a negative amount they would be required to pay this amount.

Of the 29 clubs in 2015, 26 clubs were eligible to receive a payment with North Shore and Pennant Hills receiving the maximum rebate.

The incentive scheme is an excellent initiative that saw \$19,020 returned to the clubs in 2015.

DIGITAL SPORTS COVERAGE

Our broadcast partner, Digital Sports provided live streaming of one weekly Premier Division Match, including all Grand Finals on www.digitalsports.com.au. This platform is integral to showcasing the talent on display in the local competition to a wide audience. A huge thank you must be extended to Craig Abercrombie and his team at Digital Sports for their continued support.

Digital Sports should be commended on the quality of the production and presentation and it is hoped that this exposure will continue in years to come.

THE FOOTBALL RECORD

Prior to the season clubs were asked if they would like the hardcopy of the Record continued and the overwhelming response was yes so the production of a weekly Football Record continued in 2015.

More content was added in the record with clubs allowed to submit notes each week, fixtures for the week and the next week, premier division goals and best was added to the record and the AFL page was introduced once again.

At the beginning of the season clubs were asked if they wanted to receive Football Records during the year. It was pleasing that all clubs opted to receive copies.

Clubs were levied \$1 per record, but were able to sell these on matchday should they wish however most opted to make them free of charge.

The publication was compiled and edited by the Football Operations Department, in particular Scott Burkinshaw. The softcopy was then sent to MMB Printing who would print and return to the Moore Park office by Thursday morning each week. From there they would be Express Posted to each club who had their first grade playing at home that weekend.

The season's records have again be bound and kept as part of the leagues historical records.

Regular articles included Those Were the Days, which was received from the historical society, From years Gone By, Team of the Week and the Rising Star nominees.. A review of the previous round was also added to the the record which was written by Michael Shillito.

Whilst there is a reasonable effort in publishing the Football Record the end result is a tremendous vehicle for the league and clubs to push their cause and a wonderful effort for those concerned in its publication.

It is still being decided what will happen with the football record in 2016.

PHOTOGRAPHY

AFL Sydney contracted the service Michael Vettas Photography to take photos of Grand Finals.

Leigh Gazzard would also be at a game per week and the AFL Sydney community appreciated the wonderfull photos he took during the year. He put the phtos up at the following link

TRIBUNAL

The tribunal, which was held on a Wednesday night at the AFL NSW/ACT Office, heard 29 cases in 2014. Brian Langton acted as Tribunal Chairman while the other seven members of the tribunal panel operated on a roster basis.

A break up of reports and tribunal hearing statistics are as follows:

| SUMMARY | 2015 | 2014 | 2013 |
|--|------|------|------|
| No of Charges | 99 | 99 | 101 |
| Set Penalties Offered | 76 | 78 | 94 |
| Set Penalties Accepted | 66 | 73 | 58 |
| Cases Before Tribunal | 33 | 26 | 37 |
| Guilty & Suspended | 18 | 15 | 20 |
| Guilty & Reprimand | 5 | 1 | 10 |
| Not Guilty | 6 | 10 | 7 |
| Case Dismissed | | | |
| | | | |
| Sentences > Prescribed Penalty Offered | 11 | | |
| Sentences same as Prescribed Penalty | | | |
| Offered | 8 | 2 | |
| Sentences < Prescribed Penalty Offered | 8 | 14 | |

| CHARGES | Set Penalty | Guilty | Not Guilty |
|---|-------------|--------|------------|
| Striking | 40 | 16 | 4 |
| Attempting to Strike | 1 | | |
| Abusive Conduct/ Abusive Language | 11 | 2 | |
| toward an umpire Abusive Conduct/ Abusive Language toward an opposition player | | | |
| Behaving in an abusive, threatening or obscene manner towards an umpire | 2 | 4 | |
| Making Contact or Striking an Umpire | | 1 | |
| Charging | 1 | | |
| Rough Conduct | 3 | 1 | 1 |
| Tripping | 3 | | |
| Wrestling Another Person | 2 | | |
| Kicking | | 1 | |
| Misconduct - Headbutting | 2 | 1 | |
| Other Misconduct | 1 | 2 | 1 |

In comparison to 2014, charges in 2015 were exactly the same at 99. In 2015, 77% of all charges were 'offered a Prescribed Penalty of which 87% were accepted. This percentage compares to 2014 where 79% of charges were offered a Prescribed Penalty with 93% accepting. In 2015, 70% of those cases which appeared before the tribunal resulted in a guilty verdict as opposed to 62% in 2014.

2015 PREMIERS



PREMIER DIVISION PENNANT HILLS

DIVISION ONESYDNEY UNIVERSITY





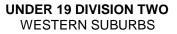
UNDER 19 DIVISION ONE NORTH SHORE

DIVISION TWO BLACKTOWN





DIVISION THREESYDNEY UNIVERSITY





DIVISION FOUR WOLLONDILLY



DIVISION FIVE UTS



WOMEN'S DIVISION ONE NEWTOWN

WOMEN'S DIVISION TWO GOSFORD



2015 GRAND FINAL BEST ON GROUND WINNERS

ROD PODBURY MEDAL

(Premier Division Grand Final Best & Fairest)

Damian Dell'Aquilla – Pennant Hills

DIVISION ONE GRAND FINAL BEST & FAIREST

Christopher Kendrick – Sydney University

UNDER 19 DIVISION ONE GRAND FINAL BEST & FAIREST

James Longeragon – North Shore

DIVISION TWO GRAND FINAL BEST & FAIREST

Kent Weir – Blacktown

DIVISION THREE GRAND FINAL BEST & FAIREST

Nicholas Lloyd – Sydney University

DIVISION FOUR GRAND FINAL BEST & FAIREST

Rhys Hamilton – Wollondilly

UNDER 19 DIVISION TWO GRAND FINAL BEST & FAIREST

Jordan Etto – Western Suburbs

DIVISION FIVE GRAND FINAL BEST & FAIREST

■ Todd Thorn-Saville – UTS

WOMEN'S DIVISION ONE GRAND FINAL BEST & FAIREST

Codie Briggs – Newtown

WOMEN'S DIVISION TWO GRAND FINAL BEST & FAIREST

Morgan Ross – Gosford

2015 MISCELLANEOUS AWARDS

KEN FERGUSON AWARD (Volunteer of the Year)

Warren Back – Camden

AFL SYDNEY RISING STAR

Eli Prescott – St George

AFL SYDNEY WOMEN'S RISING STAR

Nicola Barr – Sydney University

HOWARTH MEDAL (Representative Player of the Year)

Andrew McConnell – East Coast

2015 LEADING GOALKICKERS

| Stan Milton Medal Premier Division | | |
|---------------------------------------|----|----|
| Name Club Goals | | |
| Trent Stubbs | EC | 59 |
| Brayden Fowler | MW | 56 |
| Andrew McConnell | EC | 47 |
| Jamie Vlatko | EC | 45 |

| Division Two | | | |
|-----------------|------|-------|--|
| Name | Club | Goals | |
| Matt Lecek | CAM | 34 | |
| Daniel McDonald | PEN | 29 | |
| Ash Moeller | BLA | 28 | |

| Under 19 Division One | | | |
|-----------------------|------|----|--|
| Name Club Goals | | | |
| Matthew Preen | PH | 44 | |
| Ben Davis | UNSW | 36 | |
| Isaac Heath | EC | 27 | |

| Division Four | | |
|-----------------|------|-----|
| Name Club | | Goa |
| | | Is |
| Cameron Desmond | CAMP | 50 |
| Cameron Gallo | MW | 40 |
| Jake Colman | NS | 39 |

| Women's Division One | | | |
|----------------------|------|-------|--|
| Name | Club | Goals | |
| Verna Iles | NEW | 33 | |
| Codie Briggs | NEW | 23 | |
| Sasha Banki | UNSW | 19 | |

| Division One | | | |
|-----------------|------|-------|--|
| Name | Club | Goals | |
| Luke Jarjoura | BAL | 49 | |
| Anthony Brawn | PH | 42 | |
| Ben Rogers | HP | 36 | |
| Wayd Blackburne | BAL | 35 | |

| Division Three | | |
|------------------|------|-------|
| Name | Club | Goals |
| Jared Patira | EC | 66 |
| Mitchell Stevens | PEN | 50 |
| Gabriel Robbie | SU | 49 |

| Under 19 Division Two | | | |
|-----------------------|-----|----|--|
| Name Club Goals | | | |
| Marcus Pasfield | HP | 33 | |
| Luke Hyland | PEN | 32 | |
| Joel Upfill | HP | 32 | |

| Division Five | | | |
|-----------------|------|----|--|
| Name Club Goals | | | |
| Nathan Peters | НР | 53 | |
| John Hook | UNSW | 40 | |
| Sam Wright | UNSW | 38 | |

| Women's Division Two | | | |
|----------------------|-----|----|--|
| Name Club Goals | | | |
| Jessie Burnham | PEN | 33 | |
| Gillihan Behan | UTS | 23 | |
| Morgan Ross | GOS | 23 | |













Left to Right – (Top): Trent Stubbs (Premier Div); Marcus Pasfield (U19s Div 2); Cameron Desmond (Div 4); Nathan Peters (Div 5); Matthew Preen (U19s Div 1); Jesse Burnham (Wom Div 2); Jared Patira (Div 3)
Left to Right – (Bottom): Matt Lecek (Div 2); Verna Iles (Wom Div 1); Joel Gray accepting on Luke Jarjoura behalf (Div 1)

2015 LEAGUE BEST & FAIREST



PHELAN MEDAL (PREMIER DIVISION BEST & FAIREST)

Connor Pettersson Manly Warringah (24 votes)

SNOW MEDAL (DIVISION ONE BEST & FAIREST)

Hugh Priest Balmain (24 votes)



KEALY MEDAL (U19 DIVISION ONE BEST & FAIREST)

Lukas De Vries Pennant Hills (21 votes)



SANDERS MEDAL (DIVISION TWO BEST & FAIREST)

Ben Mayer Penrith (17 votes)



MCFARLANE MEDAL (DIVISION THREE BEST & FAIREST)

Riordan Lee Sydney University (23 votes)





HART MEDAL (U19 DIVISION TWO BEST & FAIREST

Tom Kannan & Martin Faulkner, Mitchell Sapiatzer & Reece Morris Western Suburbs, Moorebank, Holroyd Parramatta & Holroyd Parramatta (10 votes)

ARMSTRONG MEDAL (DIVISION FOUR BEST & FAIREST)

Peni Mahina Campbelltown (27 votes)





APTED MEDAL (DIVISION FIVE BEST & FAIREST)

Jake Reid UNSW/ES (18 votes)

MOSTYN MEDAL (WOMEN'S DIVISION ONE BEST & FAIREST)

Amanda Farrugia Macquarie University (27 votes)





JAMES MEDAL (WOMEN'S DIVISION TWO BEST & FAIREST)

Tess Mutton & Nikki Perrett Gosford & Penrith (17 votes)

2015 LEAGUE BEST AND FAIREST

| Phelan Medal Premier Division | | | | | | | | |
|----------------------------------|----|----|--|--|--|--|--|--|
| Name Club Votes | | | | | | | | |
| Connor Pettersson | MW | 24 | | | | | | |
| Trent Stubbs | EC | 15 | | | | | | |
| Andrew Browning | EC | 13 | | | | | | |
| Matthew Carey | PH | 13 | | | | | | |
| Taran Etto | WS | 11 | | | | | | |
| Ranga Ediriwickrama | PH | 10 | | | | | | |
| Blake Anderson | EC | 9 | | | | | | |

| Snow Medal Division One | | | | | | | | | |
|----------------------------|-----|----|--|--|--|--|--|--|--|
| Name Club Vote | | | | | | | | | |
| Hugh Priest | BAL | 24 | | | | | | | |
| James Brackin | MU | 14 | | | | | | | |
| Oliver Brecht | UTS | 13 | | | | | | | |
| Ryan Kennedy | SU | 12 | | | | | | | |
| Angus Rodgers | MU | 11 | | | | | | | |
| Liam Hamling | SP | 11 | | | | | | | |
| Tim Cordner | MU | 11 | | | | | | | |

| Sanders Medal Division Two | | | | | | | | |
|-------------------------------|-------|----|--|--|--|--|--|--|
| Name | Votes | | | | | | | |
| Ben Mayer | PEN | 17 | | | | | | |
| Shaun Wicken | MOO | 15 | | | | | | |
| Joshua Mann | BLA | 14 | | | | | | |
| Josiah Ayling | CAM | 13 | | | | | | |
| Mark Maher | CAM | 12 | | | | | | |
| Callum D'Souza | MW | 11 | | | | | | |

| McFarlane Medal Division Three | | | | | | | | |
|--------------------------------|-------|----|--|--|--|--|--|--|
| Name | Votes | | | | | | | |
| Riordan Lee | SU | 23 | | | | | | |
| Matthew Payne | PEN | 16 | | | | | | |
| Jared Patira | EC | 13 | | | | | | |
| Daniel O'Connor | EC | 13 | | | | | | |
| Richard Fitzgerald | UTS | 12 | | | | | | |
| Owen Butcher | NW | 11 | | | | | | |

| Kealy Medal Under 19 Division One | | | | | | | |
|--------------------------------------|------|----|--|--|--|--|--|
| Name Club Votes | | | | | | | |
| Lukas De Vries | PH | 21 | | | | | |
| Ben Davis | UNSW | 19 | | | | | |
| Jordan Rene | PH | 17 | | | | | |
| Onur Selvi | STG | 13 | | | | | |
| Jack Patten | PH | 12 | | | | | |
| James Bell | SC | 11 | | | | | |

| Hart Medal Under 19 Division Two | | | | | | | | |
|-------------------------------------|-----|-----|--|--|--|--|--|--|
| Name Club Votes | | | | | | | | |
| Aidan Bell | WS | 11* | | | | | | |
| Mitchell Sapiatzer | HP | 10 | | | | | | |
| Reece Morris | HP | 10 | | | | | | |
| Thomas Kannan | ws | 10 | | | | | | |
| Martin Faulkner | MOO | 10 | | | | | | |
| Joshua Bryant | MOO | 9 | | | | | | |

^{*} Bell was ineligible for medal due to suspension

| Armstrong Medal Division Four | | | | | | | | |
|-------------------------------|-----------|----|--|--|--|--|--|--|
| Name | Name Club | | | | | | | |
| Peni Mahina | CAMP | 27 | | | | | | |
| Jordan Pidgeon | HP | 24 | | | | | | |
| Cameron Desmond | CAMP | 17 | | | | | | |
| Micael Fogarty | SU | 12 | | | | | | |
| Russell Andrews | WOL | 12 | | | | | | |
| Ben Reid | CAM | 11 | | | | | | |

| Apted Medal Division Five | | | | | | | | |
|------------------------------|-----------|----|--|--|--|--|--|--|
| Name | Name Club | | | | | | | |
| Jake Reid | UNSW | 18 | | | | | | |
| Timothy O'Donnell | UNSW | 11 | | | | | | |
| Tayt Corless | PEN | 10 | | | | | | |
| Mihir Wagle | HP | 9 | | | | | | |
| Dane Fysh | PEN | 9 | | | | | | |
| Carter Mullins | PH | 8 | | | | | | |

| Women's Division One Best & Fairest | | | | | | | |
|--|-----|----|--|--|--|--|--|
| Name Club Votes | | | | | | | |
| Amanda Farrugia | MU | 27 | | | | | |
| Lael Kassem | WW | 16 | | | | | |
| Codie Briggs | NEW | 14 | | | | | |
| Stephanie Walker | SU | 14 | | | | | |
| Melissa Freckelton | WW | 13 | | | | | |

| Women's Division Two Best & Fairest | | | | | | | |
|-------------------------------------|------|-------|--|--|--|--|--|
| Name | Club | Votes | | | | | |
| Nikki Perret | PEN | 17 | | | | | |
| Tess Mutton | GOS | 17 | | | | | |
| Steph Forster | NEW | 15 | | | | | |
| Haneen Zreika | AUB | 14 | | | | | |
| Simone Freeman | BLA | 14 | | | | | |

BEST & FAIREST VOTING PHELAN MEDAL PREMIER DIVISION BEST & FAIREST

| | | | | | | | _ | | _ | | | | | | |
|---------|---------------|---------------------------------|----|-------------|------------|--------------------------------|---|------------|-----------------------|-----------------------------------|---|----------|-----------|-----------------------------------|---|
| Connor | Pettersson | Manly Warringah Giants | 24 | Joshua | Maddox | UTS Bats | 5 | Lindsay | Scown | Western Suburbs Magpies | 3 | Ted | Widmer | Pennant Hills Demons | 2 |
| Trent | Stubbs | East Coast Eagles | 15 | Kieran | Wright | Pennant Hills Demons | 5 | Matthew | Powys | Sydney University | 3 | Tom | Larby | UTS Bats | 2 |
| Andrew | Browning | East Coast Eagles | 13 | Kieran | Emery | East Coast Eagles | 5 | Nathan | Lomas | North Shore Bombers | 3 | Tom | Pyle | Manly Warringah Giants | 2 |
| Matthew | Carey | Pennant Hills Demons | 13 | Luke | Vella | Sydney University | 5 | Nick | Crowe | East Coast Eagles | 3 | William | Bradley | East Coast Eagles | 2 |
| Taran | Etto | Western Suburbs | 11 | Paul | Bevan | Western Suburbs | 5 | Ryan | Speed | Western Suburbs | 3 | Aidan | Bell | Western Suburbs | 1 |
| Ranga | Ediriwickrama | Magpies Pennant Hills Demons | 10 | Sam | Carruthers | Magpies North Shore Bombers | 5 | Sam | Batten | Magpies Manly Warringah Giants | 3 | Allister | Clarke | Magpies Sydney University | 1 |
| Blake | Anderson | East Coast Eagles | 9 | Alex | Jalloh | North Shore Bombers | 4 | Stephen | Wray | Pennant Hills Demons | 3 | Ben | Hawtin | Sydney University | 1 |
| Nick | Ryan | St George Dragons | 9 | Ben | Nethersole | UTS Bats | 4 | Stuart | Turner | East Coast Eagles | 3 | Cameron | Gordon | Western Suburbs | 1 |
| Aron | Everett | Sydney University | 8 | Christopher | Murphy | North Shore Bombers | 4 | Timothy | Widmer | UNSW/ES Bulldogs | 3 | Dalton | Sanderson | Magpies Manly Warringah Giants | 1 |
| Jack | Dimery | East Coast Eagles | 8 | Daniel | Breese | UTS Bats | 4 | Yarran | Jaffer- | Sydney University | 3 | Declan | Donohue | St George Dragons | 1 |
| Kaizaad | Mehta | UTS Bats | 8 | James | Ford | East Coast Eagles | 4 | Aaron | Williams Crisfield | Pennant Hills Demons | 2 | Harry | Annear | UNSW/ES Bulldogs | 1 |
| Anthony | Robertson | Manly Warringah Giants | 7 | James | Howard | UTS Bats | 4 | Aaron | Drinkwater | East Coast Eagles | 2 | Jack | Hewitt | UTS Bats | 1 |
| Damien | Bonney | Manly Warringah Giants | 7 | Jeremy | Daniher | UNSW/ES Bulldogs | 4 | Brayden | Kilpatrick | St George Dragons | 2 | James | McKenzie | North Shore Bombers | 1 |
| Dean | Costello | East Coast Eagles | 7 | Thomas | Elkington | Sydney University | 4 | Clinton | McGrath | Western Suburbs | 2 | Joel | Robbie | UNSW/ES Bulldogs | 1 |
| Jamie | Vlatko | East Coast Eagles | 7 | Alexander | Wynn | St George Dragons | 3 | Damien | Charleston | Magpies East Coast Eagles | 2 | Jon | Vlatko | East Coast Eagles | 1 |
| Lachlan | Maples | Sydney University | 7 | Andrew | McConnell | East Coast Eagles | 3 | Dean | Ipaviz | UTS Bats | 2 | Kyle | Underwood | Sydney University | 1 |
| Scott | Tregoning | UTS Bats | 7 | Austin | Lucy | St George Dragons | 3 | Gareth | Benbow | Manly Warringah Giants | 2 | Michael | Milner | St George Dragons | 1 |
| Blake | Guthrie | St George Dragons | 6 | Ben | Hodgson | St George Dragons | 3 | Jack | Hill | St George Dragons | 2 | Nicholas | Roberts | Sydney University | 1 |
| Damian | Dell'Aquila | Pennant Hills Demons | 6 | Brayden | Fowler | Manly Warringah Giants | 3 | Jake | Ross | Western Suburbs | 2 | Ryan | Farrelly | UNSW/ES Bulldogs | 1 |
| Glenn | Smith | Sydney University | 6 | Brendan | Browne | UTS Bats | 3 | James | Brain | Magpies Manly Warringah Giants | 2 | Sam | Jackson | North Shore Bombers | 1 |
| Kane | Latham | UNSW/ES Bulldogs | 6 | Elijah | Burton | Manly Warringah Giants | 3 | Jordan | West | St George Dragons | 2 | Scott | Pierce | East Coast Eagles | 1 |
| Nathan | Kenny | St George Dragons | 6 | Harrison | Koch | Manly Warringah Giants | 3 | Joshua | Cass | East Coast Eagles | 2 | Stephen | O'Connor | East Coast Eagles | 1 |
| Samuel | Widmer | Pennant Hills Demons | 6 | Jacob | Swarts | Sydney University | 3 | Max | Carter | Manly Warringah Giants | 2 | Taylor | Preece | St George Dragons | 1 |
| Thomas | Angel | Pennant Hills Demons | 6 | Jake | Brown | St George Dragons | 3 | Michael | Talbot | Pennant Hills Demons | 2 | Theo | Moraitis | Pennant Hills Demons | 1 |
| Brenton | Mumme | Western Suburbs | 5 | James | Dunn | Pennant Hills Demons | 3 | Montgomery | Krochmal | Sydney University | 2 | Tom | Beckett | Manly Warringah Giants | 1 |
| Bryce | Addison | Magpies St George Dragons | 5 | Jordan | Lampi | UNSW/ES Bulldogs | 3 | Rawson | Kirkhope | UTS Bats | 2 | Wills | Brassil | Manly Warringah Giants | 1 |
| Daniel | Tomlins | St George Dragons | 5 | Jordan | Weir | Manly Warringah Giants | 3 | Robert | Whitton | Manly Warringah Giants | 2 | | | | |
| Jackson | Pola-Smith | Manly Warringah Giants | 5 | Joshua | Zoppo | Western Suburbs Magpies | 3 | Ryan | Brabazon | Sydney University | 2 | | | | |
| | | | | | | Hagpies | | | | | | | | | |

SNOW MEDAL DIVISION ONE BEST & FAIREST

| | | | | | יט | IVISION ONE B | COI C | X LAIKES | I | | | | | | |
|----------------|---------------|----------------------------|----|-------------|------------|----------------------|-------|------------|----------------|----------------------------|---|----------|-------------|----------------------------|---|
| Hugh | Priest | Balmain Tigers | 24 | Michael | May | UTS Bats | 4 | Samuel | Clark | Sydney University | 3 | Trent | Schmutter | Holroyd Parramatta Goannas | 2 |
| James | Brackin | Macquarie University | 14 | Onur | Selvi | St George Dragons | 4 | Shane | Demir | St George Dragons | 3 | Tyson | Reid | UTS Bats | 2 |
| Oliver | Brecht | UTS Bats | 13 | Timothy | Cashman | Southern Power | 4 | Sireli | Fifita | Holroyd Parramatta Goannas | 3 | Adam | Storey | Holroyd Parramatta Goannas | 1 |
| Ryan | Kennedy | Sydney University | 12 | Troy | Luff | Balmain Tigers | 4 | Tim | Scoular | Pennant Hills Demons | 3 | Alex | Werfel | UNSW/ES Bulldogs | 1 |
| Angus | Rodgers | Macquarie University | 11 | Wyndham | Peachey | Southern Power | 4 | William | Bland | UTS Bats | 3 | Andrew | Browning | East Coast Eagles | 1 |
| Liam | Hamling | Southern Power | 11 | Adam | Fender | East Coast Eagles | 3 | Aaron | Cottrell | Balmain Tigers | 2 | Andrew | Denoon | Southern Power | 1 |
| Tim | Cordner | Macquarie University | 11 | Alexander | Brooks | St George Dragons | 3 | Adam | Nixon | Pennant Hills Demons | 2 | Ben | Fitzpatrick | Sydney University | 1 |
| Benjamin | Rogers | Holroyd Parramatta Goannas | 10 | Andrew | Morris | Macquarie University | 3 | Andrew | Wardrop | Southern Power | 2 | Blake | Anderson | East Coast Eagles | 1 |
| Nicholas | Low | Pennant Hills Demons | 10 | Anthony | Fotopoulos | Macquarie University | 3 | Chris | Windle | St George Dragons | 2 | Conor | Soffe | St George Dragons | 1 |
| Chris | Bolt | Balmain Tigers | 9 | Benjamin | Haberley | Southern Power | 3 | Damon | Woodend | Balmain Tigers | 2 | Daniel | Napper | St George Dragons | 1 |
| Gavin | Murray | UTS Bats | 9 | Billy | Lambert | Balmain Tigers | 3 | Damon | Byrne | UTS Bats | 2 | Daniel | Miller | Sydney University | 1 |
| Ryan | Fitton | East Coast Eagles | 9 | Brayden | Kilpatrick | St George Dragons | 3 | Daniel | Rixon | St George Dragons | 2 | David | Smith | Pennant Hills Demons | 1 |
| Bilal | Taha | Balmain Tigers | 8 | Callum | Kennedy | Sydney University | 3 | Daniel | Martin | Macquarie University | 2 | Edward | Williams | UTS Bats | 1 |
| Jake | Gunstone | Pennant Hills Demons | 8 | Cameron | Ludowyke | Macquarie University | 3 | Fergus | Whitney | UNSW/ES Bulldogs | 2 | Fletcher | Rowe | UNSW/ES Bulldogs | 1 |
| Mark | Skuse | East Coast Eagles | 8 | Christopher | Reichman | Sydney University | 3 | Harrison | Brooks | St George Dragons | 2 | Hamish | McLean | UNSW/ES Bulldogs | 1 |
| Ryan | Harris | Macquarie University | 8 | Christopher | Belcheff | St George Dragons | 3 | Hohepa | Galvin | Holroyd Parramatta Goannas | 2 | Harold | Sleigh | UTS Bats | 1 |
| Andrew | Holmes | Sydney University | 7 | Daniel | Carmody | UTS Bats | 3 | Jack | Erickson | UNSW/ES Bulldogs | 2 | Harry | Bown | Sydney University | 1 |
| Joshua | Terrey | Holroyd Parramatta Goannas | 7 | Dean | Gilbert | St George Dragons | 3 | Jacob | Stek | St George Dragons | 2 | Jack | Dickens | Southern Power | 1 |
| Michael | Izhik | UTS Bats | 7 | Dylan | Brogan | Macquarie University | 3 | James | Dunn | Pennant Hills Demons | 2 | Jack | Edwards | Sydney University | 1 |
| Reagan | Sharpe | Southern Power | 7 | Harrison | Callahan | UTS Bats | 3 | Joshua | Martin | UNSW/ES Bulldogs | 2 | James | Clarke | Southern Power | 1 |
| Jarryd Anthony | Boyd | Sydney University | 6 | Harry | Whiting | UTS Bats | 3 | Lachlan | Cox | East Coast Eagles | 2 | James | Lewington | Sydney University | 1 |
| Ranga | Ediriwickrama | Pennant Hills Demons | 6 | Jason | Fretwell | Balmain Tigers | 3 | Liam | Davis | Southern Power | 2 | Justin | Steer | East Coast Eagles | 1 |
| Thomas | Kirkham | Sydney University | 6 | Jonathan | Shineberg | St George Dragons | 3 | Liam | Huxtable | Sydney University | 2 | Kevin | Jones | Balmain Tigers | 1 |
| Anthony | Stubbs | East Coast Eagles | 5 | Jordan | McPherson | East Coast Eagles | 3 | Luke | Turner | Pennant Hills Demons | 2 | Kieran | Wright | Pennant Hills Demons | 1 |
| Cameron | Arndt | East Coast Eagles | 5 | Julio | Toledo | Balmain Tigers | 3 | Lyndon | Hupfeld | East Coast Eagles | 2 | Liam | Gleeson | UNSW/ES Bulldogs | 1 |
| Geoffrey | Smith | Macquarie University | 5 | Kuiam | Anu | St George Dragons | 3 | Matthew SG | Dedes | UNSW/ES Bulldogs | 2 | Luke | Mansour | Holroyd Parramatta Goannas | 1 |
| Lachlan | Pryor | Holroyd Parramatta Goannas | 5 | Luke | Jarjoura | Balmain Tigers | 3 | Maxim | Allen | UTS Bats | 2 | Matthew | Clarke | Sydney University | 1 |
| Luke | Bilbe | Pennant Hills Demons | 5 | Matthew | Eastman | East Coast Eagles | 3 | Mitchell | Baker | St George Dragons | 2 | Michael | Cantrall | Pennant Hills Demons | 1 |
| Michael | Higgins | Sydney University | 5 | Matthew | McDonald | St George Dragons | 3 | Nathaniel | McKenzie-Hicks | St George Dragons | 2 | Nathan | Mace | Pennant Hills Demons | 1 |
| Peter | Le Breton | Macquarie University | 5 | Michael | Murrell | UTS Bats | 3 | Nick | Crowe | East Coast Eagles | 2 | Nicholas | Barrett | UTS Bats | 1 |
| Samuel | Widmer | Pennant Hills Demons | 5 | Michael | Findlay | Southern Power | 3 | Oliver | Mahony | Sydney University | 2 | Nicholas | Crossland | Balmain Tigers | 1 |
| Wayd | Blackburne | Balmain Tigers | 5 | Oliver | Wetzlar | Sydney University | 3 | Patrick | Coghlan | Sydney University | 2 | Sam | Simpson | Macquarie University | 1 |
| Adam | Cook | Southern Power | 4 | Paul | Sain | St George Dragons | 3 | Peter | Barnes | Pennant Hills Demons | 2 | Shaun | Silver | UTS Bats | 1 |
| Adam | Smith | Pennant Hills Demons | 4 | Peter | Kilroy | UTS Bats | 3 | Riley | Miedler | Pennant Hills Demons | 2 | Sunny | Gill | Holroyd Parramatta Goannas | 1 |
| Brody | Crane | Holroyd Parramatta Goannas | 4 | Rawson | Kirkhope | UTS Bats | 3 | Rodney | Frost | East Coast Eagles | 2 | Tate | Meredith | UNSW/ES Bulldogs | 1 |
| Jackson | Okunbor | St George Dragons | 4 | Richard | Talbot | St George Dragons | 3 | Ryan | Nyberg | Sydney University | 2 | Taylor | Preece | St George Dragons | 1 |
| James | Gordon | East Coast Eagles | 4 | Riley | Orr | St George Dragons | 3 | Taigen | Dubbelde | Holroyd Parramatta Goannas | 2 | Thomas | Naghten | UNSW/ES Bulldogs | 1 |
| Jason | Clarke | Pennant Hills Demons | 4 | Robert | Stainforth | UTS Bats | 3 | Thomas | Zdrilic | East Coast Eagles | 2 | Tim | Wales | Pennant Hills Demons | 1 |
| Lachlan | Fleet | Macquarie University | 4 | Sam | Zikman | Pennant Hills Demons | 3 | Timothy | Cameron | Macquarie University | 2 | Tom | Nixon | UTS Bats | 1 |

KEALY MEDAL UNDER 19 DIVISION ONE BEST & FAIREST

| I | Lukas | De Vries | Pennant Hills Demons | 21 | Jarvis | Zochling | Manly Warringah Giants | 4 | Samuel | Reed | Sydney University | 3 | William | Combe | Sydney University | 2 |
|---|-----------|-------------------|---------------------------|----|----------|---------------|---------------------------|---|---------|-----------------|---------------------------|---|-----------|-----------------------|-------------------------|---|
| I | Ben | Davis | UNSW/ES Bulldogs | 19 | Joel | Walsh | East Coast Eagles | 4 | Steven | Nabaki | St George Dragons | 3 | William | Keough | Pennant Hills Demons | 2 |
| | Jordan | Rene | Pennant Hills Demons | 17 | Kuiam | Anu | St George Dragons | 4 | Timothy | Tegg | St George Dragons | 3 | Aiden | Cox | North Shore Bombers | 1 |
| (| Onur | Selvi | St George Dragons | 13 | Nicholas | Garrick | North Shore Bombers | 4 | Aaron | Parker | North Shore Bombers | 2 | Callum | O'Toole | South Coast Thunder | 1 |
| - | Jack | Patten | Pennant Hills Demons | 12 | William | Stratford | Sydney University | 4 | Angus | Hay | East Coast Eagles | 2 | Cody | Matthews | East Coast Eagles | 1 |
| | James | Bell | South Coast Thunder | 11 | Adam | Lawther | UNSW/ES Bulldogs | 3 | Brandon | Clark | Pennant Hills Demons | 2 | Daryn | Hansen | South Coast Thunder | 1 |
| I | Luke | Irvine | UNSW/ES Bulldogs | 11 | Angus | Baker | North Shore Bombers | 3 | Braydon | Greenwood | South Coast Thunder | 2 | Jack | Thompson- Gardener | South Coast Thunder | 1 |
| , | Alexander | Van Vliet | East Coast Eagles | 10 | Anthony | Treacy | North Shore Bombers | 3 | Brenden | Dimevski | St George Dragons | 2 | Jaiden | Browne | South Coast Thunder | 1 |
| I | Daniel | Leary | South Coast Thunder | 10 | Cambell | Johnston | UNSW/ES Bulldogs | 3 | Charles | Silvester | North Shore Bombers | 2 | Jayden | Hall | St George Dragons | 1 |
| ı | Matthew | Buskariol | North Shore Bombers | 10 | Darcy | Baron-Hay | North Shore Bombers | 3 | Clancy | Lambe | Manly Warringah Giants | 2 | Joshua | Rodman | East Coast Eagles | 1 |
| 9 | Sudket | Fraser- Krause | North Shore Bombers | 10 | David | Cantwell | Manly Warringah Giants | 3 | Connor | Owen- Auburn | Pennant Hills Demons | 2 | Justin | Dela-Cruz | East Coast Eagles | 1 |
| , | Abu | Bah | St George Dragons | 9 | Dylan | Sanderson | St George Dragons | 3 | Edward | Lewis | UNSW/ES Bulldogs | 2 | Lachlan | Addie | East Coast Eagles | 1 |
| (| Gregory | Burke | Manly Warringah Giants | 8 | Ethan | Harvey | North Shore Bombers | 3 | Harry | Rivers | Pennant Hills Demons | 2 | Luke | Vanzin | South Coast Thunder | 1 |
| , | Angus | Quail | North Shore Bombers | 7 | Glyn | Archer | Manly Warringah Giants | 3 | Isaac | Heath | East Coast Eagles | 2 | Marlon | Marquez | North Shore Bombers | 1 |
| I | Derrick | Visser | Pennant Hills Demons | 7 | Haim | Oziel | UNSW/ES Bulldogs | 3 | Jack | Field | Manly Warringah Giants | 2 | Matthew | Vile | Pennant Hills Demons | 1 |
| I | Dean | Meadows | Manly Warringah Giants | 6 | Harrison | Carr | North Shore Bombers | 3 | James | O'Leary | St George Dragons | 2 | Matthew | Preen | Pennant Hills Demons | 1 |
| ı | Kieran | Churchill | South Coast Thunder | 6 | Jack | Fitzgerald | Sydney University | 3 | Justin | Cann | UNSW/ES Bulldogs | 2 | Michael | Nettheim | Sydney University | 1 |
| I | Liam | Maze | St George Dragons | 6 | Jacob | Hennessy | South Coast Thunder | 3 | Lachlan | Behagg | Manly Warringah Giants | 2 | Mitchell | Wright | North Shore Bombers | 1 |
| 5 | Samuel | Clark | Sydney University | 6 | Jake | Bartholomaeus | UNSW/ES Bulldogs | 3 | Liam | Hoy | UNSW/ES Bulldogs | 2 | Oscar | Gibbins | Sydney University | 1 |
| ı | Ben | Knight | St George Dragons | 5 | Jeremy | Shumack | North Shore Bombers | 3 | Maine | Vidler | Pennant Hills Demons | 2 | Rowdy | Friend | Sydney University | 1 |
| I | Elijah | Burton | Manly Warringah Giants | 5 | Joey | Reinhard | UNSW/ES Bulldogs | 3 | Mathew | Griffiths | St George Dragons | 2 | Ryan | Jones | St George Dragons | 1 |
|] | Isaac | Pearson | Pennant Hills Demons | 5 | Kane | Latham | UNSW/ES Bulldogs | 3 | Nathan | Mace | Pennant Hills Demons | 2 | Samuel | Lewinson | UNSW/ES Bulldogs | 1 |
| (| Oliver | Wetzlar | Sydney University | 5 | Luke | Essenstam | South Coast Thunder | 3 | Oscar | Read | Sydney University | 2 | Sean | Stokoe | Sydney University | 1 |
| 5 | Samuel | Wilson | South Coast Thunder | 5 | Matthew | Wilson | North Shore Bombers | 3 | Patrick | O'Hara | Manly Warringah Giants | 2 | Sebastian | Fotea | Sydney University | 1 |
| , | Aidan | Russell | Pennant Hills Demons | 4 | Ned | Reinhard | UNSW/ES Bulldogs | 3 | Rory | McArthur | North Shore Bombers | 2 | Shannon | Randell | St George Dragons | 1 |
| (| Conor | Soffe | St George Dragons | 4 | Ned | Campbell | North Shore Bombers | 3 | Royce | Close | North Shore Bombers | 2 | Taylor | Preece | St George Dragons | 1 |
| I | Dale | Walker | North Shore Bombers | 4 | Nicholas | Bertino | Sydney University | 3 | Sean | Harlen | Manly Warringah Giants | 2 | William | Gowers | Sydney University | 1 |
| - | James | Loneragan | North Shore Bombers | 4 | Nicholas | Hey | Pennant Hills Demons | 3 | Timothy | Curtis | Manly Warringah Giants | 2 | | | | |
| - | Jared | Deep | UNSW/ES Bulldogs | 4 | Oscar | Bradburn | UNSW/ES Bulldogs | 3 | Vivek | Sainju | Sydney University | 2 | | | | |

SANDERS MEDAL DIVISION TWO BEST & FAIREST

| Benjamin | Mayer | Penrith Rams | 17 | Mitchell | Renehan | Penrith Rams | 4 | Alex | Van Veen | Blacktown Magic | 3 | Sam | Jackson | North Shore Bombers | 2 |
|----------|--------------------|----------------------------|----|----------|-------------------|----------------------------|---|------------------|-------------------|----------------------------|---|-------------|---------------|----------------------------|---|
| Shaun | Wicken | Moorebank Magpies | 15 | Blake | Pearce | Camden Cats | 4 | Matthew | Varjavandi | North Shore Bombers | 3 | Ben | Yakimov | Camden Cats | 2 |
| Joshua | Mann | Blacktown Magic | 14 | Tony | Gibson | Moorebank Magpies | 4 | Ryan | Hinson | Western Suburbs Magpies | 3 | Mbimbi | Mbimbi | Blacktown Magic | 1 |
| Josiah | Ayling | Camden Cats | 13 | Matt | Jetson | Moorebank Magpies | 3 | Matthew | Laffan | Penrith Rams | 3 | Nicholas | Croft | North Shore Bombers | 1 |
| Mark | Maher | Camden Cats | 12 | Mitchell | Grant | Manly Warringah Giants | 3 | James | Bottin- Noonan | Camden Cats | 3 | Shanan | Kershaw | Camden Cats | 1 |
| Callum | D'Souza | Manly Warringah Giants | 11 | Hamish | Sherwood | Western Suburbs Magpies | 3 | Ashlee | Azhar | Randwick City Saints | 2 | George | Garoufalis | Randwick City Saints | 1 |
| Daniel | Lim | Blacktown Magic | 11 | Aaron | Hill | Blacktown Magic | 3 | Ashley | Moeller | Blacktown Magic | 2 | Jeremy | Grant | Randwick City Saints | 1 |
| Nathan | Wright | Penrith Rams | 11 | Andrew | Wright | Manly Warringah Giants | 3 | Tim | Bransgrove | North Shore Bombers | 2 | Lachlan | Stewart | North Shore Bombers | 1 |
| Daniel | Balderston | Moorebank Magpies | 10 | Matt | Lecek | Camden Cats | 3 | Thomas | Harvey | North Shore Bombers | 2 | Benjamin | Akmens | Blacktown Magic | 1 |
| Matthew | Withers | Camden Cats | 8 | Paul | English | Western Suburbs Magpies | 3 | James | Broadbent | Camden Cats | 2 | Cameron | Gordon | Western Suburbs Magpies | 1 |
| Ethan | Barclay | Blacktown Magic | 8 | Tim | Baracz | Blacktown Magic | 3 | Sean | Goulding | Randwick City Saints | 2 | Marc | Dragicevic | Randwick City Saints | 1 |
| Matthew | Rawle | Manly Warringah Giants | 7 | Tom | Barrett | Western Suburbs Magpies | 3 | Dale | Walker | North Shore Bombers | 2 | Michael | Denton | Penrith Rams | 1 |
| Zac | Jardine | Randwick City Saints | 7 | Jake | Pianta | Penrith Rams | 3 | Victor | Musgrave | Camden Cats | 2 | Joseph | Saunders | Blacktown Magic | 1 |
| Caylan | Lyons | Moorebank Magpies | 7 | Daniel | Mcdonald | Penrith Rams | 3 | Adrian | Ireland | Randwick City Saints | 2 | Evan | Davis | North Shore Bombers | 1 |
| Shane | Doherty | Camden Cats | 6 | Nicholas | Garrick | North Shore Bombers | 3 | Kent | Weir | Blacktown Magic | 2 | Charles | Ferrier | North Shore Bombers | 1 |
| Robert | Bamford | Western Suburbs Magpies | 6 | Philip | Prior | Manly Warringah Giants | 3 | Adam | Green | Western Suburbs Magpies | 2 | George | Paneras | Penrith Rams | 1 |
| Matthew | Newson | Blacktown Magic | 6 | Jamie | O'Dell | North Shore Bombers | 3 | Ryan | Liddle | North Shore Bombers | 2 | Jakob | Vearing | Penrith Rams | 1 |
| Rhys | Horton | Moorebank Magpies | 5 | Alex | Jalloh | North Shore Bombers | 3 | Lachlan | Smith | Penrith Rams | 2 | David | Green | Western Suburbs Magpies | 1 |
| Andrew | Polkinghorne | Blacktown Magic | 5 | James | Newbury | Western Suburbs Magpies | 3 | Tristan | Smith | North Shore Bombers | 2 | Mitchell | Douglas | Manly Warringah Giants | 1 |
| Mitchell | Bell | Manly Warringah Giants | 5 | Benjamin | Sykes | North Shore Bombers | 3 | Mitchell Hugh | Sonogan | North Shore Bombers | 2 | Robert | Joannides | North Shore Bombers | 1 |
| Jason | Russell - Jones | North Shore Bombers | 5 | Andrew | Carey | Blacktown Magic | 3 | Adam | Sheldon | Moorebank Magpies | 2 | James | Dwyer | Penrith Rams | 1 |
| Jeffrey | Morgan | Moorebank Magpies | 5 | Ben | Hynes | Blacktown Magic | 3 | Daniel | Dickerson | Manly Warringah Giants | 2 | Joshua | Van Luenen | Camden Cats | 1 |
| Blake | Parker | Moorebank Magpies | 5 | Matthew | Whitlock | Randwick City Saints | 3 | Tom | McNamara | Penrith Rams | 2 | Jarryd | Polley | Western Suburbs Magpies | 1 |
| Andrew | Eurell | Western Suburbs Magpies | 4 | Sudket | Fraser- Krause | North Shore Bombers | 3 | Andrew | Pilat | Manly Warringah Giants | 2 | Robert | Hart | Manly Warringah Giants | 1 |
| Mitchall | Broadstock | Camden Cats | 4 | David | King | Randwick City Saints | 3 | Henry | Button | Blacktown Magic | 2 | Christopher | Murray | Camden Cats | 1 |
| Joel | Wheeler | Camden Cats | 4 | Charlie | Callander | North Shore Bombers | 3 | Ben | Collins | Manly Warringah Giants | 2 | Anthony | Johnson | North Shore Bombers | 1 |
| Blair | Oliver | Randwick City Saints | 4 | Thomas | Graham | Blacktown Magic | 3 | Hayden | Washington | Manly Warringah Giants | 2 | Joshua | Leys | Camden Cats | 1 |
| Ben | McGovern | Penrith Rams | 4 | Luke | Bodeker | Camden Cats | 3 | Jack | Lumsden | Manly Warringah Giants | 2 | Sam | Jackson | North Shore Bombers | 2 |

MCFARLANE MEDAL DIVISION THREE BEST & FAIREST

| Riordan | Lee | Sydney University | 23 | Thomas | Paavola | Gosford Wildcats | 4 | Sam | Rumball | UNSW/ES Bulldogs | 3 | Shaun | Silver | UTS Bats | 2 |
|------------|-----------------|-------------------------|----|----------|------------|-------------------------|---|---------------|-------------|-------------------------|---|-----------------|-----------|-------------------------|---|
| Matthew | Payne | Penrith Rams | 16 | Richard | Laing | Pennant Hills Demons | 4 | Edward | McConachy | UTS Bats | 3 | Patrick | Tegart | UTS Bats | 2 |
| Jared | Patira | East Coast Eagles | 13 | Peter | Lloyd | Sydney University | 4 | Guy | Kaufman | UTS Bats | 3 | James | Pedemont | Western Suburbs Magpies | 2 |
| Daniel | O'Connor | East Coast Eagles | 13 | Joseph | Byrnes | UNSW/ES Bulldogs | 4 | Hugh | Perks | UTS Bats | 3 | Christien | Specha | Western Suburbs Magpies | 2 |
| Richard | Fitzgerald | UTS Bats | 12 | Bradley | Wooten | UTS Bats | 4 | Mark | Rigby | UTS Bats | 3 | Lachlan | Bennetts | Balmain Tigers | 1 |
| Owen | Butcher | Nor-West Jets | 11 | Scott | Lear | Western Suburbs Magpies | 4 | Paul | Ritchie | Western Suburbs Magpies | 3 | Luke | Wilby | Balmain Tigers | 1 |
| Jarrod | Myers | Pennant Hills Demons | 11 | Bryson | Long | Balmain Tigers | 3 | Eid | Kassem | Western Suburbs Magpies | 3 | Ben | Carey | East Coast Eagles | 1 |
| Andrew | Eurell | Western Suburbs Magpies | 11 | Andrew | McDonald | Balmain Tigers | 3 | Grant | Richardson | Western Suburbs Magpies | 3 | Lewis | Whales | East Coast Eagles | 1 |
| Hamidullah | Mangal | Balmain Tigers | 9 | William | Dickinson | East Coast Eagles | 3 | Paul | Chachaty | Western Suburbs Magpies | 3 | Luke | Le Page | Gosford Wildcats | 1 |
| Tim | Physick | East Coast Eagles | 9 | Scott | Burkinshaw | Gosford Wildcats | 3 | Reece | Gillespie | Balmain Tigers | 2 | Adam | Tomsett | Gosford Wildcats | 1 |
| Lachlan | Eldridge | Nor-West Jets | 9 | Liam | Ghalayini | Gosford Wildcats | 3 | Colin | Brown | Balmain Tigers | 2 | Kyle | Clarke | Nor-West Jets | 1 |
| Daniel | Coughlin | Western Suburbs Magpies | 9 | Brent | Johnston | Nor-West Jets | 3 | Joshua | Wells | East Coast Eagles | 2 | Seb | Goldrick | Nor-West Jets | 1 |
| Daniel | Costa | Nor-West Jets | 8 | James | Clarke | Nor-West Jets | 3 | Sean | Hansen | Gosford Wildcats | 2 | Nick | Steffan | Nor-West Jets | 1 |
| Joshua | Anasis | Penrith Rams | 8 | Aaron | Bayne | Nor-West Jets | 3 | Damian | Tomsett | Gosford Wildcats | 2 | Jesse | Pinder | Nor-West Jets | 1 |
| Anthony | Baddock | East Coast Eagles | 7 | Thomas | Gerard | Pennant Hills Demons | 3 | Owen | Hickman | Nor-West Jets | 2 | Danny | Strange | Pennant Hills Demons | 1 |
| Tim | Eather | Gosford Wildcats | 7 | Jackson | Turner | Pennant Hills Demons | 3 | Hayden | Cole | Nor-West Jets | 2 | Harry | Angel | Pennant Hills Demons | 1 |
| Brayden | Wilson | Penrith Rams | 7 | Josh | Mott | Pennant Hills Demons | 3 | David | Gardner | Pennant Hills Demons | 2 | Darren | Boulet | Pennant Hills Demons | 1 |
| Thomas | King | Sydney University | 7 | Andrew | D'Archy | Pennant Hills Demons | 3 | Trent | Roddan | Pennant Hills Demons | 2 | Joshua | Wells | Pennant Hills Demons | 1 |
| Stephen | Hudson | Western Suburbs Magpies | 7 | Nicholas | de Gorter | Pennant Hills Demons | 3 | Michael | Brown | Penrith Rams | 2 | Fraser | Nixon | Pennant Hills Demons | 1 |
| Tom | Falkner | Balmain Tigers | 6 | Nathan | Breen | Pennant Hills Demons | 3 | Mitchell | Stevens | Penrith Rams | 2 | Daniel | Schroot | Penrith Rams | 1 |
| Nathan | Campbell | East Coast Eagles | 6 | Daniel | Fiedler | Pennant Hills Demons | 3 | Matthew | Purse | Penrith Rams | 2 | Benjamin | Robinson | Penrith Rams | 1 |
| Nathan | Rowley | Penrith Rams | 6 | Evan | Danilo | Pennant Hills Demons | 3 | Charles | Allworth | Sydney University | 2 | Patrick | Pope | Penrith Rams | 1 |
| Stephen | Lloyd | Sydney University | 6 | Ben | Katte | Penrith Rams | 3 | Brendon | Clendenning | Sydney University | 2 | Liam | Murphy | Penrith Rams | 1 |
| Harold | Sleigh | UTS Bats | 6 | Ed | Kirby | Penrith Rams | 3 | Rhys | Lawson | Sydney University | 2 | Ed | Turner | Sydney University | 1 |
| Nick | Whitehead | Balmain Tigers | 5 | Phillip | Aumann | Penrith Rams | 3 | Jack | Hollywood | Sydney University | 2 | Michael | Lloyd | Sydney University | 1 |
| Joel | Gray | Balmain Tigers | 5 | Martin | Pope | Penrith Rams | 3 | Michael | Carey | Sydney University | 2 | Mitchell Robert | Thompson | Sydney University | 1 |
| Tom | Hunt | Gosford Wildcats | 5 | Paul | Younan | Sydney University | 3 | Dylan | Beasley | UNSW/ES Bulldogs | 2 | Troy | Nicoll | UNSW/ES Bulldogs | 1 |
| Benjamin | Jennison | Nor-West Jets | 5 | Jack | Edwards | Sydney University | 3 | Yarran | Doherty | UNSW/ES Bulldogs | 2 | Liam | Gleeson | UNSW/ES Bulldogs | 1 |
| Gabriel | Robbie | Sydney University | 5 | Tom | Whitaker | Sydney University | 3 | Joshua | Martin | UNSW/ES Bulldogs | 2 | Gabe | Henderson | UTS Bats | 1 |
| Daran | Mahenthirarojah | UNSW/ES Bulldogs | 5 | Nicholas | Lloyd | Sydney University | 3 | Mark | Ayers | UTS Bats | 2 | Heath | Mitchell | UTS Bats | 1 |
| David | Backler | UNSW/ES Bulldogs | 5 | Roger | Jones | UNSW/ES Bulldogs | 3 | Sean | Flahive | UTS Bats | 2 | Ben | Nilsen | UTS Bats | 1 |
| Mark | Pennycuick | UTS Bats | 5 | Mitchell | Brown | UNSW/ES Bulldogs | 3 | Rodney Steven | Simpkin | UTS Bats | 2 | Simon | Blizzard | Western Suburbs Magpies | 1 |
| Andrew | Langford | UTS Bats | 5 | Jason | Morvan | UNSW/ES Bulldogs | 3 | Michael | Izhik | UTS Bats | 2 | Paul | English | Western Suburbs Magpies | 1 |
| Steven | Page | Western Suburbs Magpies | 5 | Chris | Peters | UNSW/ES Bulldogs | 3 | Nicholas | Ward | UTS Bats | 2 | Mark | Harris | Western Suburbs Magpies | 1 |
| James | Roberts | Balmain Tigers | 4 | Aaron | Bantoft | UNSW/ES Bulldogs | 3 | Mark | Bignell | UTS Bats | 2 | | | | |
| | | | | | | | | | | | | | | | |

ARMSTRONG MEDAL **DIVISION FOUR BEST & FAIREST**

| Penisimeni | Mahina | Campbelltown Blues | 27 | Tye | Jackson | Wollondilly Knights | 4 | Ben | Laid | Camden Cats | 2 | Anthony | Zakroczymski | Blacktown Magic | 1 |
|------------|-----------|----------------------------|----|-------------|---------------|----------------------------|---|----------|-------------|--|---|-------------|----------------|----------------------------|---|
| Jordan | Pidgeon | Holroyd Parramatta Goannas | 24 | Christopher | Wolfe | Wollondilly Knights | 4 | Jonathan | Wright | Camden Cats | 2 | Craig | Trewhella | Camden Cats | 1 |
| Cameron | Desmond | Campbelltown Blues | 17 | Benjamin | Linton | Blacktown Magic | 3 | Nathan | Rao | Camden Cats | 2 | Nicholas | Hills | Camden Cats | 1 |
| Micael | Fogarty | Sydney University | 12 | Jarrod | Van Veen | Blacktown Magic | 3 | Benjamin | Grasso | Camden Cats | 2 | Jamie | Page | Camden Cats | 1 |
| Russell | Andrews | Wollondilly Knights | 12 | Scott | Woods | Blacktown Magic | 3 | Nicholas | Laws | Camden Cats | 2 | Thomas | Vella | Camden Cats | 1 |
| Benjamin | Reid | Camden Cats | 11 | Michael | Kennedy | Camden Cats | 3 | Nathan | Smith | Campbelltown Blues | 2 | James | Merrick | Camden Cats | 1 |
| Scott | Coombes | Blacktown Magic | 10 | Mitchall | Broadstock | Camden Cats | 3 | Shane | Johnson | Campbelltown Blues | 2 | Nicholas | Wright | Campbelltown Blues | 1 |
| Jared | Mullaney | Camden Cats | 10 | Ben | Yakimov | Camden Cats | 3 | Paul | Green | Campbelltown Blues | 2 | Mark | O'Connor | Campbelltown Blues | 1 |
| Daniel | Hockey | Wollondilly Knights | 10 | Nicholas | Hudson | Campbelltown Blues | 3 | Grant | Crompton | Campbelltown Blues | 2 | Khyll | Davis-crowe | Holroyd Parramatta Goannas | 1 |
| Ryan | Ludowyke | Macquarie University | 9 | Andrew | Munns | Holroyd Parramatta Goannas | 3 | Luke | Cocks | Holroyd Parramatta | 2 | Timothy | Regan | Holroyd Parramatta Goannas | 1 |
| Alex | Fraser | Manly Warringah Giants | 9 | Sunny | Gill | Holroyd Parramatta Goannas | 3 | Benjamin | Rogers | Goannas Holroyd Parramatta Goannas | 2 | Luke | McLeod | Holroyd Parramatta Goannas | 1 |
| Luke | Maunder | Randwick City Saints | 9 | Adam | Byrne | Holroyd Parramatta Goannas | 3 | Troy | McMurrich | Macquarie University | 2 | Harrison | Spiteri | Holroyd Parramatta Goannas | 1 |
| Shaun | Paget | Wollondilly Knights | 9 | Grant | Webb | Holroyd Parramatta Goannas | 3 | Matthew | Chaplin | Macquarie University | 2 | Samuel | Shumack | Macquarie University | 1 |
| Chantha | Pal | Campbelltown Blues | 8 | Nathaniel | Edmondson | Macquarie University | 3 | Gavin | Nixon | Macquarie University | 2 | Alexander | Cooper | Macquarie University | 1 |
| Emile | Kerim | North Shore Bombers | 8 | James | Brackin | Macquarie University | 3 | Henry | St Hill | Macquarie University | 2 | Steven | Clayton | Macquarie University | 1 |
| Jason | Haddock | Wollondilly Knights | 8 | Brodie | Cooper | Macquarie University | 3 | Nathan | Jackson | Macquarie University | 2 | Daniel | Martin | Macquarie University | 1 |
| Alex | Van Veen | Blacktown Magic | 7 | Timothy | Cameron | Macquarie University | 3 | Dean | Knight | Manly Warringah Giants | 2 | Joshua | Cooper | Macquarie University | 1 |
| Todd | Makejev | Campbelltown Blues | 7 | Alexander | Benson | Macquarie University | 3 | Angus | Reid | Manly Warringah Giants | 2 | William | Ormonde | Manly Warringah Giants | 1 |
| Brad | Dean | Manly Warringah Giants | 7 | David | Munday | Macquarie University | 3 | Mitchell | Morgan | Manly Warringah Giants | 2 | Corey | Cutmore | Manly Warringah Giants | 1 |
| Jakeb | Utech | Sydney University | 7 | Peter | Le Breton | Macquarie University | 3 | Mark | Fitzpatrick | Moorebank Magpies | 2 | Ben | Collins | Manly Warringah Giants | 1 |
| Henry | Button | Blacktown Magic | 6 | Stewart | Thompson | Macquarie University | 3 | Ryan | Forrester | Moorebank Magpies | 2 | Andrew | Hurley | Manly Warringah Giants | 1 |
| Adam | Noyce | Camden Cats | 6 | Rhys | Baker | Manly Warringah Giants | 3 | Patrick | Ward | Moorebank Magpies | 2 | James | Stuart | Manly Warringah Giants | 1 |
| Chris | Lees | Camden Cats | 6 | Philip | Prior | Manly Warringah Giants | 3 | Scott | Bear | North Shore Bombers | 2 | Dermot | Flanagan | Manly Warringah Giants | 1 |
| Simon | McInerney | Macquarie University | 6 | Greg | Macken | Manly Warringah Giants | 3 | Addison | Hunter | North Shore Bombers | 2 | Daniel | Keane | Moorebank Magpies | 1 |
| Dane | Brookes | Manly Warringah Giants | 6 | Amos | Michael | Manly Warringah Giants | 3 | James | Course | Randwick City Saints | 2 | Jarrod | Lawrence | Moorebank Magpies | 1 |
| Brian | Jackson | North Shore Bombers | 6 | Zachariah | Russell | Moorebank Magpies | 3 | Mathew | Burke | Randwick City Saints | 2 | Mitch | Burton | Moorebank Magpies | 1 |
| Lachlan | Stewart | North Shore Bombers | 6 | Ben | Dooley | Moorebank Magpies | 3 | Matthew | Joy | Randwick City Saints | 2 | Ben | Alcock | North Shore Bombers | 1 |
| Rhys | Davis | Southern Power | 6 | Adam | Moore | Moorebank Magpies | 3 | Thomas | Edwards | Randwick City Saints | 2 | Dylan | Riebe | Randwick City Saints | 1 |
| Andre | Stamoulos | Wollondilly Knights | 6 | Andrew | Schubert | North Shore Bombers | 3 | Paul | Higginson | Randwick City Saints | 2 | Benjamin | Bittner | Randwick City Saints | 1 |
| Matthew | Ophof | Holroyd Parramatta Goannas | 5 | William | Clarke | North Shore Bombers | 3 | Tim | Walker | Randwick City Saints | 2 | Jacob | Rosenbrock | Randwick City Saints | 1 |
| James | Coburn | Macquarie University | 5 | Steven | Hirche | North Shore Bombers | 3 | Stares | Benjamin | Southern Power | 2 | Matthew | Cuthbert | Randwick City Saints | 1 |
| Ben | Kucharski | Macquarie University | 5 | Jake | Colman | North Shore Bombers | 3 | Barton | Lynch | Southern Power | 2 | Jeffrey | O'Sullivan | Southern Power | 1 |
| James | Bowman | Moorebank Magpies | 5 | Matthew | Whitlock | Randwick City Saints | 3 | Michael | Treloar | Southern Power | 2 | Dane | Walters | Southern Power | 1 |
| Matthew | Bell | North Shore Bombers | 5 | Matthew | Young | Southern Power | 3 | Simon | Ayling | Sydney University | 2 | Christopher | Guild | Southern Power | 1 |
| Mitchell | Herps | Sydney University | 5 | Brodie | White | Southern Power | 3 | Josh | Heazlewood | Sydney University | 2 | Neil | Phillis | Southern Power | 1 |
| Daniel | Armstrong | Blacktown Magic | 4 | Marshal | Cairnduff | Southern Power | 3 | Leighton | Roberts | Sydney University | 2 | Andrew | Bell | Southern Power | 1 |
| Connor | Moore | Blacktown Magic | 4 | Justin | Lucas | Southern Power | 3 | Rhys | Hamilton | Wollondilly Knights | 2 | Ryan | King-Thornburg | Southern Power | 1 |
| Rhys | Newham | Camden Cats | 4 | Thomas | Pope | Sydney University | 3 | James | Weston | Wollondilly Knights | 2 | Ryan | Fornasari | Southern Power | 1 |
| Timothy | Georgiou | Camden Cats | 4 | Nicholas | Lloyd | Sydney University | 3 | Timothy | Goddard | Wollondilly Knights | 2 | David | Soale | Sydney University | 1 |
| Luke | Pierce | Holroyd Parramatta Goannas | 4 | Maximillan | Wettenhall | Sydney University | 3 | Joshua | Young | Blacktown Magic | 1 | Rowan | Barnes | Sydney University | 1 |
| Thomas | Ellen | Macquarie University | 4 | Joel | Bottin-Noonan | Wollondilly Knights | 3 | Aaron | Hill | Blacktown Magic | 1 | Jordan | Sanders | Sydney University | 1 |
| Rhys | Vance | Southern Power | 4 | David | Wolfe | Wollondilly Knights | 3 | Lucas | Bendt | Blacktown Magic | 1 | Blair | McFarlane | Sydney University | 1 |
| Steven | Cliff | Southern Power | 4 | Daniel | Mcintyer | Blacktown Magic | 2 | Tristan | Carruthers | Blacktown Magic | 1 | Luke | Girgis | Sydney University | 1 |
| Ewan | Rankin | Sydney University | 4 | Jay | Roughley | Blacktown Magic | 2 | John | Lane | Blacktown Magic | 1 | | | | |
| Chas | Wilkinson | Sydney University | 4 | Matt | Lecek | Camden Cats | 2 | Hamish | Mulligan | Blacktown Magic | 1 | | | | |

APTED MEDAL DIVISION FIVE BEST & FAIREST

| Jake | Reid | UNSW/ES Bulldogs | 18 | Matt | Sutcliffe | Penrith Rams | 3 | Julio | Toledo | Balmain Tigers | 2 | Maxmilian | Friend | Balmain Tigers | 1 |
|-------------|-----------|---------------------------------|----|------------------|---------------|---------------------------------|---|-----------------|-----------------------|---------------------------------|---|-----------|-----------|-------------------------------|---|
| Timothy | O'Donnell | UNSW/ES Bulldogs | 11 | James | Webster | Balmain Tigers | 3 | Peter | Connaire | Balmain Tigers | 2 | Oliver | Li | UNSW/ES Bulldogs | 1 |
| Tayt | Corless | Penrith Rams | 10 | Jordan | Rene | Pennant Hills Demons | 3 | Mitchell | Kuhn | Balmain Tigers | 2 | Reuben | Pannu | Holroyd Parramatta | 1 |
| Mihir | Wagle | Holroyd Parramatta | 9 | Michael | Carey | Sydney University | 3 | Timothy | Lay | Sydney University | 2 | Ben | Gallagher | Goannas Holroyd Parramatta | 1 |
| Dane | Fysh | Goannas Penrith Rams | 9 | Jesse | Pinder | Nor-West Jets | 3 | Morris | Bryant | Randwick City Saints | 2 | Robert | Woolnough | Goannas Camden Cats | 1 |
| Carter | Mullins | Pennant Hills Demons | 8 | Matthew | Ophof | Holroyd Parramatta | 3 | Nathan | Bilbe | Pennant Hills Demons | 2 | Chas | Wilkinson | Sydney University | 1 |
| Jesse | Haurua | Holroyd Parramatta | 8 | Cameron | Farmer | Goannas Sydney University | 3 | Matthew | Cuthbert | Randwick City Saints | 2 | Ben | Power | Randwick City Saints | 1 |
| Jacob | Alsford | Goannas UTS Bats | 7 | Troy | Ottens | UTS Bats | 3 | Ting-Chen | Chang | Sydney University | 2 | Benjamin | Thomas | Nor-West Jets | 1 |
| Alexander | Koduah | Holroyd Parramatta | 7 | David | Clinch | Nor-West Jets | 3 | Justin | Hazelton | Sydney University | 2 | Vaughan | Carrol | Sydney University | 1 |
| Nicholas | Baglin | Goannas Pennant Hills Demons | 7 | Nathan | Breen | Pennant Hills Demons | 3 | James Thomas | Gerard | Pennant Hills Demons | 2 | Craig | Watson | Holroyd Parramatta | 1 |
| Dylan | Nelson | Penrith Rams | 6 | Liam | Gleeson | UNSW/ES Bulldogs | 3 | Joseph | Britton | Balmain Tigers | 2 | Liam | Jesson | Goannas Camden Cats | 1 |
| Michael | Baglin | Pennant Hills Demons | 6 | James | McDuie | UTS Bats | 3 | Khyl | Ward | Nor-West Jets | 2 | Greg | Hume | Pennant Hills Demons | 1 |
| Geoffrey | Cohen | UTS Bats | 6 | Benjamin | Robinson | Penrith Rams | 3 | Luke | Hayward | Sydney University | 2 | Grady | Tapping | Holroyd Parramatta | 1 |
| Micael | Fogarty | Sydney University | 6 | George | Harder | UTS Bats | 3 | Thomas | Abbott | Pennant Hills Demons | 2 | Adam | Newton | Goannas Nor-West Jets | 1 |
| Cillian | Stritch | UNSW/ES Bulldogs | 5 | Luke | Hedge | UNSW/ES Bulldogs | 3 | Miles | Cope- | UNSW/ES Bulldogs | 2 | Tony | Mance | Holroyd Parramatta | 1 |
| Matthew | Brophy | Nor-West Jets | 5 | Jay | Patel | Holroyd Parramatta | 3 | Musa | Summerfield Bakari | Nor-West Jets | 2 | Zackary | Coombs | Goannas Nor-West Jets | 1 |
| Thomas | Glynn | Camden Cats | 5 | Chris | Yard | Goannas Pennant Hills Demons | 3 | Michael | Blakemore | Randwick City Saints | 2 | Mark | Cullen | UNSW/ES Bulldogs | 1 |
| Benjamin | Green | UTS Bats | 5 | Brett | Jackson | Holroyd Parramatta | 3 | Paul | Love | Camden Cats | 2 | Isaac | Carrera | Moorebank Magpies | 1 |
| Ben | Laid | Camden Cats | 5 | Dee | Pabst | Goannas Randwick City Saints | 3 | Harrison | Spiteri | Holroyd Parramatta | 2 | Gregory | McGuiness | Camden Cats | 1 |
| John | Murtagh | Camden Cats | 5 | Christian | Triffitt | Penrith Rams | 3 | Adam | Tremellen | Goannas Randwick City Saints | 2 | Matthew | Warnock | UTS Bats | 1 |
| Anthony | _ | | 4 | | | | - | | | · | | | | | 1 |
| David | Coakley | Randwick City Saints | 4 | Thomas | Hurrell | UNSW/ES Bulldogs | 3 | Andrew | Emmerson | UTS Bats | 2 | Zane | Priest | Nor-West Jets | = |
| Donald | Ollington | Pennant Hills Demons | | Dean | Callaghan | Penrith Rams | 3 | James | Hedrick | UTS Bats | 2 | David | Elliot | Camden Cats | 1 |
| Phillip | Hare | Pennant Hills Demons | 4 | Todd | Thorn-Saville | UTS Bats | 3 | Ismail | Giles | Randwick City Saints | 2 | Mark | Wright | UNSW/ES Bulldogs | 1 |
| Ross | Donaldson | Penrith Rams | 4 | Edward | Taffa | UTS Bats | 3 | Spencer | Pascal | UTS Bats | 2 | Thomas | Greenwell | UTS Bats | 1 |
| Jeff | Hardman | Pennant Hills Demons | 4 | Alexander | Dawes | UNSW/ES Bulldogs | 3 | Michael | Morgan | Nor-West Jets | 2 | Dean | Hughey | UNSW/ES Bulldogs | 1 |
| John | Hook | UNSW/ES Bulldogs | 4 | Emmanuel | Papageorgiou | Penrith Rams | 3 | Maximillan | Wettenhall | Sydney University | 2 | Darren | Hartney | Penrith Rams | 1 |
| Dwayne | Marsh | Holroyd Parramatta Goannas | 3 | Rodney Steven | Simpkin | UTS Bats | 3 | James | Roberts | Balmain Tigers | 2 | Simon | Cake | Pennant Hills Demons | 1 |
| Joe | Rawlins | Camden Cats | 3 | Matthew | Hagias | UTS Bats | 3 | Thomas | Reynolds | UNSW/ES Bulldogs | 2 | Ted | Alexander | Randwick City Saints | 1 |
| Chris | Kyle | Nor-West Jets | 3 | Ben | Nilsen | UTS Bats | 3 | Scott | Braid | Nor-West Jets | 2 | Nicholas | Brunton | UTS Bats | 1 |
| Kristin | Carville | Holroyd Parramatta Goannas | 3 | Paul | Sherwood | Nor-West Jets | 3 | Scott | Walker | Sydney University | 2 | Edward | McConachy | UTS Bats | 1 |
| Scott | McGilvray | Camden Cats | 3 | Craig | Carrington | Balmain Tigers | 3 | Daniel | Lazarus | UTS Bats | 2 | Evan | Kerr | Sydney University | 1 |
| Shaun Peter | Ward | Penrith Rams | 3 | Hayden | Bee | Camden Cats | 2 | Andrew | Driscoll | UTS Bats | 2 | Douglas | Houston | UTS Bats | 1 |
| Lorenzo | Nevin | UTS Bats | 3 | Jono | Cazaly | Randwick City Saints | 2 | Jimmy | Levy | UTS Bats | 2 | Hary | Murdoch | Sydney University | 1 |
| Patrick | Brennan | Nor-West Jets | 3 | Joel | McMullan | Pennant Hills Demons | 2 | Nicholas | Laws | Camden Cats | 2 | Robert | Lay | Sydney University | 1 |
| James | Davey | Sydney University | 3 | Martin | Ingham | Nor-West Jets | 2 | Luke | Donoghue | Penrith Rams | 2 | Benjamin | Plug | Balmain Tigers | 1 |
| Thomas | Vella | Camden Cats | 3 | Matthew | Burn | Holroyd Parramatta | 2 | James | Pickett | UTS Bats | 2 | Shane | Riddle | Holroyd Parramatta | 1 |
| | | | - | | | Goannas | _ | | | | | 5 | radate | Goannas | - |
| Stephen | Smith | Holroyd Parramatta Goannas | 3 | Tom | Roberts | Penrith Rams | 2 | Ryman | White | Sydney University | 2 | | | | |

HART MEDAL UNDER 19 DIVISION TWO BEST & FAIREST

| Aidan | Bell | Western Suburbs Magpies | 11 | Nathaniel | Loveday | Penrith Rams | 3 | Benjamin | Zoppo | Western Suburbs Magpies | 2 |
|----------|------------|----------------------------|----|-----------|-----------------|----------------------------|---|----------|----------|----------------------------|---|
| Mitchell | Sapiatzer | Holroyd Parramatta Goannas | 10 | Joshua | Bloor | Southern Power | 3 | Samuel | Jennings | Western Suburbs Magpies | 2 |
| Reece | Morris | Holroyd Parramatta Goannas | 10 | Braydan | Pidgeon | Holroyd Parramatta Goannas | 3 | Joel | Upfill | Holroyd Parramatta Goannas | 2 |
| Thomas | Kannan | Western Suburbs Magpies | 10 | Campbell | Luscombe | Pennant Hills Demons | 3 | Isaac | Carrera | Moorebank Magpies | 2 |
| Martin | Faulkner | Moorebank Magpies | 10 | Charlie | Morgan | Balmain Tigers | 3 | Cian | Furlong | Pennant Hills Demons | 1 |
| Joshua | Bryant | Moorebank Magpies | 9 | Zachary | Pianta | Penrith Rams | 3 | Kurtis | Deans | Moorebank Magpies | 1 |
| Michael | Togher | Moorebank Magpies | 7 | Jack | Moore | Penrith Rams | 3 | Conor | McGee | Southern Power | 1 |
| Daniel | Tilio | Western Suburbs Magpies | 7 | Kaya | Bremner | Western Suburbs Magpies | 3 | Kayne | Quirk | Penrith Rams | 1 |
| Chom | Manut | Holroyd Parramatta Goannas | 6 | Oliver | Stofka | Pennant Hills Demons | 3 | Reuben | Pannu | Holroyd Parramatta Goannas | 1 |
| Mitchell | Bleesing | Holroyd Parramatta Goannas | 6 | Justin | Taylor | Holroyd Parramatta Goannas | 3 | Matthew | Preen | Pennant Hills Demons | 1 |
| Hayden | Landels | Holroyd Parramatta Goannas | 5 | Clayton | Gadd | Southern Power | 3 | Bryson | Long | Balmain Tigers | 1 |
| Jordan | Etto | Western Suburbs Magpies | 5 | Harrison | Tattersall | Southern Power | 2 | Josh | Kimpton | Balmain Tigers | 1 |
| Adam | Storey | Holroyd Parramatta Goannas | 5 | Anthony | Lombardo | Moorebank Magpies | 2 | Maxwell | Bragg | Penrith Rams | 1 |
| Adrian | Colautti | Pennant Hills Demons | 5 | Nicholas | Wright | Campbelltown Blues | 2 | Hayden | Wallis | Southern Power | 1 |
| Dom | Kannan | Western Suburbs Magpies | 5 | Michael | Papageorgiou | Penrith Rams | 2 | Joshua | Plain | Holroyd Parramatta Goannas | 1 |
| Scott | Brain | Pennant Hills Demons | 5 | Jack | Baldwin | Penrith Rams | 2 | Jack | Martyn | Moorebank Magpies | 1 |
| Brock | Westwood | Moorebank Magpies | 4 | Jake | Aubert | Holroyd Parramatta Goannas | 2 | Brendan | Jones | Moorebank Magpies | 1 |
| Jack | Bragg | Penrith Rams | 4 | Benjamin | Woollett | Pennant Hills Demons | 2 | Marcus | Gaffney | Penrith Rams | 1 |
| Hayden | Vandermeer | Pennant Hills Demons | 4 | David | Maher | Western Suburbs Magpies | 2 | Daniel | Newcombe | Holroyd Parramatta Goannas | 1 |
| Hayden | Ward | Southern Power | 3 | Callum | McEvoy - | Western Suburbs Magpies | 2 | Jackson | Preedy | Pennant Hills Demons | 1 |
| Benjamin | Plug | Balmain Tigers | 3 | Ryan | Grey Thomson | Southern Power | 2 | Luke | Culhane | Moorebank Magpies | 1 |
| Jacob | Field | Penrith Rams | 3 | Paddy | Taylor | Southern Power | 2 | Billy | Lambert | Balmain Tigers | 1 |
| Eric | Lahey | Moorebank Magpies | 3 | Tyrell | Charters | Southern Power | 2 | Cameron | McBrien | Pennant Hills Demons | 1 |
| Hayden | Reedy | Pennant Hills Demons | 3 | Alex | Phillips | Southern Power | 2 | Bailey | Miedler | Pennant Hills Demons | 1 |
| Stephen | Smith | Holroyd Parramatta Goannas | 3 | Patrick | Manthos | Western Suburbs Magpies | 2 | Luke | Mansour | Holroyd Parramatta Goannas | 1 |
| Lukas | De Vries | Pennant Hills Demons | 3 | James | Carroll | Pennant Hills Demons | 2 | Warren | Normoyle | Campbelltown Blues | 1 |
| Oscar | Glass | Penrith Rams | 3 | Connor | Moran | Western Suburbs Magpies | 2 | | | | |
| Thomas | Morgan | Penrith Rams | 3 | Dylan | Nelson | Penrith Rams | 2 | | | | |
| | | | | | | | | | | | |

MOSTYN MEDAL WOMEN'S DIVISION ONE

| Amanda | Farrugia | Macquarie University | 27 |
|-----------|---------------------|---------------------------|----|
| Lael | Kassem | Western Wolves | 16 |
| Codie | Briggs | Newtown Breakaways | 14 |
| Stephanie | Walker | Sydney University Bombers | 14 |
| Melissa | Freckelton | Western Wolves | 13 |
| Nicola | Barr | Sydney University Bombers | 13 |
| Alex | Schroder | Newtown Breakaways | 9 |
| Francesca | Hocking | Newtown Breakaways | 9 |
| Kyrsten | Winkley | Sydney University Bombers | 8 |
| Nicola | Vrachnas | UNSW/ES Stingrays | 7 |
| Jasmine | Smith | UNSW/ES Stingrays | 6 |
| Jennifer | Lew | Sydney University Bombers | 6 |
| Karen | Saavedra Ramirez | Southern Power | 6 |
| Madelane | Collier | UNSW/ES Stingrays | 6 |
| Aleisha | Chessell | Wollongong Saints | 5 |
| Cassandra | Lees | Newtown Breakaways | 5 |
| Catherine | Stanton | Wollongong Saints | 5 |
| Melita | Morriss | UNSW/ES Stingrays | 5 |
| Michaela | Ekman | Western Wolves | 5 |
| Alison | Parkin | Newtown Breakaways | 4 |
| Amy | Foo | Sydney University Bombers | 4 |
| Holly | Cogle | UNSW/ES Stingrays | 4 |
| Jacinda | Barclay | UNSW/ES Stingrays | 4 |
| Jesse | Wong | Macquarie University | 4 |
| | | | |

| Victoria | Lydon | Southern Power | 4 |
|----------|----------------------|---------------------------|---|
| Angela | Jornet | Newtown Breakaways | 3 |
| Emily | Gard | Newtown Breakaways | 3 |
| Emma | Mackay | UNSW/ES Stingrays | 3 |
| Jasmine | Fergus | Southern Power | 3 |
| Jemma | Still | UNSW/ES Stingrays | 3 |
| Kate | Lawson | Western Wolves | 3 |
| Kathryn | Hull | Southern Power | 3 |
| Megan | Andresen | Sydney University Bombers | 3 |
| Regan | Taylor | Wollongong Saints | 3 |
| Rheanna | Lotter | Southern Power | 3 |
| Sera | Kaukiono | Sydney University Bombers | 3 |
| Shelby | Koh | UNSW/ES Stingrays | 3 |
| Tracey | Farrugia | Newtown Breakaways | 3 |
| Alice | Wood | Sydney University Bombers | 2 |
| Amy | Kowski | Southern Power | 2 |
| Anna | Ruut | Newtown Breakaways | 2 |
| Barbara | Lynch | Macquarie University | 2 |
| Emma | Yuen | Sydney University Bombers | 2 |
| Jaiden | Preece- Forrester | Southern Power | 2 |
| Jennifer | Chan | UNSW/ES Stingrays | 2 |
| Jennifer | Stanton | Wollongong Saints | 2 |
| Kimberly | Chan | Wollongong Saints | 2 |
| Kristy | Sutcliffe | Macquarie University | 2 |
| | | | |

| Kristy | De Pellegrini | Southern Power | 2 |
|-----------|------------------|---------------------------|---|
| Laura | Russell | Wollongong Saints | 2 |
| Leanne | Kidd | Wollongong Saints | 2 |
| Libby | Sadler | Sydney University Bombers | 2 |
| Lisa | Wilson | Macquarie University | 2 |
| Luisa | Marzotto | UNSW/ES Stingrays | 2 |
| Melissa | Ciraolo | Southern Power | 2 |
| Steph | Foster | Newtown Breakaways | 2 |
| Belinda | Harrison | Western Wolves | 1 |
| Hannah | McIntosh | UNSW/ES Stingrays | 1 |
| Hayley | Warren | Newtown Breakaways | 1 |
| Hayley | Willis | Southern Power | 1 |
| Kira | Duroux | Macquarie University | 1 |
| Lindsay | Fortner | Western Wolves | 1 |
| Liz | Fassone | Macquarie University | 1 |
| Mai | Nguyen | UNSW/ES Stingrays | 1 |
| Margarita | Obien | Western Wolves | 1 |
| Nicole | Kriz | Western Wolves | 1 |
| Rowie | Morgan | Newtown Breakaways | 1 |
| Salome | Cerda- Vargas | Macquarie University | 1 |
| Shani | Lauf | UNSW/ES Stingrays | 1 |
| Sophie | Clarke | Sydney University Bombers | 1 |
| Steffanie | Lee | Macquarie University | 1 |
| Verna | Iles | Newtown Breakaways | 1 |

JAMES MEDAL WOMEN'S DIVISION TWO

| Nikki | Perrett | Penrith Ramettes | 17 | Tiarne | Kleyn | Blacktown Magic | 5 | Leanne | Mackenzie | UTS Shamrocks | 3 | Kerri | Allen | UTS Shamrocks | 1 |
|----------|-----------|---------------------------|----|-----------|------------------|--------------------------|---|-----------|------------------|---------------------------|---|-----------|------------|---------------------------|---|
| Tess | Mutton | Gosford Wildcats | 17 | Kayla | Badger | Penrith Ramettes | 5 | Rebekah | Leard | Blacktown Magic | 3 | Ashleigh | Carter | Manly Warringah Giants | 1 |
| Steph | Foster | Newtown Breakaways | 15 | Kate | Easthope | Penrith Ramettes | 4 | Alicia | Armitage | Manly Warringah Giants | 3 | Felicity | Geosits | Moorebank Magpies | 1 |
| Haneen | Zreika | Auburn Giants Women's | 14 | Jaimie | Mann | Blacktown Magic | 4 | Angela | Priftis | Auburn Giants Women's | 3 | Alyssa | Smith | Blacktown Magic | 1 |
| Simone | Freeman | Blacktown Magic | 14 | Luisa | Marzotto | UNSW/ES Stingrays | 4 | Jessica | Joslyn | Manly Warringah Giants | 3 | Grace | Fowler | Newtown Breakaways | 1 |
| Lara | Hilmi | UTS Shamrocks | 11 | Rayanne | Kenny | Auburn Giants Women's | 3 | Amna | Karra- Hassan | Auburn Giants Women's | 2 | Emily | Jones | Moorebank Magpies | 1 |
| Isabella | Rudolph | Manly Warringah Giants | 9 | Liali | Karra- Hassan | Auburn Giants Women's | 3 | Rebecca | McMahon | Gosford Wildcats | 2 | Antje | Bolz | Newtown Breakaways | 1 |
| Tully | McDonough | UTS Shamrocks | 9 | Hayat | Ajaj | Auburn Giants Women's | 3 | Zoe | Betar | UNSW/ES Stingrays | 2 | Shona | O'Loughlin | UTS Shamrocks | 1 |
| Gillian | Behan | UTS Shamrocks | 8 | Jessica | Tillack | Moorebank Magpies | 3 | Erin | Hodson | UNSW/ES Stingrays | 2 | Melissa | Stott | UNSW/ES Stingrays | 1 |
| Rheanna | Vehlow | Moorebank Magpies | 8 | Jessica | Purcell | Moorebank Magpies | 3 | Verna | Iles | Newtown Breakaways | 2 | Kirrily | Boyd | Auburn Giants Women's | 1 |
| Rachael | Lewis | Manly Warringah Giants | 8 | Amy | Hessell | Gosford Wildcats | 3 | Tiffany | Linay | Manly Warringah Giants | 2 | Melita | Morriss | UNSW/ES Stingrays | 1 |
| Renee | Tomkins | Penrith Ramettes | 8 | Shaymah | Fatfat | Auburn Giants Women's | 3 | Stephanie | Kostic | Penrith Ramettes | 2 | Rachael | Elcoate | Gosford Wildcats | 1 |
| Courtney | Corr | Blacktown Magic | 8 | Megan | Lawrence | Gosford Wildcats | 3 | Tiffany | Reardon | Penrith Ramettes | 2 | Tram | Nguyen | Newtown Breakaways | 1 |
| Mona | Issa | Auburn Giants Women's | 8 | Erin | McAlister | Moorebank Magpies | 3 | Amne | Issa | Auburn Giants Women's | 2 | Von | Eirlys | UTS Shamrocks | 1 |
| Justine | Vella | Penrith Ramettes | 7 | Morgan | Ross | Gosford Wildcats | 3 | Cassandra | Lees | Newtown Breakaways | 2 | Emma | Purcell | Moorebank Magpies | 1 |
| Angela | Beattie | Gosford Wildcats | 6 | Melissa | Brydon | Penrith Ramettes | 3 | Terri-Ann | Martin | Newtown Breakaways | 2 | Karen | Dalli | Gosford Wildcats | 1 |
| Hayley | Legg | Newtown Breakaways | 6 | Karina | Berry | Gosford Wildcats | 3 | Kim | Smallacombe | Gosford Wildcats | 2 | Rebecca | Leeds | Blacktown Magic | 1 |
| Holly | Graham | Manly Warringah Giants | 6 | Nicole | Roach | Newtown Breakaways | 3 | Chereta | Daylight | UTS Shamrocks | 2 | Christine | Kirby | Blacktown Magic | 1 |
| Emma | Treanor | UTS Shamrocks | 6 | Kelsie | Wright | UTS Shamrocks | 3 | Melissa | Khoury | UTS Shamrocks | 2 | Rhian | Howard | Manly Warringah Giants | 1 |
| Emily | Crookes | Gosford Wildcats | 6 | Jessie | Burnham | Penrith Ramettes | 3 | Kate | Lancaster | UNSW/ES Stingrays | 2 | Jessica | Paulic | Auburn Giants Women's | 1 |
| Ashlee | Weir | Blacktown Magic | 5 | Christine | Mc Cutcheon | UTS Shamrocks | 3 | Aisling | O'Donovan | UTS Shamrocks | 2 | | | | |
| Quincy | Dorans | Blacktown Magic | 5 | Mandy | Fung | Auburn Giants Women's | 3 | Alison | Parkes | Moorebank Magpies | 1 | | | | |

2015 COMPETITION LADDERS

AFL SYDNEY PREMIER DIVISION 2015

| | | Р | W | L | D | For | Ag | PC | Pts |
|---|-------------------------|----|----|----|---|------|------|--------|-----|
| 1 | East Coast Eagles | 16 | 15 | 1 | 0 | 2137 | 731 | 292.34 | 60 |
| 2 | Manly Warringah Giants | 16 | 13 | 3 | 0 | 1485 | 939 | 158.15 | 52 |
| 3 | Pennant Hills Demons | 16 | 12 | 3 | 1 | 1256 | 969 | 129.62 | 50 |
| 4 | St George Dragons | 16 | 10 | 6 | 0 | 1416 | 1426 | 99.30 | 40 |
| 5 | Sydney University | 16 | 7 | 8 | 1 | 1224 | 1205 | 101.58 | 30 |
| 6 | UTS Bats | 16 | 6 | 10 | 0 | 1127 | 1363 | 82.69 | 24 |
| 7 | Western Suburbs Magpies | 16 | 4 | 12 | 0 | 1037 | 1419 | 73.08 | 16 |
| 8 | North Shore Bombers | 16 | 3 | 13 | 0 | 940 | 1729 | 54.37 | 12 |
| 9 | UNSW/ES Bulldogs | 16 | 1 | 15 | 0 | 876 | 1717 | 51.02 | 4 |

AFL SYDNEY DIVISION ONE 2015

| | | Р | W | L | D | For | Ag | PC | PCWon |
|----|----------------------------|----|----|----|---|------|------|--------|-------|
| 1 | Balmain Tigers | 18 | 14 | 4 | 0 | 1421 | 1048 | 135.59 | 56 |
| 2 | UTS Bats | 18 | 14 | 4 | 0 | 1239 | 991 | 125.03 | 56 |
| 3 | Pennant Hills Demons | 18 | 12 | 6 | 0 | 1233 | 958 | 128.71 | 48 |
| 4 | Macquarie University | 18 | 11 | 7 | 0 | 1124 | 912 | 123.25 | 44 |
| 5 | Sydney University | 18 | 10 | 8 | 0 | 1119 | 882 | 126.87 | 40 |
| 6 | East Coast Eagles | 18 | 8 | 10 | 0 | 1038 | 1001 | 103.70 | 32 |
| 7 | St George Dragons | 18 | 8 | 10 | 0 | 1120 | 1114 | 100.54 | 32 |
| 8 | Southern Power | 18 | 8 | 10 | 0 | 1026 | 1174 | 87.39 | 32 |
| 9 | Holroyd Parramatta Goannas | 18 | 5 | 13 | 0 | 1022 | 1386 | 73.74 | 20 |
| 10 | UNSW/ES Bulldogs | 18 | 0 | 18 | 0 | 773 | 1649 | 46.88 | 0 |

AFL SYDNEY UNDER 19 DIVISION ONE 2015

| | | Р | W | L | D | For | Ag | PC | PCWon |
|---|------------------------|----|----|----|---|-----|------|------|--------|
| 1 | Pennant Hills Demons | 18 | 16 | 2 | 0 | 0 | 1372 | 687 | 199.71 |
| 2 | UNSW/ES Bulldogs | 18 | 13 | 4 | 1 | 0 | 1432 | 995 | 143.92 |
| 3 | North Shore Bombers | 18 | 13 | 5 | 0 | 0 | 1389 | 817 | 170.01 |
| 4 | St George Dragons | 18 | 10 | 8 | 0 | 0 | 1200 | 1016 | 118.11 |
| 5 | Sydney University | 18 | 5 | 11 | 2 | 0 | 1016 | 1306 | 77.79 |
| 6 | Manly Warringah Giants | 18 | 6 | 12 | 0 | 0 | 965 | 1347 | 71.64 |
| 7 | South Coast Thunder | 18 | 5 | 13 | 0 | 0 | 952 | 1251 | 76.10 |
| 8 | East Coast Eagles | 18 | 2 | 15 | 1 | 0 | 695 | 1602 | 43.38 |

AFL SYDNEY DIVISION TWO 2015

| | | Р | W | L | D | For | Ag | PC | Pts |
|---|-------------------------|----|----|----|---|-----|------|------|--------|
| 1 | Camden Cats | 17 | 15 | 2 | 0 | 0 | 1363 | 769 | 177.24 |
| 2 | Blacktown Magic | 17 | 12 | 5 | 0 | 0 | 1320 | 947 | 139.39 |
| 3 | Manly Warringah Giants | 16 | 10 | 6 | 0 | 0 | 905 | 862 | 104.99 |
| 4 | Moorebank Magpies | 17 | 9 | 8 | 0 | 0 | 1114 | 1104 | 100.91 |
| 5 | Penrith Rams | 16 | 6 | 10 | 0 | 0 | 1095 | 1011 | 108.31 |
| 6 | North Shore Bombers | 17 | 6 | 11 | 0 | 0 | 940 | 1195 | 78.66 |
| 7 | Western Suburbs Magpies | 16 | 5 | 11 | 0 | 0 | 817 | 1219 | 67.02 |
| 8 | Randwick City Saints | 16 | 3 | 13 | 0 | 0 | 840 | 1287 | 65.27 |

AFL SYDNEY DIVISION THREE 2015

| | | Р | W | L | D | For | Ag | PC | PCWon |
|----|-------------------------|----|----|----|---|-----|----|----|-------|
| 1 | UTS Bats | 16 | 14 | 2 | 0 | 0 | 0 | 0 | 1583 |
| 2 | Sydney University | 17 | 14 | 3 | 0 | 0 | 0 | 0 | 1497 |
| 3 | Penrith Rams | 17 | 11 | 6 | 0 | 0 | 0 | 0 | 1365 |
| 4 | Pennant Hills Demons | 18 | 10 | 8 | 0 | 0 | 1 | 0 | 1285 |
| 5 | Western Suburbs Magpies | 18 | 10 | 8 | 0 | 0 | 0 | 1 | 1112 |
| 6 | East Coast Eagles | 18 | 8 | 10 | 0 | 0 | 0 | 0 | 1125 |
| 7 | Nor-West Jets | 18 | 7 | 11 | 0 | 0 | 0 | 0 | 1033 |
| 8 | Balmain Tigers | 17 | 6 | 11 | 0 | 0 | 0 | 0 | 888 |
| 9 | Gosford Wildcats | 16 | 3 | 13 | 0 | 0 | 0 | 0 | 853 |
| 10 | UNSW/ES Bulldogs | 17 | 3 | 14 | 0 | 0 | 0 | 0 | 876 |

AFL SYDNEY UNDER 19 DIVISION TWO 2015

| | | Р | W | L | FF | | For | Ag | PC | PCWon |
|---|----------------------------|----|----|----|----|----|------|------|--------|-------|
| 1 | Holroyd Parramatta Goannas | 17 | 15 | 2 | 4 | 0 | 1765 | 428 | 412.38 | 88.24 |
| 2 | Western Suburbs Magpies | 16 | 13 | 3 | 4 | 0 | 1458 | 727 | 200.55 | 81.25 |
| 3 | Penrith Rams | 16 | 11 | 5 | 5 | 0 | 1252 | 658 | 190.27 | 68.75 |
| 4 | Moorebank Magpies | 16 | 9 | 7 | 1 | 1 | 891 | 1090 | 81.74 | 56.25 |
| 5 | Southern Power | 16 | 5 | 11 | 2 | 3 | 747 | 1169 | 63.90 | 31.25 |
| 6 | Pennant Hills Demons | 16 | 5 | 11 | 1 | 2 | 692 | 1214 | 57.00 | 31.25 |
| 7 | Campbelltown Blues | 16 | 0 | 16 | 0 | 11 | 204 | 1466 | 13.92 | 0.00 |

AFL SYDNEY DIVISION FOUR 2015

| | | Р | w | L | D | For | Ag | PC | Pts |
|----|----------------------------|----|----|----|---|-----|------|------|--------|
| 1 | Macquarie University | 17 | 13 | 4 | 0 | 0 | 1326 | 642 | 206.54 |
| 2 | Holroyd Parramatta Goannas | 16 | 12 | 4 | 0 | 0 | 1244 | 786 | 158.27 |
| 3 | Wollondilly Knights | 17 | 11 | 6 | 0 | 0 | 1171 | 897 | 130.55 |
| 4 | Manly Warringah Giants | 16 | 10 | 6 | 0 | 0 | 1118 | 948 | 117.93 |
| 5 | Campbelltown Blues | 18 | 11 | 7 | 0 | 0 | 1287 | 856 | 150.35 |
| 6 | Camden Cats | 18 | 11 | 7 | 0 | 0 | 1298 | 1024 | 126.76 |
| 7 | Sydney University | 17 | 10 | 7 | 0 | 0 | 1189 | 1096 | 108.49 |
| 8 | North Shore Bombers | 17 | 8 | 9 | 0 | 0 | 981 | 1124 | 87.28 |
| 9 | Blacktown Magic | 18 | 6 | 11 | 1 | 0 | 1035 | 1235 | 83.81 |
| 10 | Southern Power | 18 | 6 | 12 | 0 | 0 | 906 | 1170 | 77.44 |
| 11 | Randwick City Saints | 17 | 2 | 14 | 1 | 0 | 758 | 1347 | 56.27 |
| 12 | Moorebank Magpies | 17 | 2 | 15 | 0 | 0 | 570 | 1758 | 32.42 |

AFL SYDNEY DIVISION FIVE 2015

| | | Р | W | L | D | For | Ag | PC | Pts |
|----|----------------------------|----|----|----|---|-----|------|------|--------|
| 1 | UTS Bats | 13 | 12 | 1 | 0 | 2 | 1573 | 316 | 497.78 |
| 2 | Penrith Rams | 14 | 12 | 2 | 0 | 1 | 1209 | 617 | 195.95 |
| 3 | UNSW/ES Bulldogs | 14 | 11 | 3 | 0 | 2 | 1271 | 624 | 203.69 |
| 4 | Holroyd Parramatta Goannas | 16 | 11 | 5 | 0 | 0 | 1279 | 852 | 150.12 |
| 5 | Pennant Hills Demons | 15 | 9 | 6 | 0 | 1 | 1190 | 838 | 142.00 |
| 6 | Nor-West Jets | 14 | 6 | 8 | 0 | 2 | 916 | 900 | 101.78 |
| 7 | Sydney University | 15 | 6 | 9 | 0 | 1 | 1018 | 1078 | 94.43 |
| 8 | Camden Cats | 15 | 4 | 11 | 0 | 0 | 664 | 1252 | 53.04 |
| 9 | Randwick City Saints | 15 | 3 | 12 | 0 | 0 | 567 | 1299 | 43.65 |
| 10 | Balmain Tigers | 15 | 1 | 14 | 0 | 1 | 418 | 1954 | 21.39 |

AFL SYDNEY WOMEN'S DIVSION ONE 2015

| | | Р | W | L | D | FF | FA | For | Ag | PC | Pts |
|---|---------------------------|----|----|----|---|----|----|------|------|--------|-------|
| 1 | Sydney University Bombers | 13 | 11 | 2 | 0 | 0 | 0 | 767 | 295 | 260.00 | 84.62 |
| 2 | Newtown Breakaways | 15 | 12 | 3 | 0 | 0 | 0 | 1128 | 405 | 278.52 | 80.00 |
| 3 | UNSW/ES Stingrays | 14 | 10 | 4 | 0 | 0 | 0 | 773 | 395 | 195.70 | 71.43 |
| 4 | Western Wolves | 14 | 8 | 6 | 0 | 1 | 0 | 653 | 432 | 151.16 | 57.14 |
| 5 | Macquarie University | 15 | 5 | 10 | 0 | 0 | 0 | 462 | 725 | 63.72 | 33.33 |
| 6 | Southern Power | 15 | 3 | 12 | 0 | 0 | 0 | 317 | 1061 | 29.88 | 20.00 |
| 7 | Wollongong Saints | 14 | 1 | 13 | 0 | 0 | 1 | 196 | 983 | 19.94 | 7.14 |

AFL SYDNEY WOMEN'S DIVSION TWO 2015

| | | Р | W | L | D | FF | FA | For | Ag | PC | Pts |
|---|------------------------|----|----|----|---|----|----|-----|------|--------|-------|
| 1 | Gosford Wildcats | 12 | 9 | 3 | 0 | 0 | 0 | 770 | 212 | 363.21 | 75.00 |
| 2 | Auburn Giants Women's | 14 | 10 | 4 | 0 | 0 | 0 | 648 | 325 | 199.38 | 71.43 |
| 3 | UTS Shamrocks | 13 | 9 | 4 | 0 | 0 | 0 | 700 | 259 | 270.27 | 69.23 |
| 4 | Penrith Ramettes | 13 | 9 | 4 | 0 | 0 | 0 | 778 | 360 | 216.11 | 69.23 |
| 5 | Blacktown Magic | 13 | 9 | 4 | 0 | 1 | 0 | 720 | 357 | 201.68 | 69.23 |
| 6 | Manly Warringah Giants | 13 | 7 | 6 | 0 | 1 | 0 | 567 | 424 | 133.73 | 53.85 |
| 7 | Newtown Breakaways | 13 | 3 | 10 | 0 | 0 | 0 | 289 | 820 | 35.24 | 23.08 |
| 8 | Moorebank Magpies | 13 | 2 | 11 | 0 | 0 | 1 | 201 | 1058 | 19.00 | 15.38 |
| 9 | UNSW/ES Stingrays | 14 | 1 | 13 | 0 | 0 | 1 | 162 | 1020 | 15.88 | 7.14 |

FROM THE VAULT PREMIER DIVISION SENIORS

| Grand F | inal | PREMIER DIVISI | ON SEN | IUKS | |
|----------|-------------------|----------------|--------------|--------------------|----------|
| 2006 | Pennant Hills | 5.20.50 | def. | East Coast Eagles | 7.6.48 |
| 2007 | North Shore | 12.15.87 | def. | St George | 9.12.66 |
| 2008 | Pennant Hills | 20.12.132 | def. | East Coast Eagles | 3.10.28 |
| 2009 | East Coast Eagles | 22.12.144 | def. | UNSW/ES | 13.12.90 |
| 2010 | East Coast Eagles | 13.9.87 | def. | Sydney University | 10.10.70 |
| 2010 | East Coast Eagles | 17.12.114 | def. | Balmain | 10.11.74 |
| 2012 | UNSW/ES | 13.11.89 | def. | Balmain | 7.5.47 |
| 2012 | Manly-Warringah | 11.14.80 | def. | Pennant Hills | 11.6.72 |
| 2013 | Manly Warringah | 8.20.68 | der. def. | Pennant Hills | 2.10.22 |
| 2015 | Pennant Hills | 14.5.89 | def. | East Coast | 7.12.54 |
| | | 14.5.05 | uei. | Lasi Goasi | 7.12.54 |
| | nary Final | 40 44 400 | عام ا | Mastana Culturales | 0.0.40 |
| 2006 | Pennant Hills | 19.14.128 | def. | Western Suburbs | 6.6.42 |
| 2007 | North Shore | 18.13.121 | def. | Pennant Hills | 11.10.76 |
| 2008 | East Coast Eagles | 18.14.122 | def. | UNSW/ES | 11.11.77 |
| 2009 | UNSW/ES | 12.7.79 | def. | Western Suburbs | 9.11.65 |
| 2010 | East Coast Eagles | 16.10.106 | def. | Western Suburbs | 6.15.51 |
| 2011 | Balmain | 13.7.85 | def. | Sydney University | 12.10.82 |
| 2012 | Balmain | 12.11.83 | def. | Pennant Hills | 10.14.74 |
| 2013 | Pennant Hills | 15.13.103 | def. | St George | 12.10.82 |
| 2014 | Pennant Hills | 7.14.56 | def. | St George | 3.9.27 |
| 2015 | Pennant Hills | 12.17.89 | def | St George | 13.8.86 |
| | Semi Final | | | | |
| 2006 | East Coast Eagles | 11.14.80 | def. | Western Suburbs | 7.7.49 |
| 2007 | St George | 14.8.92 | def. | Pennant Hills | 8.10.58 |
| 2008 | Pennant Hills | 9.13.67 | def. | UNSW/ES | 5.9.39 |
| 2009 | East Coast Eagles | 17.18.120 | def. | Western Suburbs | 10.6.66 |
| 2010 | Sydney University | 14.10.94 | def. | Western Suburbs | 12.9.81 |
| 2011 | East Coast Eagles | 11.12.78 | def. | Balmain | 7.18.60 |
| 2012 | UNSW/ES | 11.9.75 | def. | Pennant Hills | 10.10.70 |
| 2013 | Manly-Warringah | 11.19.85 | def. | St George | 10.7.67 |
| 2014 | Manly Warringah | 3.15.33 | def. | Pennant Hills | 4.6.30 |
| 2015 | East Coast | 9.9.63 | def | Pennant Hills | 7.9.51 |
| | mi Final | | | | |
| 2006 | Pennant Hills | 19.12.126 | def. | St George | 10.9.69 |
| 2007 | North Shore | 18.25.133 | def. | Campbelltown | 10.6.66 |
| 2008 | East Coast Eagles | 18.12.120 | def. | St George | 8.7.55 |
| 2009 | UNSW/ES | 11.13.79 | def. | Pennant Hills | 7.17.59 |
| 2010 | East Coast Eagles | 12.5.77 | def. | Pennant Hills | 10.12.72 |
| 2011 | Sydney University | 24.11.155 | def. | North Shore | 10.4.64 |
| 2012 | Balmain | 14.10.94 | def. | North Shore | 10.14.74 |
| 2013 | Pennant Hills | 14.12.96 | def. | North Shore | 14.6.90 |
| 2014 | St George | 13.11.89 | def. | Sydney University | 10.8.68 |
| 2015 | St George | 17.9.111 | def | Manly Warringah | 9.12.66 |
| Qualifyi | ng Final | | | | |
| 2010 | Western Suburbs | 15.11.101 | def. | East Coast Eagles | 10.10.70 |
| 2011 | Balmain | 14.8.92 | def. | Sydney University | 10.12.72 |
| 2012 | Pennant Hills | 13.15.93 | def. | North Shore | 9.7.61 |
| 2013 | St George | 14.10.94 | def. | North Shore | 8.11.59 |
| 2014 | Pennant Hills | 11.11.77 | def. | St George | 9.12.72 |
| 2015 | Pennant Hills | 7.11.53 | def | Manly Warringah | 4.11.35 |
| Fliming | tion Final | | | | |
| 2010 | Pennant Hills | 12.8.80 | def. | North Shore | 8.15.63 |
| 2010 | North Shore | 17.10.112 | der. def. | Pennant Hills | 8.8.56 |
| 2012 | Balmain | 16.11.107 | def. | St George | 14.9.93 |
| | | | | - | |
| 2013 | Pennant Hills | 17.18.120 | def. | UNSW/ES | 7.7.49 |
| 2014 | Sydney University | 13.10.88 | def. | Western Suburbs | 6.7.43 |
| 2015 | St George | 9.9.63 | def | Sydney University | 8.11.59 |
| | | | | | |

2015 AFL SYDNEY HOME & AWAY RESULTS

PREMIER DIVISION

| Round 1 - 10/04/2015 | | | | | |
|------------------------|-------------|----------|-------------------------|-------|------|
| UTS Bats | 16.13 (109) | defeated | UNSW/ES Bulldogs | 6.5 | (41) |
| Round 1 - 11/04/2015 | . , | | - | | ` , |
| Manly Warringah Giants | 14.14 (98) | defeated | East Coast Eagles | 15.5 | (95) |
| North Shore Bombers | 10.15 (75) | defeated | Western Suburbs Magpies | 10.9 | (69) |
| Pennant Hills Demons | 16.9 (105) | defeated | St George Dragons | 11.10 | (76) |
| | | | | | |
| Round 2 - 18/04/2015 | | | | | |
| East Coast Eagles | 20.14 (134) | defeated | Western Suburbs Magpies | 7.4 | (46) |
| Pennant Hills Demons | 9.14 (68) | defeated | Manly Warringah Giants | 9.7 | (61) |
| UNSW/ES Bulldogs | 19.16 (130) | defeated | North Shore Bombers | 9.9 | (63) |
| St George Dragons | 17.9 (111) | defeated | Sydney University | 14.11 | (95) |
| Round 3 - 25/04/2015 | | | | | |
| Manly Warringah Giants | 21.14 (140) | defeated | UNSW/ES Bulldogs | 4.7 | (31) |
| Pennant Hills Demons | 15.10 (100) | defeated | Western Suburbs Magpies | 6.6 | (42) |
| Sydney University | 12.11 (83) | defeated | North Shore Bombers | 6.12 | (48) |
| Round 3 - 26/04/2015 | | | | | |
| East Coast Eagles | 21.17 (143) | defeated | UTS Bats | 3.3 | (21) |
| Round 4 - 02/05/2015 | | | | | |
| Manly Warringah Giants | 10.10 (70) | defeated | North Shore Bombers | 1.3 | (9) |
| St George Dragons | 12.10 (82) | defeated | UNSW/ES Bulldogs | 9.12 | (66) |
| East Coast Eagles | 7.8 (50) | defeated | Pennant Hills Demons | 3.4 | (22) |
| Sydney University | 8.10 (58) | defeated | UTS Bats | 7.9 | (51) |
| Round 5 - 09/05/2015 | | | | | |
| East Coast Eagles | 23.21 (159) | defeated | St George Dragons | 5.10 | (40) |
| Pennant Hills Demons | 7.16 (58) | defeated | UNSW/ES Bulldogs | 3.9 | (27) |
| Manly Warringah Giants | 17.9 (111) | defeated | UTS Bats | 12.6 | (78) |
| Sydney University | 17.16 (118) | defeated | Western Suburbs Magpies | 4.12 | (36) |
| Round 6 - 16/05/2015 | | | | | |
| East Coast Eagles | 20.21 (141) | defeated | North Shore Bombers | 4.1 | (25) |
| Manly Warringah Giants | 13.12 (90) | defeated | St George Dragons | 7.4 | (46) |
| Pennant Hills Demons | , , | | | | , , |
| | 7.9 (51) | | Sydney University | 7.9 | (51) |
| UTS Bats | 7.7 (49) | defeated | Western Suburbs Magpies | 4.11 | (35) |

| Round 7 - 23/05/2015 | | | | |
|-------------------------|--------------|----------------|----------------------|------------|
| Pennant Hills Demons | 13.6 (84) | defeated UTS | Bats | 8.12 (60) |
| Manly Warringah Giants | 15.11 (101) | | ney University | 6.10 (46) |
| St George Dragons | 19.15 (129) | • | h Shore Bombers | 12.11 (83) |
| Round 7 - 24/05/2015 | , | | | , |
| Western Suburbs Magpies | 9.18 (72) | defeated UNS | W/ES Bulldogs | 7.7 (49) |
| D 10 40/00/0045 | | | | |
| Round 8 - 13/06/2015 | 10.11 (00) | 1.6 | Б., | 10.0 (01) |
| St George Dragons | 12.11 (83) | defeated UTS | | 12.9 (81) |
| Manly Warringah Giants | 17.14 (116) | | tern Suburbs Magpies | 6.5 (41) |
| East Coast Eagles | 16.14 (110) | defeated Sydn | ney University | 5.9 (39) |
| Round 8 - 14/06/2015 | | | | |
| North Shore Bombers | 16.6 (102) | defeated UNS | W/ES Bulldogs | 15.8 (98) |
| Round 9 - 20/06/2015 | | | | |
| East Coast Eagles | 25.15 (165) | defeated UNS | W/ES Bulldogs | 5.4 (34) |
| Pennant Hills Demons | 12.9 (81) | defeated West | tern Suburbs Magpies | 9.7 (61) |
| North Shore Bombers | 15.7 (97) | defeated UTS | Bats | 7.9 (51) |
| St George Dragons | 13.12 (90) | defeated Sydn | ney University | 9.11 (65) |
| | | | | |
| Round 10 - 27/06/2015 | | | | |
| St George Dragons | 14.7 (91) | defeated West | tern Suburbs Magpies | 12.17 (89) |
| East Coast Eagles | 15.11 (101) | defeated Mani | ly Warringah Giants | 7.14 (56) |
| Pennant Hills Demons | 12.9 (81) | defeated North | h Shore Bombers | 9.11 (65) |
| Sydney University | 23.10 (148) | defeated UNS | W/ES Bulldogs | 10.4 (64) |
| Round 11 - 04/07/2015 | | | | |
| East Coast Eagles | 15.13 (103) | defeated Penn | nant Hills Demons | 5.12 (42) |
| Sydney University | 13.9 (87) | defeated West | tern Suburbs Magpies | 9.10 (64) |
| UTS Bats | 16.8 (104) | defeated UNS | W/ES Bulldogs | 11.10 (76) |
| Manly Warringah Giants | 15.10 (100) | defeated North | h Shore Bombers | 10.7 (67) |
| Round 12 - 11/07/2015 | | | | |
| Western Suburbs Magpies | 15.14 (104) | defeated UTS | Bats | 10.11 (71) |
| East Coast Eagles | 19.11 (125) | defeated St Ge | eorge Dragons | 12.7 (79) |
| Pennant Hills Demons | 10.11 (71) | defeated Manl | ly Warringah Giants | 9.11 (65) |
| Sydney University | 14.9 (93) | | h Shore Bombers | 7.8 (50) |
| , , | 、 · / | | | · -/ |
| Round 13 - 18/07/2015 | | | | |
| East Coast Eagles | 26.10 (166) | defeated West | tern Suburbs Magpies | 3.4 (22) |
| Round 13 - 19/07/2015 | | | | |

| | | | | AFL Sydney 2015 Annual Report |
|-------------------------|------------|-------------|-------------------------|----------------------------------|
| St George Dragons | 13.10 (88 |) defeated | UNSW/ES Bulldogs | 4.10 (34) |
| Pennant Hills Demons | 13.13 (91 |) defeated | Sydney University | 7.9 (51) |
| Round 14 - 25/07/2015 | | | | |
| East Coast Eagles | 21.21 (147 | 7) defeated | UTS Bats | 11.9 (75) |
| Manly Warringah Giants | 17.20 (122 | 2) defeated | St George Dragons | 7.7 (49) |
| Pennant Hills Demons | 8.18 (66) | defeated | UNSW/ES Bulldogs | 5.9 (39) |
| Round 14 - 26/07/2015 | | | | |
| Western Suburbs Magpies | 14.16 (100 | O) defeated | North Shore Bombers | 6.8 (44) |
| Round 13 - 01/08/2015 | | | | |
| Manly Warringah Giants | 8.12 (60) | defeated | UTS Bats | 8.7 (55) |
| | | | | |
| Round 15 - 08/08/2015 | | | | |
| Manly Warringah Giants | 11.9 (75) | defeated | Sydney University | 8.8 (56) |
| Pennant Hills Demons | 14.12 (96 |) defeated | St George Dragons | 14.7 (91) |
| East Coast Eagles | 26.18 (174 | 4) defeated | UNSW/ES Bulldogs | 5.7 (37) |
| UTS Bats | 8.17 (65) | defeated | North Shore Bombers | 7.8 (50) |
| Round 16 - 15/08/2015 | | | | |
| East Coast Eagles | 17.8 (110) | defeated | Sydney University | 4.11 (35) |
| St George Dragons | 22.13 (14 | 5) defeated | North Shore Bombers | 8.10 (58) |
| UTS Bats | 12.11 (83 |) defeated | Pennant Hills Demons | 12.8 (80) |
| Western Suburbs Magpies | 14.13 (97 |) defeated | UNSW/ES Bulldogs | 6.10 (46) |
| Round 17 - 22/08/2015 | | | | |
| Manly Warringah Giants | 13.15 (93 |) defeated | Western Suburbs Magpies | 11.9 (75) |
| St George Dragons | 16.21 (117 | 7) defeated | UTS Bats | 10.14 (74) |
| East Coast Eagles | 31.28 (214 | 4) defeated | North Shore Bombers | 9.6 (60) |
| Sydney University | 19.8 (122) | defeated | UNSW/ES Bulldogs | 8.5 (53) |
| Round 18 - 29/08/2015 | | | | |
| St George Dragons | 15.9 (99) | defeated | Western Suburbs Magpies | 12.12 (84) |
| UTS Bats | 14.16 (100 | O) defeated | Sydney University | 12.5 (77) |
| Manly Warringah Giants | 19.13 (12 | 7) defeated | UNSW/ES Bulldogs | 7.9 (51) |
| Pennant Hills Demons | 25.10 (160 | O) defeated | North Shore Bombers | 6.8 (44) |
| | | | | |

DIVISION ONE

| Round 1 - 11/04/2015 | | | | | |
|----------------------------|-------------|----------|----------------------------|------|------|
| Sydney University | 9.8 (62) | defeated | Macquarie University | 6.6 | (42) |
| East Coast Eagles | 15.15 (105) | defeated | Southern Power | 6.9 | (45) |
| UTS Bats | 16.8 (104) | defeated | UNSW/ES Bulldogs | 8.7 | (55) |
| Balmain Tigers | 12.17 (89) | defeated | Holroyd Parramatta Goannas | 5.10 | (40) |
| Pennant Hills Demons | 7.10 (52) | defeated | St George Dragons | 6.5 | (41) |
| Round 2 - 18/04/2015 | | | | | |
| St George Dragons | 9.12 (66) | defeated | Sydney University | 8.6 | (54) |
| Macquarie University | 11.10 (76) | defeated | East Coast Eagles | 6.9 | (45) |
| UTS Bats | 10.5 (65) | defeated | Holroyd Parramatta Goannas | 4.10 | (34) |
| Pennant Hills Demons | 9.12 (66) | defeated | Southern Power | 4.4 | (28) |
| Round 2 - 19/04/2015 | | | | | |
| Balmain Tigers | 19.9 (123) | defeated | UNSW/ES Bulldogs | 7.6 | (48) |
| Round 4 - 02/05/2015 | | | | | |
| St George Dragons | 15.11 (101) | defeated | UNSW/ES Bulldogs | 6.6 | (42) |
| Balmain Tigers | 11.9 (75) | defeated | Southern Power | 4.10 | (34) |
| Pennant Hills Demons | 8.4 (52) | defeated | East Coast Eagles | 3.12 | (30) |
| | | | | | |
| Round 5 - 09/05/2015 | | | | | |
| East Coast Eagles | 10.9 (69) | defeated | St George Dragons | 2.8 | (20) |
| Pennant Hills Demons | 14.10 (94) | defeated | UNSW/ES Bulldogs | 5.8 | (38) |
| UTS Bats | 17.11 (113) | defeated | Southern Power | 9.9 | (63) |
| Sydney University | 16.10 (106) | defeated | Holroyd Parramatta Goannas | 7.6 | (48) |
| Round 5 - 10/05/2015 | | | | | |
| Balmain Tigers | 10.3 (63) | defeated | Macquarie University | 6.12 | (48) |
| Round 6 - 16/05/2015 | | | | | |
| St George Dragons | 11.14 (80) | defeated | Holroyd Parramatta Goannas | 11.2 | (68) |
| Balmain Tigers | 15.7 (97) | defeated | East Coast Eagles | 6.11 | (47) |
| Sydney University | 11.8 (74) | defeated | Pennant Hills Demons | 5.4 | (34) |
| Southern Power | 11.11 (77) | defeated | UNSW/ES Bulldogs | 8.10 | (58) |
| Macquarie University | 9.11 (65) | defeated | UTS Bats | 3.8 | (26) |
| Round 7 - 23/05/2015 | | | | | |
| Pennant Hills Demons | 17.7 (109) | defeated | UTS Bats | 6.5 | (41) |
| Holroyd Parramatta Goannas | 6.11 (47) | defeated | East Coast Eagles | 6.9 | (45) |
| Southern Power | 8.5 (53) | defeated | Sydney University | 4.8 | (32) |
| Macquarie University | 12.8 (80) | defeated | UNSW/ES Bulldogs | 5.2 | (32) |
| | | | | | |

| Round 7 - 24/05/2015 | | | | | |
|----------------------------|--------------|----------|----------------------------|-------|-------|
| Balmain Tigers | 11.18 (84) | defeated | St George Dragons | 9.11 | (65) |
| D 10 00/07/00/7 | | | | | |
| Round 3 - 30/05/2015 | 40.0 (00) | | | | (0.0) |
| Balmain Tigers | 10.6 (66) | defeated | Sydney University | 5.3 | (33) |
| UTS Bats | 9.12 (66) | defeated | East Coast Eagles | 5.6 | (36) |
| Holroyd Parramatta Goannas | s 13.13 (91) | defeated | UNSW/ES Bulldogs | 3.8 | (26) |
| St George Dragons | 13.11 (89) | defeated | Southern Power | 4.7 | (31) |
| Macquarie University | 13.7 (85) | defeated | Pennant Hills Demons | 2.11 | (23) |
| Round 4 - 06/06/2015 | | | | | |
| UTS Bats | 9.2 (56) | defeated | Sydney University | 6.10 | (46) |
| | () | | , , , | | ` , |
| Round 8 - 13/06/2015 | | | | | |
| UTS Bats | 13.9 (87) | defeated | St George Dragons | 9.9 | (63) |
| Southern Power | 16.8 (104) | defeated | Holroyd Parramatta Goannas | 11.6 | (72) |
| Balmain Tigers | 20.14 (134) | defeated | UNSW/ES Bulldogs | 11.9 | (75) |
| Pennant Hills Demons | 17.13 (115) | defeated | Macquarie University | 3.5 | (23) |
| Sydney University | 7.10 (52) | defeated | East Coast Eagles | 4.4 | (28) |
| Round 9 - 20/06/2015 | | | | | |
| East Coast Eagles | 8.8 (56) | defeated | UNSW/ES Bulldogs | 7.9 | (51) |
| Pennant Hills Demons | 11.12 (78) | defeated | Holroyd Parramatta Goannas | 7.5 | (47) |
| Macquarie University | 7.14 (56) | defeated | Southern Power | 6.5 | (41) |
| Sydney University | 7.12 (54) | defeated | St George Dragons | 4.7 | (31) |
| | | | | | |
| Round 10 - 27/06/2015 | | | | | |
| Sydney University | 10.16 (76) | defeated | UNSW/ES Bulldogs | 5.11 | (41) |
| Southern Power | 8.8 (56) | defeated | East Coast Eagles | 7.12 | (54) |
| UTS Bats | 12.12 (84) | defeated | Holroyd Parramatta Goannas | 9.6 | (60) |
| Macquarie University | 16.6 (102) | defeated | St George Dragons | 4.5 | (29) |
| Round 10 - 28/06/2015 | | | | | |
| Pennant Hills Demons | 16.4 (100) | defeated | Balmain Tigers | 13.7 | (85) |
| Round 11 - 04/07/2015 | | | | | |
| St George Dragons | 12.14 (86) | defeated | Southern Power | 5.7 | (37) |
| UTS Bats | 10.10 (70) | defeated | UNSW/ES Bulldogs | 9.6 | (60) |
| Sydney University | 9.5 (59) | defeated | Holroyd Parramatta Goannas | 5.11 | (41) |
| Balmain Tigers | 18.3 (111) | defeated | Macquarie University | 10.12 | , , |
| East Coast Eagles | 15.6 (96) | defeated | Pennant Hills Demons | 8.6 | (54) |
| | (/ | | | | ` / |

AFL Sydney

defeated

defeated

Pennant Hills Demons

UNSW/ES Bulldogs

10.3

4.2

(63)

(26)

Balmain Tigers

Southern Power

12.7

9.8

(79)

(62)

UNDER 19 DIVISION ONE

| Round 1 - 11/04/2015 | | | |
|------------------------|-------------|---------------------------------|-----------|
| Pennant Hills Demons | 14.7 (91) | defeated St George Dragons | 4.6 (30) |
| Manly Warringah Giants | 14.17 (101) | defeated East Coast Eagles | 4.2 (26) |
| Sydney University | 10.9 (69) | drew with UNSW/ES Bulldogs | 10.9 (69) |
| North Shore Bombers | 10.18 (78) | defeated South Coast Thunder | 7.6 (48) |
| | | | |
| Round 2 - 18/04/2015 | 40.0 (OT) | | 2.4. (72) |
| Sydney University | 13.9 (87) | defeated East Coast Eagles | 8.4 (52) |
| St George Dragons | 13.12 (90) | defeated South Coast Thunder | 5.8 (38) |
| Pennant Hills Demons | 14.10 (94) | defeated Manly Warringah Giants | 3.4 (22) |
| North Shore Bombers | 13.14 (92) | defeated UNSW/ES Bulldogs | 6.9 (45) |
| Round 4 - 02/05/2015 | | | |
| UNSW/ES Bulldogs | 8.10 (58) | defeated St George Dragons | 4.6 (30) |
| Pennant Hills Demons | 11.15 (81) | defeated East Coast Eagles | 4.2 (26) |
| | | | |
| Round 5 - 09/05/2015 | | | |
| Manly Warringah Giants | 10.9 (69) | defeated Sydney University | 5.13 (43) |
| South Coast Thunder | 13.10 (88) | defeated East Coast Eagles | 5.4 (34) |
| Pennant Hills Demons | 10.12 (72) | defeated UNSW/ES Bulldogs | 6.11 (47) |
| St George Dragons | 7.10 (52) | defeated North Shore Bombers | 6.6 (42) |
| Round 6 - 16/05/2015 | | | |
| Pennant Hills Demons | 14.10 (94) | defeated Sydney University | 1.5 (11) |
| Manly Warringah Giants | 10.2 (62) | defeated St George Dragons | 9.5 (59) |
| North Shore Bombers | 14.5 (89) | defeated East Coast Eagles | 5.5 (35) |
| Round 6 - 17/05/2015 | | | |
| UNSW/ES Bulldogs | 16.14 (110) | defeated South Coast Thunder | 6.10 (46) |
| | | | |
| Round 7 - 23/05/2015 | | | |
| UNSW/ES Bulldogs | 9.7 (61) | defeated Manly Warringah Giants | 4.7 (31) |
| East Coast Eagles | 8.6 (54) | drew with Sydney University | 7.12 (54) |
| St George Dragons | 9.9 (63) | defeated South Coast Thunder | 9.3 (57) |
| Pennant Hills Demons | 9.5 (59) | defeated North Shore Bombers | 6.12 (48) |
| Round 3 - 30/05/2015 | | | |
| UNSW/ES Bulldogs | 12.6 (78) | defeated Manly Warringah Giants | 7.13 (55) |
| St George Dragons | 22.5 (137) | defeated East Coast Eagles | 1.7 (13) |
| North Shore Bombers | 9.8 (62) | defeated Sydney University | 5.7 (37) |
| Pennant Hills Demons | 13.13 (91) | defeated South Coast Thunder | 5.3 (33) |
| | | | |

| Round 4 - 06/06/2015 | | | | | |
|---|---|---|--|---|--|
| North Shore Bombers | 8.8 (56) | defeated | Manly Warringah Giants | 8.4 | (52) |
| Sydney University | 12.8 (80) | defeated | South Coast Thunder | 6.9 | (45) |
| David 0 40/00/0045 | | | | | |
| Round 8 - 13/06/2015 | 00.44 (40.4) | | F . O . IF . I | 4.0 | (07) |
| St George Dragons | 20.11 (131) | defeated | East Coast Eagles | 4.3 | (27) |
| South Coast Thunder | 9.17 (71) | defeated | Sydney University | 9.5 | (59) |
| Pennant Hills Demons | 13.15 (93) | defeated | Manly Warringah Giants | 2.2 | (14) |
| Round 8 - 14/06/2015 | | | | | |
| UNSW/ES Bulldogs | 9.5 (59) | defeated | North Shore Bombers | 7.7 | (49) |
| Round 9 - 20/06/2015 | | | | | |
| South Coast Thunder | 9.11 (65) | defeated | Manly Warringah Giants | 5.10 | (40) |
| North Shore Bombers | 11.7 (73) | defeated | Sydney University | 6.5 | (41) |
| Pennant Hills Demons | 11.13 (79) | defeated | St George Dragons | 7.8 | (50) |
| LINION//EQ D III I | 10.11 (107) | | F . O . IF . I | 4.0 | (07) |
| UNSW/ES Bulldogs | 16.11 (107) | defeated | East Coast Eagles | 4.3 | (27) |
| Round 10 - 27/06/2015 | | | | | |
| Pennant Hills Demons | 13.18 (96) | defeated | South Coast Thunder | 3.5 | (23) |
| North Shore Bombers | 16.17 (113) | defeated | East Coast Eagles | 2.4 | (16) |
| | | | | | |
| Sydney University | 12.9 (81) | defeated | Manly Warringah Giants | 10.8 | (68) |
| Sydney University Round 10 - 28/06/2015 | 12.9 (81) | defeated | Manly Warringah Giants | 10.8 | (68) |
| | 12.9 (81) 9.6 (60) | defeated defeated | Manly Warringah Giants St George Dragons | 10.8 | (68) |
| Round 10 - 28/06/2015 UNSW/ES Bulldogs | , | | | | ` , |
| Round 10 - 28/06/2015 UNSW/ES Bulldogs Round 11 - 04/07/2015 | 9.6 (60) | defeated | St George Dragons | 6.7 | (43) |
| Round 10 - 28/06/2015 UNSW/ES Bulldogs Round 11 - 04/07/2015 UNSW/ES Bulldogs | 9.6 (60) | defeated defeated | St George Dragons South Coast Thunder | 6.7 7.7 | (43) |
| Round 10 - 28/06/2015 UNSW/ES Bulldogs Round 11 - 04/07/2015 UNSW/ES Bulldogs St George Dragons | 9.6 (60) 10.9 (69) 15.7 (97) | defeated defeated defeated | St George Dragons South Coast Thunder Sydney University | 6.7 7.7 8.4 | (43) (49) (52) |
| Round 10 - 28/06/2015 UNSW/ES Bulldogs Round 11 - 04/07/2015 UNSW/ES Bulldogs St George Dragons Pennant Hills Demons | 9.6 (60) 10.9 (69) 15.7 (97) 11.9 (75) | defeated defeated defeated defeated | St George Dragons South Coast Thunder Sydney University East Coast Eagles | 6.7 7.7 8.4 3.4 | (43) (49) (52) (22) |
| Round 10 - 28/06/2015 UNSW/ES Bulldogs Round 11 - 04/07/2015 UNSW/ES Bulldogs St George Dragons | 9.6 (60) 10.9 (69) 15.7 (97) | defeated defeated defeated | St George Dragons South Coast Thunder Sydney University | 6.7 7.7 8.4 | (43) (49) (52) |
| Round 10 - 28/06/2015 UNSW/ES Bulldogs Round 11 - 04/07/2015 UNSW/ES Bulldogs St George Dragons Pennant Hills Demons | 9.6 (60) 10.9 (69) 15.7 (97) 11.9 (75) | defeated defeated defeated defeated | St George Dragons South Coast Thunder Sydney University East Coast Eagles | 6.7 7.7 8.4 3.4 | (43) (49) (52) (22) |
| Round 10 - 28/06/2015 UNSW/ES Bulldogs Round 11 - 04/07/2015 UNSW/ES Bulldogs St George Dragons Pennant Hills Demons Manly Warringah Giants | 9.6 (60) 10.9 (69) 15.7 (97) 11.9 (75) | defeated defeated defeated defeated | St George Dragons South Coast Thunder Sydney University East Coast Eagles | 6.7 7.7 8.4 3.4 | (43) (49) (52) (22) |
| Round 10 - 28/06/2015 UNSW/ES Bulldogs Round 11 - 04/07/2015 UNSW/ES Bulldogs St George Dragons Pennant Hills Demons Manly Warringah Giants Round 12 - 11/07/2015 | 9.6 (60) 10.9 (69) 15.7 (97) 11.9 (75) 11.6 (72) | defeated defeated defeated defeated | St George Dragons South Coast Thunder Sydney University East Coast Eagles North Shore Bombers | 7.7 8.4 3.4 4.3 | (43) (49) (52) (22) (27) |
| Round 10 - 28/06/2015 UNSW/ES Bulldogs Round 11 - 04/07/2015 UNSW/ES Bulldogs St George Dragons Pennant Hills Demons Manly Warringah Giants Round 12 - 11/07/2015 St George Dragons | 9.6 (60) 10.9 (69) 15.7 (97) 11.9 (75) 11.6 (72) 7.14 (56) | defeated defeated defeated defeated defeated | St George Dragons South Coast Thunder Sydney University East Coast Eagles North Shore Bombers East Coast Eagles | 6.7 7.7 8.4 3.4 4.3 | (43) (49) (52) (22) (27) |
| Round 10 - 28/06/2015 UNSW/ES Bulldogs Round 11 - 04/07/2015 UNSW/ES Bulldogs St George Dragons Pennant Hills Demons Manly Warringah Giants Round 12 - 11/07/2015 St George Dragons North Shore Bombers | 9.6 (60) 10.9 (69) 15.7 (97) 11.9 (75) 11.6 (72) 7.14 (56) 10.7 (67) | defeated defeated defeated defeated defeated defeated | St George Dragons South Coast Thunder Sydney University East Coast Eagles North Shore Bombers East Coast Eagles South Coast Thunder | 6.7 7.7 8.4 3.4 4.3 5.3 6.8 | (43) (49) (52) (22) (27) (33) (44) |
| Round 10 - 28/06/2015 UNSW/ES Bulldogs Round 11 - 04/07/2015 UNSW/ES Bulldogs St George Dragons Pennant Hills Demons Manly Warringah Giants Round 12 - 11/07/2015 St George Dragons North Shore Bombers Pennant Hills Demons UNSW/ES Bulldogs | 9.6 (60) 10.9 (69) 15.7 (97) 11.9 (75) 11.6 (72) 7.14 (56) 10.7 (67) 12.8 (80) | defeated defeated defeated defeated defeated defeated defeated defeated | St George Dragons South Coast Thunder Sydney University East Coast Eagles North Shore Bombers East Coast Eagles South Coast Thunder Manly Warringah Giants | 6.7 7.7 8.4 3.4 4.3 5.3 6.8 9.2 | (43) (49) (52) (22) (27) (33) (44) (56) |
| Round 10 - 28/06/2015 UNSW/ES Bulldogs Round 11 - 04/07/2015 UNSW/ES Bulldogs St George Dragons Pennant Hills Demons Manly Warringah Giants Round 12 - 11/07/2015 St George Dragons North Shore Bombers Pennant Hills Demons UNSW/ES Bulldogs Round 13 - 18/07/2015 | 9.6 (60) 10.9 (69) 15.7 (97) 11.9 (75) 11.6 (72) 7.14 (56) 10.7 (67) 12.8 (80) 19.9 (123) | defeated defeated defeated defeated defeated defeated defeated defeated | St George Dragons South Coast Thunder Sydney University East Coast Eagles North Shore Bombers East Coast Eagles South Coast Thunder Manly Warringah Giants Sydney University | 6.7 7.7 8.4 3.4 4.3 5.3 6.8 9.2 8.5 | (43) (49) (52) (22) (27) (33) (44) (56) (53) |
| Round 10 - 28/06/2015 UNSW/ES Bulldogs Round 11 - 04/07/2015 UNSW/ES Bulldogs St George Dragons Pennant Hills Demons Manly Warringah Giants Round 12 - 11/07/2015 St George Dragons North Shore Bombers Pennant Hills Demons UNSW/ES Bulldogs Round 13 - 18/07/2015 South Coast Thunder | 9.6 (60) 10.9 (69) 15.7 (97) 11.9 (75) 11.6 (72) 7.14 (56) 10.7 (67) 12.8 (80) | defeated defeated defeated defeated defeated defeated defeated defeated | St George Dragons South Coast Thunder Sydney University East Coast Eagles North Shore Bombers East Coast Eagles South Coast Thunder Manly Warringah Giants | 6.7 7.7 8.4 3.4 4.3 5.3 6.8 9.2 | (43) (49) (52) (22) (27) (33) (44) (56) |
| Round 10 - 28/06/2015 UNSW/ES Bulldogs Round 11 - 04/07/2015 UNSW/ES Bulldogs St George Dragons Pennant Hills Demons Manly Warringah Giants Round 12 - 11/07/2015 St George Dragons North Shore Bombers Pennant Hills Demons UNSW/ES Bulldogs Round 13 - 18/07/2015 | 9.6 (60) 10.9 (69) 15.7 (97) 11.9 (75) 11.6 (72) 7.14 (56) 10.7 (67) 12.8 (80) 19.9 (123) | defeated defeated defeated defeated defeated defeated defeated defeated | St George Dragons South Coast Thunder Sydney University East Coast Eagles North Shore Bombers East Coast Eagles South Coast Thunder Manly Warringah Giants Sydney University | 6.7 7.7 8.4 3.4 4.3 5.3 6.8 9.2 8.5 | (43) (49) (52) (22) (27) (33) (44) (56) (53) |

| Round 14 - 25/07/2015 | | | | | | |
|------------------------|-------|-------|----------|------------------------|-------|------|
| Manly Warringah Giants | 9.14 | (68) | defeated | East Coast Eagles | 6.9 | (45) |
| Sydney University | 10.12 | (72) | defeated | North Shore Bombers | 10.8 | (68) |
| Pennant Hills Demons | 10.14 | (74) | defeated | UNSW/ES Bulldogs | 7.3 | (45) |
| South Coast Thunder | 11.12 | (78) | defeated | St George Dragons | 7.4 | (46) |
| Round 13 - 01/08/2015 | | | | | | |
| North Shore Bombers | 14.7 | (91) | defeated | UNSW/ES Bulldogs | 6.9 | (45) |
| St George Dragons | 13.12 | (90) | defeated | Manly Warringah Giants | 9.3 | (57) |
| | | . , | | | | , , |
| Round 15 - 08/08/2015 | | | | | | |
| St George Dragons | 8.12 | (60) | defeated | Pennant Hills Demons | 7.7 | (49) |
| Sydney University | 16.5 | (101) | defeated | Manly Warringah Giants | 11.10 | (76) |
| North Shore Bombers | 12.10 | (82) | defeated | East Coast Eagles | 9.6 | (60) |
| Round 15 - 09/08/2015 | | | | | | |
| UNSW/ES Bulldogs | 13.8 | (86) | defeated | South Coast Thunder | 9.10 | (64) |
| Round 16 - 15/08/2015 | | | | | | |
| UNSW/ES Bulldogs | 12.11 | (83) | defeated | St George Dragons | 9.10 | (64) |
| North Shore Bombers | 16.8 | (104) | defeated | Pennant Hills Demons | 3.7 | (25) |
| Manly Warringah Giants | 9.10 | (64) | defeated | South Coast Thunder | 8.14 | (62) |
| East Coast Eagles | 8.12 | (60) | defeated | Sydney University | 8.10 | (58) |
| Round 17 - 22/08/2015 | | | | | | |
| St George Dragons | 12.8 | (80) | defeated | Sydney University | 6.10 | (46) |
| UNSW/ES Bulldogs | 25.8 | (158) | defeated | East Coast Eagles | 9.7 | (61) |
| North Shore Bombers | 25.7 | (157) | defeated | Manly Warringah Giants | 5.3 | (33) |
| Pennant Hills Demons | 11.8 | (74) | defeated | South Coast Thunder | 3.6 | (24) |
| | | | | | | |
| Round 18 - 29/08/2015 | | | | | | |
| North Shore Bombers | 13.13 | (91) | defeated | St George Dragons | 3.4 | (22) |
| East Coast Eagles | 10.7 | (67) | defeated | South Coast Thunder | 9.7 | (61) |
| UNSW/ES Bulldogs | 20.9 | (129) | defeated | Manly Warringah Giants | 3.7 | (25) |
| Pennant Hills Demons | 13.12 | (90) | defeated | Sydney University | 5.7 | (37) |
| | | | | | | |

DIVISION TWO

| Round 3 - 28/03/2015 | | | | | | |
|-------------------------|-------|--------|----------|-------------------------|------|-------|
| Moorebank Magpies | 12.6 | (78) | defeated | Randwick City Saints | 7.9 | (51) |
| David 4 44/04/0045 | | | | | | |
| Round 1 - 11/04/2015 | | (4.40) | | N. (1.0) | | (2.2) |
| Blacktown Magic | 22.8 | (140) | defeated | North Shore Bombers | 4.9 | (33) |
| Randwick City Saints | 10.12 | (72) | defeated | Western Suburbs Magpies | 5.4 | (34) |
| Manly Warringah Giants | 10.12 | (72) | defeated | Penrith Rams | 6.11 | (47) |
| Camden Cats | 10.9 | (69) | defeated | Moorebank Magpies | 9.8 | (62) |
| Round 2 - 18/04/2015 | | | | | | |
| Manly Warringah Giants | 11.12 | (78) | defeated | Camden Cats | 1.8 | (14) |
| Moorebank Magpies | 14.9 | (93) | defeated | North Shore Bombers | 10.3 | (63) |
| Penrith Rams | 17.12 | (114) | defeated | Randwick City Saints | 8.5 | (53) |
| Round 2 - 19/04/2015 | | | | | | |
| Blacktown Magic | 14.11 | (95) | defeated | Western Suburbs Magpies | 3.4 | (22) |
| Round 4 - 02/05/2015 | | | | | | |
| Manly Warringah Giants | 3.9 | (27) | defeated | North Shore Bombers | 3.3 | (21) |
| Blacktown Magic | 11.10 | (76) | defeated | Moorebank Magpies | 5.10 | (40) |
| Camden Cats | 16.12 | (108) | defeated | Randwick City Saints | 3.4 | (22) |
| Camach Cato | 10.12 | (100) | acreated | ranawiok ony dame | 0.4 | (22) |
| Round 5 - 09/05/2015 | | | | | | |
| North Shore Bombers | 12.13 | (85) | defeated | Penrith Rams | 8.10 | (58) |
| Blacktown Magic | 12.11 | (83) | defeated | Randwick City Saints | 4.10 | (34) |
| Camden Cats | 12.14 | (86) | defeated | Manly Warringah Giants | 6.7 | (43) |
| Moorebank Magpies | 10.12 | (72) | defeated | Western Suburbs Magpies | 9.6 | (60) |
| Round 6 - 16/05/2015 | | | | | | |
| Penrith Rams | 13.3 | (81) | defeated | Blacktown Magic | 7.9 | (51) |
| Randwick City Saints | 14.14 | (98) | defeated | North Shore Bombers | 5.9 | (39) |
| Moorebank Magpies | 7.11 | (53) | defeated | Manly Warringah Giants | 6.7 | (43) |
| Camden Cats | 15.3 | (93) | defeated | Western Suburbs Magpies | 7.9 | (51) |
| | | | | | | |
| Round 7 - 23/05/2015 | | | | | | |
| Manly Warringah Giants | 10.8 | (68) | defeated | Penrith Rams | 6.8 | (44) |
| Moorebank Magpies | 10.11 | (71) | defeated | North Shore Bombers | 8.11 | (59) |
| Western Suburbs Magpies | 11.7 | (73) | defeated | Randwick City Saints | 10.3 | (63) |
| Camden Cats | 15.7 | (97) | defeated | Blacktown Magic | 6.11 | (47) |

AFL Sydney

| Round 13 - 18/07/2015 | | | | | | | | |
|---|-------------------|-------------|-------------------------|------|------|--|--|--|
| Wash-out between Manly Warringah Giants and Western Suburbs Magpies | | | | | | | | |
| North Shore Bombers | 12.7 (79) | defeated | Moorebank Magpies | 10.3 | (63) | | | |
| Camden Cats | 9.6 (60) | defeated | Blacktown Magic | 7.8 | (50) | | | |
| Wash-out between Penrith R | Rams and Randwick | City Saints | | | | | | |
| Round 14 - 25/07/2015 | | | | | | | | |
| Blacktown Magic | 10.11 (71) | defeated | Manly Warringah Giants | 7.6 | (48) | | | |
| Camden Cats | 11.7 (73) | defeated | Moorebank Magpies | 7.9 | (51) | | | |
| Penrith Rams | 13.8 (86) | defeated | North Shore Bombers | 6.3 | (39) | | | |
| Round 14 - 26/07/2015 | | | | | | | | |
| Randwick City Saints | 14.6 (90) | defeated | Western Suburbs Magpies | 10.1 | (61) | | | |
| | | | | | | | | |
| Round 9 - 01/08/2015 | | | | | | | | |
| Manly Warringah Giants | 11.12 (78) | defeated | Randwick City Saints | 6.7 | (43) | | | |
| Round 15 - 08/08/2015 | | | | | | | | |
| Camden Cats | 8.15 (63) | defeated | North Shore Bombers | 6.7 | (43) | | | |
| Moorebank Magpies | 8.10 (58) | defeated | Western Suburbs Magpies | 7.14 | (56) | | | |
| Manly Warringah Giants | 9.8 (62) | defeated | Penrith Rams | 9.3 | (57) | | | |
| Blacktown Magic | 16.15 (111) | defeated | Randwick City Saints | 5.6 | (36) | | | |
| Round 16 - 15/08/2015 | | | | | | | | |
| Manly Warringah Giants | 7.9 (51) | defeated | Randwick City Saints | 7.7 | (49) | | | |
| Blacktown Magic | 14.11 (95) | defeated | North Shore Bombers | 9.4 | (58) | | | |
| Camden Cats | 20.13 (133) | defeated | Western Suburbs Magpies | 2.3 | (15) | | | |
| Moorebank Magpies | 10.10 (70) | defeated | Penrith Rams | 9.7 | (61) | | | |
| 5. | ` ' | | | | ` , | | | |
| Round 17 - 22/08/2015 | | | | | | | | |
| Blacktown Magic | 13.12 (90) | defeated | Moorebank Magpies | 9.6 | (60) | | | |
| Western Suburbs Magpies | 11.8 (74) | defeated | Manly Warringah Giants | 6.9 | (45) | | | |
| North Shore Bombers | 12.10 (82) | defeated | Randwick City Saints | 5.10 | (40) | | | |
| Penrith Rams | 12.7 (79) | defeated | Camden Cats | 8.7 | (55) | | | |

DIVISION THREE Round 1 - 11/04/2015 Sydney University 11.13 East Coast Eagles (42)(79)defeated 6.6 **UTS Bats** 10.12 (72)defeated UNSW/ES Bulldogs 7.8 (50)Penrith Rams 25.9 (159) defeated Western Suburbs Magpies (7) 1.1 Nor-West Jets Gosford Wildcats 13.17 (95)defeated 7.7 (49)Pennant Hills Demons **Balmain Tigers** (73)defeated 11.7 3.13 (31)Round 2 - 18/04/2015 Western Suburbs Magpies East Coast Eagles 10.9 (69)defeated 5.5 (35)**UTS Bats** 18.13 (121) defeated Gosford Wildcats (52)7.10 Sydney University 13.9 (87)defeated Nor-West Jets 4.9 (33)Penrith Rams (106) Pennant Hills Demons 16.10 defeated (67)9.13 Round 2 - 19/04/2015 UNSW/ES Bulldogs **Balmain Tigers** 11.9 (75)defeated 8.6 (54)Round 4 - 02/05/2015 East Coast Eagles 8.8 (56)defeated Pennant Hills Demons 5.8 (38)Round 5 - 09/05/2015 East Coast Eagles 15.20 (110)defeated Gosford Wildcats 4.3 (27)**UTS Bats** 13.20 (98)defeated Pennant Hills Demons 10.5 (65)Sydney University 13.10 (88)defeated Western Suburbs Magpies (49)7.7 Round 5 - 10/05/2015 **Balmain Tigers** 10.5 (65)defeated Nor-West Jets (44)6.8 Penrith Rams UNSW/ES Bulldogs 13.12 (90)defeated 7.14 (56) Round 6 - 16/05/2015 **Balmain Tigers** (74)11.8 defeated East Coast Eagles 7.10 (52)Nor-West Jets 13.9 (87)defeated UNSW/ES Bulldogs 10.7 (67)Pennant Hills Demons Sydney University 10.5 (65)defeated 6.8 (44)Penrith Rams (81)defeated Gosford Wildcats (56)11.15 8.8 **UTS Bats** (59)Western Suburbs Magpies (58)8.11 defeated 9.4 Round 7 - 23/05/2015 Nor-West Jets 11.5 (71)defeated East Coast Eagles (48)7.6 Pennant Hills Demons (81) defeated Gosford Wildcats 12.9 6.12 (48)**UTS Bats** 15.11 (101) defeated Penrith Rams 7.4 (46)Round 7 - 24/05/2015 Western Suburbs Magpies (61) UNSW/ES Bulldogs 9.7 defeated (60)9.6 Sydney University 19.14 (128) defeated **Balmain Tigers** 2.5 (17)

| Round 8 - 30/05/2015 | | | | | |
|----------------------------|-----------------------|------------|-------------------------|-------|------|
| Sydney University | 16.17 (113) | defeated | Penrith Rams | 4.14 | (38) |
| UNSW/ES Bulldogs | 10.13 (73) | defeated | East Coast Eagles | 8.6 | (54) |
| Pennant Hills Demons | 19.12 (126) | defeated | Balmain Tigers | 9.7 | (61) |
| Gosford Wildcats | 13.19 (97) | defeated | Western Suburbs Magpies | 11.6 | (72) |
| UTS Bats | 9.7 (61) | defeated | Nor-West Jets | 9.3 | (57) |
| Round 3 - 06/06/2015 | | | | | |
| UTS Bats | 15.17 (107) | defeated | East Coast Eagles | 8.4 | (52) |
| Sydney University | 17.8 (110) | defeated | Gosford Wildcats | 9.9 | (63) |
| Balmain Tigers | 8.9 (57) | defeated | Western Suburbs Magpies | 7.7 | (49) |
| UNSW/ES Bulldogs | 14.10 (94) | defeated | Pennant Hills Demons | 11.10 | , , |
| Nor-West Jets | 10.6 (66) | defeated | Penrith Rams | 5.14 | (44) |
| | · , | | | | ` , |
| Round 9 - 13/06/2015 | | | | | |
| Balmain Tigers | 14.10 (94) | defeated | UNSW/ES Bulldogs | 10.8 | (68) |
| Penrith Rams | 15.14 (104) | defeated | East Coast Eagles | 9.4 | (58) |
| Pennant Hills Demons won b | y forfeit Western Sul | burbs Magp | pies | | |
| Nor-West Jets | 19.15 (129) | defeated | Gosford Wildcats | 5.5 | (35) |
| UTS Bats | 12.9 (81) | defeated | Sydney University | 11.6 | (72) |
| Round 10 - 20/06/2015 | | | | | |
| Wash-out between UTS Bats | s and Balmain Tigers | | | | |
| East Coast Eagles | 8.10 (58) | defeated | Western Suburbs Magpies | 6.12 | (48) |
| Pennant Hills Demons | 8.7 (55) | defeated | Nor-West Jets | 5.7 | (37) |
| Wash-out between Gosford \ | Wildcats and Sydney | University | | | |
| Round 10 - 21/06/2015 | | | | | |
| Penrith Rams | 13.12 (90) | defeated | UNSW/ES Bulldogs | 10.6 | (66) |
| Round 11 - 27/06/2015 | | | | | |
| Sydney University | 11.13 (79) | defeated | UNSW/ES Bulldogs | 6.11 | (47) |
| UTS Bats | 23.7 (145) | defeated | East Coast Eagles | 6.4 | (40) |
| Penrith Rams | 10.13 (73) | defeated | Pennant Hills Demons | 11.6 | (72) |
| Round 11 - 28/06/2015 | | | | | |
| Gosford Wildcats | 14.7 (91) | defeated | Balmain Tigers | 9.18 | (72) |
| Western Suburbs Magpies | 12.6 (78) | defeated | Nor-West Jets | 4.10 | (34) |
| | | | | | |

| Round 12 - 04/07/2015 | | | | |
|--|--|---|--|--|
| East Coast Eagles | 13.9 (87) | defeated | Pennant Hills Demons | 6.13 (49) |
| UTS Bats | 17.11 (113) | defeated | UNSW/ES Bulldogs | 9.4 (58) |
| Western Suburbs Magpies | 9.8 (62) | defeated | Sydney University | 7.7 (49) |
| Penrith Rams | 22.11 (143) | defeated | Gosford Wildcats | 1.4 (10) |
| Nor-West Jets | 8.7 (55) | defeated | Balmain Tigers | 7.6 (48) |
| D | | | | |
| Round 13 - 11/07/2015 | 40.0 (00) | | 0 (1)4(1) | 0.44 (50) |
| Pennant Hills Demons | 13.8 (86) | defeated | Gosford Wildcats | 6.14 (50) |
| UTS Bats | 21.19 (145) | defeated | Western Suburbs Magpies | 2.9 (21) |
| Nor-West Jets | 17.10 (112) | defeated | UNSW/ES Bulldogs | 1.2 (8) |
| Sydney University | 16.14 (110) | defeated | East Coast Eagles | 6.8 (44) |
| Round 13 - 12/07/2015 | | | | |
| Penrith Rams | 9.11 (65) | defeated | Balmain Tigers | 4.11 (35) |
| Round 14 - 18/07/2015 | | | | |
| East Coast Eagles | 13.6 (84) | defeated | Nor-West Jets | 5.10 (40) |
| Western Suburbs Magpies | 7.6 (48) | defeated | Balmain Tigers | 5.12 (42) |
| Wash-out between UNSW/E | S Bulldogs and Gos | ford Wildcat | S | |
| Round 14 - 19/07/2015 | | | | |
| | | | | |
| Pennant Hills Demons | 11.10 (76) | defeated | Sydney University | 10.10 (70) |
| Pennant Hills Demons Wash-out between Penrith F | , | defeated | Sydney University | 10.10 (70) |
| Wash-out between Penrith F | , | defeated | Sydney University | 10.10 (70) |
| Wash-out between Penrith R Round 15 - 25/07/2015 | Rams and UTS Bats | | | , , |
| Wash-out between Penrith F Round 15 - 25/07/2015 Pennant Hills Demons | Rams and UTS Bats 13.13 (91) | defeated | UNSW/ES Bulldogs | 1.6 (12) |
| Wash-out between Penrith F Round 15 - 25/07/2015 Pennant Hills Demons Sydney University | Rams and UTS Bats 13.13 (91) 19.12 (126) | defeated defeated | UNSW/ES Bulldogs Balmain Tigers | 1.6 (12) 2.4 (16) |
| Wash-out between Penrith F Round 15 - 25/07/2015 Pennant Hills Demons Sydney University Western Suburbs Magpies | 13.13 (91) 19.12 (126) 13.10 (88) | defeated defeated defeated | UNSW/ES Bulldogs Balmain Tigers Penrith Rams | 1.6 (12) 2.4 (16) 4.21 (45) |
| Wash-out between Penrith F Round 15 - 25/07/2015 Pennant Hills Demons Sydney University Western Suburbs Magpies East Coast Eagles | 13.13 (91) 19.12 (126) 13.10 (88) 14.8 (92) | defeated defeated defeated defeated | UNSW/ES Bulldogs Balmain Tigers Penrith Rams Gosford Wildcats | 1.6 (12) 2.4 (16) 4.21 (45) 11.10 (76) |
| Wash-out between Penrith F Round 15 - 25/07/2015 Pennant Hills Demons Sydney University Western Suburbs Magpies | 13.13 (91) 19.12 (126) 13.10 (88) | defeated defeated defeated | UNSW/ES Bulldogs Balmain Tigers Penrith Rams | 1.6 (12) 2.4 (16) 4.21 (45) |
| Wash-out between Penrith F Round 15 - 25/07/2015 Pennant Hills Demons Sydney University Western Suburbs Magpies East Coast Eagles | 13.13 (91) 19.12 (126) 13.10 (88) 14.8 (92) | defeated defeated defeated defeated | UNSW/ES Bulldogs Balmain Tigers Penrith Rams Gosford Wildcats | 1.6 (12) 2.4 (16) 4.21 (45) 11.10 (76) |
| Wash-out between Penrith F Round 15 - 25/07/2015 Pennant Hills Demons Sydney University Western Suburbs Magpies East Coast Eagles UTS Bats | 13.13 (91) 19.12 (126) 13.10 (88) 14.8 (92) | defeated defeated defeated defeated | UNSW/ES Bulldogs Balmain Tigers Penrith Rams Gosford Wildcats | 1.6 (12) 2.4 (16) 4.21 (45) 11.10 (76) |
| Wash-out between Penrith F Round 15 - 25/07/2015 Pennant Hills Demons Sydney University Western Suburbs Magpies East Coast Eagles UTS Bats Round 4 - 01/08/2015 | 13.13 (91) 19.12 (126) 13.10 (88) 14.8 (92) 15.5 (95) | defeated defeated defeated defeated | UNSW/ES Bulldogs Balmain Tigers Penrith Rams Gosford Wildcats Nor-West Jets | 1.6 (12) 2.4 (16) 4.21 (45) 11.10 (76) 7.4 (46) |
| Wash-out between Penrith F Round 15 - 25/07/2015 Pennant Hills Demons Sydney University Western Suburbs Magpies East Coast Eagles UTS Bats Round 4 - 01/08/2015 Sydney University | 13.13 (91) 19.12 (126) 13.10 (88) 14.8 (92) 15.5 (95) | defeated defeated defeated defeated defeated | UNSW/ES Bulldogs Balmain Tigers Penrith Rams Gosford Wildcats Nor-West Jets UTS Bats | 1.6 (12) 2.4 (16) 4.21 (45) 11.10 (76) 7.4 (46) |
| Wash-out between Penrith F Round 15 - 25/07/2015 Pennant Hills Demons Sydney University Western Suburbs Magpies East Coast Eagles UTS Bats Round 4 - 01/08/2015 Sydney University Gosford Wildcats | 13.13 (91) 19.12 (126) 13.10 (88) 14.8 (92) 15.5 (95) 14.5 (89) 12.15 (87) | defeated defeated defeated defeated defeated defeated | UNSW/ES Bulldogs Balmain Tigers Penrith Rams Gosford Wildcats Nor-West Jets UTS Bats UNSW/ES Bulldogs | 1.6 (12) 2.4 (16) 4.21 (45) 11.10 (76) 7.4 (46) 10.11 (71) 10.5 (65) |
| Wash-out between Penrith R Round 15 - 25/07/2015 Pennant Hills Demons Sydney University Western Suburbs Magpies East Coast Eagles UTS Bats Round 4 - 01/08/2015 Sydney University Gosford Wildcats Western Suburbs Magpies Penrith Rams | 13.13 (91) 19.12 (126) 13.10 (88) 14.8 (92) 15.5 (95) 14.5 (89) 12.15 (87) 13.4 (82) | defeated defeated defeated defeated defeated defeated defeated | UNSW/ES Bulldogs Balmain Tigers Penrith Rams Gosford Wildcats Nor-West Jets UTS Bats UNSW/ES Bulldogs Nor-West Jets | 1.6 (12) 2.4 (16) 4.21 (45) 11.10 (76) 7.4 (46) 10.11 (71) 10.5 (65) 5.8 (38) |
| Wash-out between Penrith R Round 15 - 25/07/2015 Pennant Hills Demons Sydney University Western Suburbs Magpies East Coast Eagles UTS Bats Round 4 - 01/08/2015 Sydney University Gosford Wildcats Western Suburbs Magpies Penrith Rams Round 16 - 08/08/2015 | 13.13 (91) 19.12 (126) 13.10 (88) 14.8 (92) 15.5 (95) 14.5 (89) 12.15 (87) 13.4 (82) 17.8 (110) | defeated defeated defeated defeated defeated defeated defeated defeated | UNSW/ES Bulldogs Balmain Tigers Penrith Rams Gosford Wildcats Nor-West Jets UTS Bats UNSW/ES Bulldogs Nor-West Jets Balmain Tigers | 1.6 (12) 2.4 (16) 4.21 (45) 11.10 (76) 7.4 (46) 10.11 (71) 10.5 (65) 5.8 (38) 4.3 (27) |
| Wash-out between Penrith R Round 15 - 25/07/2015 Pennant Hills Demons Sydney University Western Suburbs Magpies East Coast Eagles UTS Bats Round 4 - 01/08/2015 Sydney University Gosford Wildcats Western Suburbs Magpies Penrith Rams Round 16 - 08/08/2015 UNSW/ES Bulldogs | Rams and UTS Bats 13.13 (91) 19.12 (126) 13.10 (88) 14.8 (92) 15.5 (95) 14.5 (89) 12.15 (87) 13.4 (82) 17.8 (110) | defeated | UNSW/ES Bulldogs Balmain Tigers Penrith Rams Gosford Wildcats Nor-West Jets UTS Bats UNSW/ES Bulldogs Nor-West Jets Balmain Tigers East Coast Eagles | 1.6 (12) 2.4 (16) 4.21 (45) 11.10 (76) 7.4 (46) 10.11 (71) 10.5 (65) 5.8 (38) 4.3 (27) 6.16 (52) |
| Wash-out between Penrith R Round 15 - 25/07/2015 Pennant Hills Demons Sydney University Western Suburbs Magpies East Coast Eagles UTS Bats Round 4 - 01/08/2015 Sydney University Gosford Wildcats Western Suburbs Magpies Penrith Rams Round 16 - 08/08/2015 | 13.13 (91) 19.12 (126) 13.10 (88) 14.8 (92) 15.5 (95) 14.5 (89) 12.15 (87) 13.4 (82) 17.8 (110) | defeated defeated defeated defeated defeated defeated defeated defeated | UNSW/ES Bulldogs Balmain Tigers Penrith Rams Gosford Wildcats Nor-West Jets UTS Bats UNSW/ES Bulldogs Nor-West Jets Balmain Tigers | 1.6 (12) 2.4 (16) 4.21 (45) 11.10 (76) 7.4 (46) 10.11 (71) 10.5 (65) 5.8 (38) 4.3 (27) |

| | | | AFL Sydney 2015 Annual Report |
|-------------------------|-------------|-------------------------------|----------------------------------|
| Round 16 - 09/08/2015 | | | |
| Sydney University | 11.7 (73) | defeated Penrith Rams | 8.6 (54) |
| UTS Bats | 13.13 (91) | defeated Balmain Tigers | 4.6 (30) |
| Round 17 - 15/08/2015 | | | |
| East Coast Eagles | 11.4 (70) | defeated Penrith Rams | 10.6 (66) |
| Pennant Hills Demons | 15.11 (101) | defeated UTS Bats | 9.9 (63) |
| Western Suburbs Magpies | 16.9 (105) | defeated UNSW/ES Bulldogs | 4.8 (32) |
| Balmain Tigers | 11.15 (81) | defeated Gosford Wildcats | 10.11 (71) |
| Sydney University | 5.4 (34) | defeated Nor-West Jets | 2.0 (12) |
| Round 18 - 22/08/2015 | | | |
| UTS Bats | 24.16 (160) | defeated Gosford Wildcats | 4.6 (30) |
| Sydney University | 19.11 (125) | defeated UNSW/ES Bulldogs | 2.1 (13) |
| Penrith Rams | 7.9 (51) | defeated Nor-West Jets | 5.9 (39) |
| Round 18 - 23/08/2015 | | | |
| East Coast Eagles | 13.13 (91) | defeated Balmain Tigers | 9.9 (63) |
| Western Suburbs Magpies | 12.12 (84) | defeated Pennant Hills Demons | 5.3 (33) |

DIVISION FOUR

| Round 3 - 28/03/2015 | | | | | | |
|----------------------------|-------|-------|----------|----------------------------|------|------|
| Moorebank Magpies | 11.9 | (75) | defeated | Randwick City Saints | 6.3 | (39) |
| Round 1 - 10/04/2015 | | | | | | |
| Wollondilly Knights | 10.10 | (70) | defeated | Camden Cats | 4.11 | (35) |
| Round 1 - 11/04/2015 | | | | | | |
| Campbelltown Blues | 7.18 | (60) | defeated | Holroyd Parramatta Goannas | 9.5 | (59) |
| North Shore Bombers | 9.15 | (69) | defeated | Southern Power | 6.10 | (46) |
| Macquarie University | 15.15 | (105) | defeated | Randwick City Saints | 2.7 | (19) |
| Moorebank Magpies | 11.7 | (73) | defeated | Manly Warringah Giants | 4.5 | (29) |
| Sydney University | 13.9 | (87) | defeated | Blacktown Magic | 9.7 | (61) |
| Round 2 - 17/04/2015 | | | | | | |
| Wollondilly Knights | 7.12 | (54) | defeated | Macquarie University | 4.11 | (35) |
| Round 2 - 18/04/2015 | | | | | | |
| Southern Power | 10.12 | (72) | defeated | Sydney University | 8.5 | (53) |
| Holroyd Parramatta Goannas | 9.11 | (65) | defeated | Randwick City Saints | 6.8 | (44) |
| Manly Warringah Giants | 14.14 | (98) | defeated | Camden Cats | 6.8 | (44) |
| North Shore Bombers | 8.16 | (64) | defeated | Moorebank Magpies | 6.10 | (46) |
| Blacktown Magic | 8.13 | (61) | defeated | Campbelltown Blues | 8.7 | (55) |
| Round 4 - 02/05/2015 | | | | | | |
| Campbelltown Blues | 8.5 | (53) | defeated | Southern Power | 2.6 | (18) |
| Blacktown Magic | 8.8 | (56) | defeated | Wollondilly Knights | 6.10 | (46) |
| Camden Cats | 14.11 | (95) | defeated | Randwick City Saints | 3.3 | (21) |
| Round 5 - 09/05/2015 | | | | | | |
| Blacktown Magic | 8.10 | (58) | defeated | Macquarie University | 7.12 | (54) |
| Camden Cats | 7.11 | (53) | defeated | Holroyd Parramatta Goannas | 7.9 | (51) |
| Campbelltown Blues | 15.8 | (98) | defeated | North Shore Bombers | 4.6 | (30) |
| Sydney University | 8.11 | (59) | defeated | Randwick City Saints | 6.10 | (46) |
| Southern Power | 9.2 | (56) | defeated | Moorebank Magpies | 7.5 | (47) |
| Wollondilly Knights | 8.9 | (57) | defeated | Manly Warringah Giants | 6.7 | (43) |
| | | | | | | |

| Round 6 - 16/05/2015 | | | | | | |
|-------------------------------------|-------|-------|-----------|------------------------|------|------|
| Camden Cats | 8.9 | (57) | defeated | Southern Power | 6.11 | (47) |
| Campbelltown Blues | 14.17 | (101) | defeated | Manly Warringah Giants | 7.6 | (48) |
| North Shore Bombers | 10.8 | (68) | defeated | Randwick City Saints | 5.4 | (34) |
| Blacktown Magic | 18.21 | (129) | defeated | Moorebank Magpies | 4.4 | (28) |
| Sydney University | 11.8 | (74) | defeated | Macquarie University | 9.8 | (62) |
| Holroyd Parramatta Goannas | 10.9 | (69) | defeated | Wollondilly Knights | 9.9 | (63) |
| Pound 7 22/05/2015 | | | | | | |
| Round 7 - 23/05/2015 Southern Power | 8.11 | (59) | defeated | Wollondilly Knights | 6.3 | (39) |
| North Shore Bombers | | , | | - | | , , |
| | 11.4 | (70) | defeated | Blacktown Magic | 5.12 | (42) |
| Macquarie University | 13.13 | ` , | defeated | Camden Cats | 6.9 | (45) |
| Holroyd Parramatta Goannas | | ` , | defeated | Moorebank Magpies | 9.7 | (61) |
| Campbelltown Blues | 11.15 | (-) | defeated | Randwick City Saints | 1.3 | (9) |
| Manly Warringah Giants | 11.7 | (73) | defeated | Sydney University | 7.14 | (56) |
| Round 8 - 30/05/2015 | | | | | | |
| Manly Warringah Giants | 9.7 | (61) | defeated | Blacktown Magic | 7.10 | (52) |
| Macquarie University | 20.10 | (130) | defeated | Moorebank Magpies | 5.3 | (33) |
| Randwick City Saints | 7.8 | (50) | defeated | Southern Power | 6.10 | (46) |
| Camden Cats | 9.15 | (69) | defeated | North Shore Bombers | 3.12 | (30) |
| Holroyd Parramatta Goannas | 12.5 | (77) | defeated | Campbelltown Blues | 8.5 | (53) |
| Wollondilly Knights | 12.17 | (89) | defeated | Sydney University | 5.7 | (37) |
| Round 3 - 06/06/2015 | | | | | | |
| Camden Cats | 24.6 | (150) | defeated | Sydney University | 4.6 | (30) |
| Manly Warringah Giants | 13.8 | (86) | defeated | Southern Power | 5.2 | (32) |
| Macquarie University | 16.17 | (113) | defeated | North Shore Bombers | 3.8 | (26) |
| Wollondilly Knights | 12.10 | (82) | defeated | Campbelltown Blues | 5.7 | (37) |
| Round 3 - 09/06/2015 | | | | | | |
| Holroyd Parramatta Goannas | 14.13 | (97) | defeated | Blacktown Magic | 5.8 | (38) |
| Round 9 - 13/06/2015 | | | | | | |
| Manly Warringah Giants | 7.11 | (53) | defeated | Macquarie University | 3.10 | (28) |
| Blacktown Magic | 7.15 | (57) | drew with | Randwick City Saints | 8.9 | (57) |
| Holroyd Parramatta Goannas | 10.17 | (77) | defeated | Southern Power | 9.6 | (60) |
| Sydney University | 16.14 | , , | defeated | North Shore Bombers | 3.7 | (25) |
| Camden Cats | 18.12 | (120) | defeated | Moorebank Magpies | 2.6 | (18) |
| Wollondilly Knights | 13.12 | (90) | defeated | Campbelltown Blues | 6.7 | (43) |
| , g | | (/ | | | | (/ |

Randwick City Saints

defeated North Shore Bombers

8.6

5.9

(54)

(39)

defeated

Southern Power

Campbelltown Blues

9.6

7.10

(60)

(52)

Round 15 - 25/07/2015 Holroyd Parramatta Goannas won by forfeit Blacktown Magic Camden Cats 17.8 (110) defeated Randwick City Saints 7.8 (50)Southern Power North Shore Bombers 16.14 (110)defeated 4.11 (35)Macquarie University 18.16 (124)defeated Moorebank Magpies (21)3.3 Sydney University (86)defeated Campbelltown Blues 12.14 5.4 (34)Manly Warringah Giants 13.7 (85)defeated Wollondilly Knights 8.11 (59)Round 4 - 01/08/2015 Sydney University 13.11 (89)defeated Moorebank Magpies 3.9 (27)(56)Holroyd Parramatta Goannas 7.11 Macquarie University 7.14 defeated (53)North Shore Bombers 15.13 (103)defeated Manly Warringah Giants 7.6 (48)Round 16 - 08/08/2015 Camden Cats 13.10 (88)defeated North Shore Bombers 7.6 (48)Sydney University 13.14 (92)defeated Manly Warringah Giants 4.10 (34)11.10 Blacktown Magic (76)defeated Randwick City Saints (39)6.3 Wollondilly Knights 12.21 (93)defeated Southern Power 6.6 (42)Macquarie University 8.12 (60)defeated Holroyd Parramatta Goannas 4.9 (33)Campbelltown Blues 18.8 (116) defeated Moorebank Magpies 4.8 (32)Round 10 - 12/08/2015 Campbelltown Blues 19.18 (132) Moorebank Magpies 0.2 (2) defeated Round 17 - 15/08/2015 Manly Warringah Giants 25.17 (167) defeated Randwick City Saints 2.5 (17)Campbelltown Blues (80)defeated Blacktown Magic (56)12.8 8.8 (65)defeated Camden Cats Macquarie University 10.5 7.8 (50)Holroyd Parramatta Goannas 17.10 (112) Southern Power defeated 5.8 (38)North Shore Bombers 15.18 (108)defeated Moorebank Magpies 5.3 (33)Round 17 - 16/08/2015 Wollondilly Knights 11.12 (78)Sydney University 10.10 (70)defeated Round 18 - 22/08/2015 North Shore Bombers 13.5 (83)defeated Sydney University 9.16 (70)Blacktown Magic 23.28 (166)defeated Moorebank Magpies 3.2 (20)Holroyd Parramatta Goannas 8.12 (60)defeated Wollondilly Knights 8.9 (57)(104)Randwick City Saints Campbelltown Blues 15.14 defeated 2.14 (26)Manly Warringah Giants 10.3 (63)defeated Camden Cats 7.13 (55)

defeated

Southern Power

4.3

(27)

18.16 (124)

Macquarie University

DIVISION FIVE

| Round 1 - 11/04/2015 | | | | | | |
|--------------------------------|-----------|----------------|------------|----------------------------|------|------|
| Penrith Rams | 18.24 | (132) | defeated | Camden Cats | 3.3 | (21) |
| UNSW/ES Bulldogs | 13.8 | (86) | defeated | UTS Bats | 6.15 | (51) |
| Pennant Hills Demons | 11.10 | (76) | defeated | Moorebank Magpies | 6.5 | (41) |
| Sydney University | 14.19 | (103) | defeated | Randwick City Saints | 5.4 | (34) |
| Holroyd Parramatta Goannas | 19.7 | (121) | defeated | Balmain Tigers | 5.3 | (33) |
| Round 2 - 18/04/2015 | | | | | | |
| UTS Bats | 18.29 | (137) | defeated | Holroyd Parramatta Goannas | 0.2 | (2) |
| Penrith Rams | 8.13 | (61) | defeated | Pennant Hills Demons | 6.12 | (48) |
| UNSW/ES Bulldogs | 17.10 | (112) | defeated | Sydney University | 8.5 | (53) |
| Camden Cats | 13.6 | (84) | defeated | Nor-West Jets | 6.14 | (50) |
| Camaon Cate | 10.0 | (01) | doroatod | 1101 11001 0010 | 0.11 | (00) |
| Round 2 - 19/04/2015 | | | | | | |
| Randwick City Saints | 12.13 | (85) | defeated | Balmain Tigers | 7.12 | (54) |
| Round 4 - 02/05/2015 | | | | | | |
| Balmain Tigers | 9.8 | (62) | defeated | Camden Cats | 8.6 | (54) |
| Round 5 - 09/05/2015 | | ` , | | | | ` , |
| UTS Bats | 17.18 | (120) | defeated | Pennant Hills Demons | 4.8 | (32) |
| UNSW/ES Bulldogs | 9.11 | (65) | defeated | Randwick City Saints | 8.5 | (53) |
| Camden Cats | 11.17 | (83) | defeated | Holroyd Parramatta Goannas | 12.3 | (75) |
| Sydney University | 24.16 | (160) | defeated | Moorebank Magpies | 4.6 | (30) |
| Round 5 - 10/05/2015 | | | | | | |
| Nor-West Jets | 8.9 | (57) | defeated | Balmain Tigers | 7.4 | (46) |
| Davind C 40/05/0045 | | | | | | |
| Round 6 - 16/05/2015 | farfait N | Accrebant M | agnica | | | |
| Randwick City Saints won by | | | • | October and Heliconnection | 0.7 | (55) |
| Holroyd Parramatta Goannas | | (63) | defeated | Sydney University | 8.7 | (55) |
| UNSW/ES Bulldogs | 20.3 | (123) | defeated | Nor-West Jets | 3.8 | (26) |
| Penrith Rams won by forfeit B | | - | | | | |
| UTS Bats | 18.15 | (123) | defeated | Camden Cats | 4.6 | (30) |
| Round 7 - 23/05/2015 | | | | | | |
| Holroyd Parramatta Goannas | won by | forfeit Moore | ebank Magr | pies | | |
| Nor-West Jets won by forfeit F | Randwi | ck City Saints | 3 | | | |
| UTS Bats | 13.19 | (97) | defeated | Penrith Rams | 2.5 | (17) |
| Camden Cats | 9.11 | (65) | defeated | Pennant Hills Demons | 5.6 | (36) |
| Round 7 - 24/05/2015 | | | | | | |
| Sydney University | 25.10 | (160) | defeated | Balmain Tigers | 0.5 | (5) |

| Round 3 - 30/05/2015 | | | | | |
|----------------------------|---------------|----------|----------------------------|------|------|
| UNSW/ES Bulldogs | 13.14 (92) | defeated | Pennant Hills Demons | 9.9 | (63) |
| Sydney University | 9.9 (63) | defeated | Camden Cats | 6.9 | (45) |
| Penrith Rams | 10.13 (73) | defeated | Nor-West Jets | 10.7 | (67) |
| Holroyd Parramatta Goannas | s 7.6 (48) | defeated | Randwick City Saints | 3.8 | (26) |
| Round 4 - 06/06/2015 | | | | | |
| Holroyd Parramatta Goannas | s 16.17 (113) | defeated | Nor-West Jets | 5.8 | (38) |
| Penrith Rams | 9.13 (67) | defeated | UNSW/ES Bulldogs | 5.6 | (36) |
| Pennant Hills Demons | 17.7 (109) | defeated | Randwick City Saints | 6.7 | (43) |
| Round 8 - 13/06/2015 | | | | | |
| Camden Cats | 5.10 (40) | defeated | Randwick City Saints | 4.11 | (35) |
| Penrith Rams | 10.13 (73) | defeated | Sydney University | 9.8 | (62) |
| UNSW/ES Bulldogs | 28.22 (190) | defeated | Balmain Tigers | 1.2 | (8) |
| UTS Bats | 11.13 (79) | defeated | Nor-West Jets | 4.6 | (30) |
| Pennant Hills Demons | 18.17 (125) | defeated | Holroyd Parramatta Goannas | 6.6 | (42) |
| Round 9 - 20/06/2015 | | | | | |
| Penrith Rams | 11.16 (82) | defeated | Holroyd Parramatta Goannas | 8.1 | (49) |
| UNSW/ES Bulldogs | 10.15 (75) | defeated | Camden Cats | 1.5 | (11) |
| Pennant Hills Demons | 8.12 (60) | defeated | Nor-West Jets | 6.7 | (43) |
| Round 10 - 27/06/2015 | | | | | |
| UTS Bats | 17.17 (119) | defeated | Randwick City Saints | 1.4 | (10) |
| Holroyd Parramatta Goannas | s 7.8 (50) | defeated | Penrith Rams | 6.10 | (46) |
| Nor-West Jets | 11.9 (75) | defeated | Camden Cats | 5.10 | (40) |
| Round 10 - 28/06/2015 | | | | | |
| Pennant Hills Demons | 20.17 (137) | defeated | Balmain Tigers | 9.5 | (59) |
| UNSW/ES Bulldogs | 17.13 (115) | defeated | Sydney University | 4.8 | (32) |
| Round 11 - 04/07/2015 | | | | | |
| UTS Bats | 10.14 (74) | defeated | UNSW/ES Bulldogs | 6.5 | (41) |
| Pennant Hills Demons | 20.13 (133) | defeated | Randwick City Saints | 1.6 | (12) |
| Penrith Rams | 12.7 (79) | defeated | Camden Cats | 12.4 | (76) |
| Holroyd Parramatta Goannas | s 19.17 (131) | defeated | Sydney University | 4.7 | (31) |
| Nor-West Jets | 25.19 (169) | defeated | Balmain Tigers | 2.3 | (15) |
| | | | | | |

defeated

defeated

Randwick City Saints

Camden Cats

(4)

(19)

0.4

2.7

UTS Bats

Pennant Hills Demons

21.23

22.20

(149)

(152)

UNDER 19 DIVISION TWO

| Round 1 - 10/04/2015 | | | | | | |
|-------------------------------|-----------|----------------|--------------|-------------------------|------|------|
| Moorebank Magpies | 5.13 | (43) | defeated | Balmain Tigers | 3.5 | (23) |
| Round 1 - 11/04/2015 | 5.15 | (43) | dereated | Daimain Tigers | 5.5 | (23) |
| | wan h | , forfoit Comr | shalltaum Di | | | |
| Holroyd Parramatta Goannas | | • | | | 0.0 | (62) |
| Western Suburbs Magpies | 18.10 | , , | defeated | Penrith Rams | 9.8 | (62) |
| Pennant Hills Demons | 10.9 | (69) | defeated | Southern Power | 6.10 | (46) |
| Round 2 - 18/04/2015 | | | | | | |
| Moorebank Magpies | 11.13 | (79) | defeated | Campbelltown Blues | 6.6 | (42) |
| Penrith Rams | 6.9 | (45) | defeated | Southern Power | 6.6 | (42) |
| Round 2 - 19/04/2015 | | | | | | |
| Holroyd Parramatta Goannas | 24.14 | (158) | defeated | Balmain Tigers | 5.6 | (36) |
| Western Suburbs Magpies | 17.12 | (114) | defeated | Pennant Hills Demons | 6.1 | (37) |
| | | | | | | |
| Round 4 - 02/05/2015 | | | | | | |
| Holroyd Parramatta Goannas | 22.14 | (146) | defeated | Pennant Hills Demons | 4.0 | (24) |
| Balmain Tigers | 20.8 | (128) | defeated | Southern Power | 7.5 | (47) |
| Western Suburbs Magpies | 19.15 | (129) | defeated | Campbelltown Blues | 3.1 | (19) |
| Round 5 - 09/05/2015 | | | | | | |
| Holroyd Parramatta Goannas | 14.14 | (98) | defeated | Western Suburbs Magpies | 3.3 | (21) |
| Moorebank Magpies | 18.5 | (113) | defeated | Southern Power | 3.8 | (26) |
| Penrith Rams | 11.12 | (78) | defeated | Pennant Hills Demons | 0.0 | (0) |
| Round 5 - 10/05/2015 | | | | | | |
| Balmain Tigers won by forfeit | Campl | elltown Blue | S | | | |
| D 10 45/05/0045 | | | | | | |
| Round 6 - 15/05/2015 | | | | | | |
| Holroyd Parramatta Goannas | 18.12 | (120) | defeated | Moorebank Magpies | 2.5 | (17) |
| Round 6 - 16/05/2015 | | | | | | |
| Penrith Rams won by forfeit I | | • | | | | |
| Pennant Hills Demons won b | y forfeit | Campbelltov | n Blues | | | |
| Western Suburbs Magpies w | on by fo | orfeit Souther | n Power | | | |
| Round 7 - 23/05/2015 | | | | | | |
| Holroyd Parramatta Goannas | 15.15 | (105) | defeated | Penrith Rams | 5.6 | (36) |
| Western Suburbs Magpies w | on by fo | orfeit Mooreba | ank Magpie | S | | |
| Southern Power | 13.8 | (86) | defeated | Campbelltown Blues | 8.5 | (53) |
| Round 7 - 24/05/2015 | | | | | | |
| Pennant Hills Demons | 6.6 | (42) | defeated | Balmain Tigers | 4.10 | (34) |
| | | | | | | |

| Round 3 - 29/05/2015 | | | | | | |
|---------------------------------------|----------|----------------|--------------|----------------------------|------|-------|
| Pennant Hills Demons | 13.13 | (91) | defeated | Moorebank Magpies | 1.6 | (12) |
| Round 3 - 30/05/2015 | | | | | | |
| Penrith Rams won by forfeit 0 | Campbe | elltown Blues | | | | |
| Southern Power | 12.11 | (83) | defeated | Holroyd Parramatta Goannas | 11.8 | (74) |
| Western Suburbs Magpies | 29.15 | (189) | defeated | Balmain Tigers | 4.1 | (25) |
| Round 4 - 06/06/2015 | | | | | | |
| Penrith Rams | 22.8 | (140) | defeated | Moorebank Magpies | 7.4 | (46) |
| | | (1.15) | | gp | | (12) |
| Round 8 - 12/06/2015 | | | | | | |
| Moorebank Magpies | 19.15 | (129) | defeated | Campbelltown Blues | 6.7 | (43) |
| Round 8 - 13/06/2015 | | | | | | |
| Penrith Rams won by forfeit S | Souther | n Power | | | | |
| Western Suburbs Magpies | 13.5 | (83) | defeated | Pennant Hills Demons | 10.6 | (66) |
| Round 9 - 19/06/2015 | | | | | | |
| Penrith Rams | 6.11 | (47) | defeated | Moorebank Magpies | 4.9 | (33) |
| Round 9 - 20/06/2015 | | () | | gp | | () |
| Holroyd Parramatta Goannas | 21.13 | (139) | defeated | Pennant Hills Demons | 4.4 | (28) |
| Wash-out between Campbell | | , , | | | | (=0) |
| , , , , , , , , , , , , , , , , , , , | | | | ···· | | |
| Round 10 - 27/06/2015 | | | | | | |
| Southern Power won by forfe | it Penna | ant Hills Dem | ions | | | |
| Penrith Rams won by forfeit 0 | Campbe | Iltown Blues | | | | |
| Round 10 - 28/06/2015 | | | | | | |
| Holroyd Parramatta Goannas | 25.16 | (166) | defeated | Western Suburbs Magpies | 3.4 | (22) |
| Round 11 - 04/07/2015 | | | | | | |
| Holroyd Parramatta Goannas | won by | / forfeit Camp | obelltown Bl | lues | | |
| Moorebank Magpies | 12.16 | 6 (88) | defeated | Southern Power | 10.2 | (62) |
| Round 11 - 05/07/2015 | | | | | | |
| Western Suburbs Magpies | 16 | .11 (107) | defeated | Penrith Rams | 14.6 | (90) |
| D 140 40/07/0045 | | | | | | |
| Round 12 - 10/07/2015 | | () | | | | (2.2) |
| Western Suburbs Magpies | 19 | .10 (124) | defeated | Moorebank Magpies | 4.5 | (29) |
| Round 12 - 11/07/2015 | | | | | | |
| Holroyd Parramatta Goannas | | | defeated | Southern Power | 0.1 | (1) |
| Pennant Hills Demons | 11.11 | (77) | defeated | Campbelltown Blues | 6.11 | (47) |
| Round 13 - 18/07/2015 | | | | | | |
| Southern Power | 8.5 | (53) | defeated | Western Suburbs Magpies | 7.10 | (52) |
| | | | 00 | | | |

| Round 14 - 25/07/2015 | | | | | | |
|-----------------------------|-----------|-----------------|--------------|----------------------------|------|------|
| Holroyd Parramatta Goannas | 3 25.15 | (165) | defeated | Moorebank Magpies | 2.6 | (18) |
| Western Suburbs Magpies w | on by fo | orfeit Campbe | elltown Blue | s | | |
| Penrith Rams | 12.12 | (84) | defeated | Pennant Hills Demons | 3.11 | (29) |
| Round 13 - 01/08/2015 | | | | | | |
| Holroyd Parramatta Goannas | 3 10.10 | (70) | defeated | Penrith Rams | 8.9 | (57) |
| Moorebank Magpies | 9.4 | (58) | defeated | Pennant Hills Demons | 8.9 | (57) |
| Round 15 - 07/08/2015 | tt-'- C |) l ll(| Phone | | | |
| Moorebank Magpies won by | forfeit C | ampbelitown | Blues | | | |
| Round 15 - 08/08/2015 | 40.04 | (400) | 1-611 | Decree Hills Decree | 4.0 | (0) |
| Holroyd Parramatta Goannas | | , , | | Pennant Hills Demons | 1.3 | (9) |
| Penrith Rams | 10.11 | (71) | defeated | Southern Power | 9.6 | (60) |
| Round 16 - 15/08/2015 | | | | | | |
| Southern Power won by forfe | it Camp | obelltown Blu | es | | | |
| Western Suburbs Magpies | 12.4 | (76) | defeated | Holroyd Parramatta Goannas | 10.9 | (69) |
| Moorebank Magpies | 7.6 | (48) | defeated | Penrith Rams | 4.5 | (29) |
| Round 17 - 22/08/2015 | | | | | | |
| Penrith Rams won by forfeit | Campbe | elltown Blues | | | | |
| Holroyd Parramatta Goannas | won b | y forfeit South | nern Power | | | |
| Round 17 - 23/08/2015 | | | | | | |
| Western Suburbs Magpies w | on by fo | orfeit Pennan | t Hills Demo | ons | | |
| Round 18 - 29/08/2015 | | | | | | |
| Western Suburbs Magpies | 14.15 | (99) | defeated | Southern Power | 2.1 | (13) |
| Moorebank Magpies | 11.12 | (78) | defeated | Pennant Hills Demons | 6.7 | (43) |
| Holroyd Parramatta Goannas | won b | y forfeit Cam | pbelltown B | lues | | |

WOMEN'S DIVISION ONE

| Round 1 - 18/04/2015 | | |
|---------------------------|--|----------|
| Southern Power | 12.5 (77) defeated Wollongong Saints | 3.5 (23) |
| Sydney University Bombers | 13.11 (89) defeated UNSW/ES Stingrays | 4.0 (24) |
| Newtown Breakaways | 10.8 (68) defeated Macquarie University | 3.5 (23) |
| Round 2 - 25/04/2015 | | |
| Newtown Breakaways | 9.9 (63) defeated UNSW/ES Stingrays | 2.2 (14) |
| Macquarie University | 12.14 (86) defeated Southern Power | 2.2 (14) |
| asquas crereity | (ee) general countries. | () |
| Round 4 - 09/05/2015 | | |
| Western Wolves | 7.12 (54) defeated Sydney University Bombers | 4.3 (27) |
| Wollongong Saints | 5.3 (33) defeated Macquarie University | 3.9 (27) |
| Round 4 - 10/05/2015 | | |
| UNSW/ES Stingrays | 15.13 (103) defeated Southern Power | 0.1 (1) |
| Round 5 - 16/05/2015 | | |
| Sydney University Bombers | 8.15 (63) defeated Newtown Breakaways | 5.3 (33) |
| Western Wolves | 16.6 (102) defeated Southern Power | 1.1 (7) |
| Round 5 - 17/05/2015 | | |
| UNSW/ES Stingrays | 12.18 (90) defeated Wollongong Saints | 0.3 (3) |
| Round 6 - 23/05/2015 | | |
| Newtown Breakaways | 11.8 (74) defeated Western Wolves | 9.5 (59) |
| Sydney University Bombers | 9.10 (64) defeated Southern Power | 1.5 (11) |
| UNSW/ES Stingrays | 5.13 (43) defeated Macquarie University | 2.0 (12) |
| Round 3 - 30/05/2015 | | |
| Western Wolves | 9.8 (62) defeated Macquarie University | 0.5 (5) |
| Newtown Breakaways | 13.17 (95) defeated Southern Power | 1.4 (10) |
| Sydney University Bombers | 8.10 (58) defeated Wollongong Saints | 0.1 (1) |
| Cyanoy Chivorony Bomboro | cite (ee) deleated Wellerigelig Callite | 0.1 (1) |
| Round 7 - 13/06/2015 | | |
| UNSW/ES Stingrays | 10.4 (64) defeated Western Wolves | 3.7 (25) |
| Sydney University Bombers | 9.10 (64) defeated Macquarie University | 2.5 (17) |
| Newtown Breakaways | 13.12 (90) defeated Wollongong Saints | 2.2 (14) |
| Round 8 - 20/06/2015 | | |
| Macquarie University | 7.8 (50) defeated Southern Power | 0.5 (5) |
| UNSW/ES Stingrays | 7.2 (44) defeated Newtown Breakaways | 2.9 (21) |
| Western Wolves | 10.18 (78) defeated Wollongong Saints | 0.3 (3) |
| | | |

AFL Sydney

| | | | | | AFL Sydney nnual Report |
|---------------------------|-------------|----------|----------------------|-----|----------------------------|
| Round 16 - 22/08/2015 | | | | | |
| Newtown Breakaways | 7.7 (49) | defeated | Western Wolves | 6.9 | (45) |
| Macquarie University | 8.14 (62) | defeated | Southern Power | 4.6 | (30) |
| UNSW/ES Stingrays | 12.18 (90) | defeated | Wollongong Saints | 1.0 | (6) |
| Round 17 - 29/08/2015 | | | | | |
| Sydney University Bombers | 9.10 (64) | defeated | Western Wolves | 1.1 | (7) |
| UNSW/ES Stingrays | 17.15 (117) | defeated | Southern Power | 0.1 | (1) |
| Newtown Breakaways | 14.8 (92) | defeated | Macquarie University | 3.3 | (21) |

WOMEN'S DIVISION TWO

| Round 1 - 19/04/2015 | | | | | |
|------------------------|-------------|----------|------------------------|-----|------|
| Auburn Giants Women's | 6.8 (44) | defeated | Blacktown Magic | 0.1 | (1) |
| UTS Shamrocks | 5.7 (37) | defeated | Gosford Wildcats | 0.1 | (1) |
| Manly Warringah Giants | 5.13 (43) | defeated | Newtown Breakaways | 3.5 | (23) |
| Moorebank Magpies | 6.13 (49) | defeated | UNSW/ES Stingrays | 1.0 | (6) |
| Round 4 - 09/05/2015 | | | | | |
| UTS Shamrocks | 9.17 (71) | defeated | Moorebank Magpies | 1.1 | (7) |
| Auburn Giants Women's | 4.9 (33) | defeated | Manly Warringah Giants | 1.2 | (8) |
| Gosford Wildcats | 4.3 (27) | defeated | Blacktown Magic | 3.7 | (25) |
| Round 4 - 10/05/2015 | | | | | |
| Penrith Ramettes | 9.11 (65) | defeated | UNSW/ES Stingrays | 0.4 | (4) |
| Round 5 - 16/05/2015 | | | | | |
| UTS Shamrocks | 5.13 (43) | defeated | UNSW/ES Stingrays | 3.2 | (20) |
| Blacktown Magic | 9.13 (67) | defeated | Moorebank Magpies | 3.4 | (20) |
| Gosford Wildcats | 4.3 (27) | defeated | Penrith Ramettes | 2.8 | (20) |
| Auburn Giants Women's | 9.20 (74) | defeated | Newtown Breakaways | 1.0 | (6) |
| Aubum Giants Womens | 9.20 (74) | uerealeu | Newtown breakaways | 1.0 | (0) |
| Round 6 - 23/05/2015 | | | | | |
| UTS Shamrocks | 4.12 (36) | defeated | Auburn Giants Women's | 0.3 | (3) |
| Blacktown Magic | 18.20 (128) | defeated | UNSW/ES Stingrays | 4.3 | (27) |
| Penrith Ramettes | 12.16 (88) | defeated | Manly Warringah Giants | 3.7 | (25) |
| Gosford Wildcats | 8.14 (62) | defeated | Newtown Breakaways | 0.0 | (0) |
| Round 7 - 30/05/2015 | | | | | |
| Auburn Giants Women's | 5.8 (38) | defeated | UNSW/ES Stingrays | 2.1 | (13) |
| Blacktown Magic | 6.8 (44) | defeated | Manly Warringah Giants | 3.9 | (27) |
| Gosford Wildcats | 28.22 (190) | defeated | Moorebank Magpies | 0.1 | (1) |
| Penrith Ramettes | 9.10 (64) | defeated | Newtown Breakaways | 7.8 | (50) |
| Round 2 - 06/06/2015 | | | | | |
| Blacktown Magic | 9.9 (63) | defeated | Penrith Ramettes | 5.4 | (34) |
| Manly Warringah Giants | 6.7 (43) | defeated | UNSW/ES Stingrays | 4.5 | (29) |
| Newtown Breakaways | 3.5 (23) | defeated | Moorebank Magpies | 2.7 | (19) |
| Auburn Giants Women's | 7.6 (48) | defeated | Gosford Wildcats | 4.0 | (24) |
| | | | | | |

Round 13 - 18/07/2015

Newtown Breakaways

Gosford Wildcats

Wash-out between Penrith Ramettes and Blacktown Magic

Wash-out between Moorebank Magpies and UTS Shamrocks

9.9

(63)

11.6 (72)

Wash-out between UNSW/ES Stingrays and Gosford Wildcats

Wash-out between Manly Warringah Giants and Newtown Breakaways

defeated

defeated

Moorebank Magpies

UTS Shamrocks

(14)

(13)

2.2

2.1

defeated

Newtown Breakaways

0.0

(0)

Round 16 - 16/08/2015 UNSW/ES Stingrays

1.2

(8)

CLUB STATISTICS

Players Used- Men

| | Teams | Total | Senior | Reserves | U19s | Thirds | Fourths | Fifths |
|--------------------|-------|-------|--------|----------|------|--------|---------|--------|
| Balmain | 3 | 125 | 58 | 66 | | 65 | | |
| Blacktown | 2 | 74 | 44 | 55 | | | | |
| Camden | 3 | 131 | 44 | 64 | | 85 | | |
| Campbelltown | 2 | 68 | 45 | | 28 | | | |
| East Coast | 4 | 119 | 35 | 55 | 36 | 44 | | |
| Gosford | 1 | 45 | 45 | | | | | |
| Holroyd Parramatta | 4 | 119 | 50 | 65 | 32 | 58 | | |
| Macquarie Uni | 2 | 73 | 39 | 54 | | | | |
| Manly Warringah | 4 | 151 | 40 | 67 | 43 | 58 | | |
| Moorebank | 3 | 129 | 46 | 72 | 37 | | | |
| Nor West | 2 | 82 | 52 | 71 | | | | |
| North Shore | 4 | 162 | 55 | 83 | 50 | 64 | | |
| Pennant Hills | 6 | 182 | 36 | 48 | 59 | 53 | 66 | |
| Penrith | 4 | 132 | 51 | 60 | 30 | 47 | | |
| Randwick City | 3 | 119 | 46 | 77 | | 77 | | |
| South Coast | 1 | 35 | | | 35 | | | |
| Southern Power | 3 | 108 | 42 | 64 | 32 | | | |
| St George | 3 | 109 | 52 | 64 | 55 | | | |
| Sydney Uni | 6 | 254 | 47 | 80 | 40 | 69 | 87 | 88 |
| UNSW/ES | 5 | 200 | 45 | 87 | 37 | 84 | 57 | |
| UTS | 4 | 166 | 50 | 69 | | 78 | 65 | |
| Western Suburbs | 4 | 150 | 44 | 78 | | 66 | 39 | |
| Wollondilly | 1 | 30 | 30 | | | | | |

Players Used- Women's

| _ | _ | | | | | | |
|---|---|--|------|-----|------|------|------|
| ſ | | | 2 | 015 | 2014 | 2013 | 2012 |

| | | Teams | | | | Total | | |
|-----------------|----|-------|----|----|-----|-------|-----|-----|
| Auburn | 1 | 1 | 1 | 1 | 32 | 41 | 43 | 31 |
| Blacktown | 1 | | | | 33 | | | |
| Gosford | 1 | 1 | | | 35 | 39 | | |
| Macquarie Uni | 1 | 1 | 1 | 1 | 33 | 33 | 33 | 34 |
| Manly Warringah | 1 | 1 | | | 30 | 34 | | |
| Moorebank | 1 | 1 | | | 35 | 36 | | |
| Newtown | 2 | 1 | 1 | 1 | 69 | 38 | 38 | 36 |
| Penrith | 1 | 1 | 1 | 1 | 36 | 31 | 32 | 27 |
| Southern Power | 1 | 1 | 1 | 1 | 39 | 30 | 32 | 39 |
| Sydney Uni | 1 | 1 | 1 | 1 | 35 | 37 | 32 | 37 |
| UNSW/ES | 2 | 2 | 1 | 1 | 74 | 67 | 43 | 32 |
| UTS Shamrocks | 1 | 1 | 1 | 1 | 34 | 40 | 36 | 39 |
| Western Wolves | 1 | 1 | 1 | 1 | 37 | 40 | 39 | 41 |
| Wollongong | 1 | 1 | 1 | 1 | 46 | 33 | 35 | 35 |
| | | | | | | | | |
| Total | 16 | 16 | 12 | 11 | 568 | 587 | 459 | 387 |
| Increase | | | | | -3% | 22% | 19% | 11% |

Auburn Tigers

Senior Coach - Christian Kunde Womens - Division Two

2nd - 10 wins, 4 losses

Best & Fairest - Haneen Zreika Leading Goalkicker - Sonia Ismail (19 goals)



Balmain Tigers

Senior Coach - Luke Jarjoura/Hugh Priest

Seniors - Division One

1st - 14 wins, 4 losses

Best & Fairest - Hugh Priest

Leading Goalkicker - Luke Jarjoura (49 goals)

Reserves - Division Three

8th - 6 wins, 11 losses

Best & Fairest - Hamid Mangal

Leading Goalkicker - Luke Wilby (19 goals)

Thirds - Division Five

10th - 1 wins, 14 losses

Best & Fairest - Craig Carrington

Leading Goalkicker – Andrew Kyprianou (13 goals)

Blacktown Magic

Senior Coach - Ash Moeller & Leighton Corr

Seniors - Division Two

Premiers (2nd) – 12 wins, 5 losses

Best & Fairest - Dave Bertram

Leading Goalkicker – Ethan Barclay (36 goals)

Reserves - Division Four

9th - 6 wins, 11 losses, 1 draw

Best & Fairest - Connor Moore

Leading Goalkicker – Connor Moore (13 goals)

Womens - Division Two

5th - 9 wins, 4 losses

Best & Fairest - Simone Freeman & Ashlee Weir Leading Goalkicker – Ashlee Weir (15 goals)

Club Person of the Year - Andrew Carey

Camden Cats

Senior Coach - Chris Hughes

Seniors - Division Two

Runners Up (1st) - 15 wins, 2

losses

Best & Fairest - Mark Maher

Leading Goalkicker - Matt Lecek (37 goals)

Reserves - Division Four

6th - 11 wins, 7 losses

Best & Fairest - Ben Reid

Leading Goalkicker – Stephan Mann (26 goals)

Thirds - Division Five

8th - 4 wins, 11 losses

Best & Fairest - Thomas Glvnn

Leading Goalkicker – Ben Wright (12 goals)

Campbelltown Blues

Senior Coach - Neil Brunton

Seniors - Division Four

5th - 11 wins, 7 losses

Best & Fairest - Peni Mahina

Leading Goalkicker – Cameron Desmond (51 goals)

Under 19s - Division Two

7th - 0 wins, 16 losses

Best & Fairest - James Brady

Leading Goalkicker – Jarryd Lysaught (8 goals)

Club Person of the Year - Alister Bown

Senior Coach - Michael Sankey

Leading Goalkicker – Trent Stubbs

(62 goals)

Reserves - Division One

6th - 8 wins, 10 losses

Best & Fairest – Ryan Fitton

Leading Goalkicker – Peter Clatko (21 goals)

Thirds - Division Three

6th - 8 wins, 10 losses

Best & Fairest - Dan O'Connor

Leading Goalkicker – Jared Patira (66 goals)

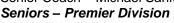
Under 19's- Division One

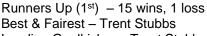
8th - 2 wins, 15 losses

Best & Fairest - Alex Van Veen

Leading Goalkicker – Isaac Heath (27 goals)













MANLY WARRINGAH

GIANTS

Gosford Wildcats

Senior Coach - Damian Tomsett

Seniors - Division Three

9th - 3 wins, 13 losses

Best & Fairest - Tom Paavola

Leading Goalkicker - Tim Eather (33

goals)

Womens - Division Two

Premiers (1st) – 9 wins, 3 losses Best & Fairest – Tess Mutton

Leading Goalkicker - Morgan Ross (28 goals)

Club Person of the Year - Lachlan Thompson

Holroyd-Parramatta Goannas

Senior Coach - Jack Schwarze

Seniors - Division One

9th - 5 wins, 13 losses

Best & Fairest - Arin Rickett

Leading Goalkicker - Ben Rogers (36 goals)

Reserves - Division Four

2nd - 12 wins, 4 losses

Best & Fairest - Jordan Pidgeon

Leading Goalkicker – Mark Hill (34 goals)

Thirds - Division Five

4th - 11 wins, 5 losses

Best & Fairest - Brett Rizzo

Leading Goalkicker – Nathan Petters (54 goals)

Under 19s - Division Two

Runners Up (1st) - 15 wins, 2 losses

Best & Fairest - Mitchell Sapiatzer

Leading Goalkicker – Stephen Smith (40 goals)

Club Person of the Year - Peter Taylor

Macquarie University Warriors

Senior Coach - Stuart Newman

Seniors - Division One

4th - 11 wins, 7 losses

Best & Fairest - Angus Rodgers & Tim

Cordner

Leading Goalkicker – Tim Cordner (25 goals)

Reserves - Division Four

Runners Up (1st) - 13 win, 4 losses

Best & Fairest - Ryan Ludowyke

Leading Goalkicker - James Coburn (26 goals)

Womens - Division One

5th - 5 win. 10 losses

Best & Fairest - Amanda Farrugia

Leading Goalkicker – Amanda Farrugia (18 goals)

Manly Warringah Giants

Senior Coach - Leigh Brain

Seniors - Premier Division

3rd - 13 wins, 3 losses

Best & Fairest - James Brain

Leading Goalkicker – Brayden Fowler (56 goals)

Reserves - Division Two

3rd - 10 wins, 6 losses

Best & Fairest – Robert Hart

Leading Goalkicker - Mitchell Bell (28 goals)

Thirds - Division Four

4th - 10 wins, 6 losses

Best & Fairest – Brad Dean

Leading Goalkicker – Cameron Gallo (46 goals)

Under 19's- Division One

6th - 6 wins, 12 losses

Best & Fairest - Greg Burke

Leading Goalkicker – Greg Burke (19 goals)

Womens - Division Two

6th - 7 wins, 6 losses

Best & Fairest - Holly Graham

Leading Goalkicker – Alicia Armitage (21 goals)

Club Person of the Year - Ash & Shelly Parker

Moorebank Magpies

Senior Coach - Chris Hunt

Seniors - Division Two

4th - 9 wins, 8 losses

Best & Fairest – Shaun Wicken

Leading Goalkicker - Daniel Saunders (21 goals)

Reserves - Division Four

12th - 2 wins, 15 losses

Best & Fairest - JamesBowman

Leading Goalkicker - Ben Dooley (11 goals)

Under 19's- Division Two

4th - 9 wins, 7 losses

Best & Fairest - Martin Faulkmer

Leading Goalkicker - Michael Togher (27 goals)

Womens- Division Two

 $8^{th} - 2$ wins, 11 losses

Best & Fairest - Jess Purcell

Leading Goalkicker - Erin McAlister (7 goals)

Newtown Breakaways

Senior Coach - Darren Lewtas

Womens - Division One

Premiers (2nd) - 12 wins, 3 losses

Best & Fairest - Frankie Hocking

Leading Goalkicker – Verna Iles (35 goals)

Womens - Division Two

7th - 3 wins, 10 losses

Best & Fairest - Steph Forster

Leading Goalkicker – Steph Foster (12 goals)





PENRITH

Nor-West Jets

Senior Coach - Chris Kyle

Seniors - Division Three

7th - 7 wins, 11 losses

Best & Fairest - Daniel Costa

Leading Goalkicker - Chris Collins

(17 goals)

Reserves - Division Five

6th - 6 wins, 8 losses

Best & Fairest - Troy Clent

Leading Goalkicker – Chris Kyle (18 goals)

Club Person of the Year - Seb Murray



North Shore Bombers

Senior Coach - Gareth Lawson

Seniors - Premier Division

8th - 3 wins, 13 losses

Best & Fairest - Teddy Strudwick

Leading Goalkicker - Daniel Roberts (17 goals)

Seniors - Division Two

6th - 6 wins, 11 losses

Best & Fairest - Jarryd Watters

Leading Goalkicker – Jarryd Watters (13 goals)

Reserves - Division Four

8th - 8 wins, 9 losses

Best & Fairest - Addison Hunter

Leading Goalkicker – Jake Colman (39 goals)

Under 19's- Division One

Premiers (1st) – 13 wins, 5 losses

Best & Fairest – Sudket Fraser-Krause

Leading Goalkicker – Angus Quail (23 goals)

Club Person of the Year - Stuart Kennedy

Pennant Hills Demons

Senior Coach - Chris Yard

Seniors - Premier Division

Premiers (3rd) – 12 wins, 32 losses,

1 draw

Best & Fairest - Tom Angel

Leading Goalkicker - Theo Moraitis (29 goals)

Reserves - Division One

Runners Up (3rd)- 12 wins, 6 losses

Best & Fairest – Brant Jack

Leading Goalkicker - Anthony Brawn (44 goals)

Thirds - Division Three

4th - 10 wins, 8 losses

Best & Fairest - Darren Boulet

Leading Goalkicker - Josh Mott (23 goals)

Fourths - Division Five

5th - 11 wins, 5 losses

Best & Fairest - Carter Mullins

Leading Goalkicker – Greg Hume (24 goals)

Under 19's- Division One

1st - 16 wins, 2 losses

Best & Fairest - Jordan Rene

Leading Goalkicker - Matthew Preen (48 goals)

Under 19's- Division Two

6th - 5 wins, 11 losses

Best & Fairest - Adrian Colautti

Leading Goalkicker - Callan McNeilage (12 goals)

Club Person of the Year - Allan Abbott

Penrith Rams

Senior Coach - Barry Denton

Seniors - Division Two

5th - 6 wins, 10 losses

Best & Fairest - Matthew

Laffan

Leading Goalkicker – Daniel McDonald (33 goals)

Reserves - Division Three

3rd - 11 wins, 6 losses

Best & Fairest – Matt Payne

Leading Goalkicker – Mitchell Stevens (52 goals)

Thirds - Division Five

2nd - 12 wins, 2 losses

Best & Fairest - Tayt Corless

Leading Goalkicker - Kevin Kirk (32 goals)

Under 19's- Division Two

3rd - 11 wins, 5 losses

Best & Fairest - Jacob Field

Leading Goalkicker – Luke Hyland (33 goals)

Women's - Division Two

Runners Up (4th) – 9 wins, 4 losses

Best & Fairest - Justine Vella

Leading Goalkicker – Jessie Burnham (37 goals) Club Person of the Year – Michael Brown



Randwick City Saints

Senior Coach - Marc Dragicevic

Seniors - Division Two

8th - 3 wins, 13 losses

Best & Fairest – Zac Jardine

Leading Goalkicker - Marc Dragicevic (28 goals)

Reserves - Division Four

11th - 2 wins, 14 losses, 1 draw

Best & Fairest - Luke Maunder

Leading Goalkicker – Jacob Macgregor (16 goals)

Thirds - Division Five

9th - 3 wins, 12 losses

Best & Fairest - David Coakley

Leading Goalkicker - Nicholas Gozzi (8 goals)

Southern Power

Senior Coach - Jack Dickens

Seniors - Division One

8th - 8 wins, 10 losses

Best & Fairest - Liam Hamling &

Reagan Sharpe

Leading Goalkicker – Daniel Turner

(27 goals)

Reserves - Division Four

 $10^{th} - 6$ wins, 12 losses

Best & Fairest - Barton Lynch

Leading Goalkicker - Barton Lynch (16 goals)

Under 19's- Division Two

5th - 5 wins, 11 losses

Best & Fairest - Josh Bloor

Leading Goalkicker - Conor McGee (15 goals)

Women's - Division Two

6th - 3 wins, 12 losses

Best & Fairest – Amy Kowski

Leading Goalkicker - Rheanna Lotter (10 goals)

South Coast

Senior Coach - David Frost

Under 19s - Division One

 7^{th} – 5 wins, 13 losses

Best & Fairest – James Bell

Leading Goalkicker – Samuel Wilson (23 goals)



St George Dragons

Senior Coach - Terry Mudge

Seniors - Premier Division

4th - 10 wins, 6 losses

Best & Fairest – Bryce Addison

Leading Goalkicker – Declan

Donohue (30 goals)

Reserves - Division One

7th – 8 wins, 10 losses

Best & Fairest – Jackson Okunbor

Leading Goalkicker – Jonathan Shineberg (23 goals)

Under 19's- Division One

4th – 10 wins, 8 losses

Best & Fairest - Onur Selvi

Leading Goalkicker - Riley Waters (23 goals)

Sydney University

Senior Coach - Ben Merson

Seniors – Premier Division 5th – 7 wins, 8 losses, 1 draw

Best & Fairest - Lachlan Maples

Leading Goalkicker – Tom Elkington (24 goals)

Reserves - Division One

Premiers (5th) - 10 wins, 8 losses

Best & Fairest - Michael Higgins

Leading Goalkicker – Chris Kendrick (17 goals)

Thirds - Division Three

Premiers (3rd) – 14 wins, 3 losses

Best & Fairest - Riordan Lee

Leading Goalkicker - Gabriel Robbie (68 goals)

Fourths - Division Four

7th - 10 wins, 7 losses

Best & Fairest - Michael Fogarty

Leading Goalkicker – Lachlan Godfrey (17 goals)

Fifths - Division Five

7th - 6 wins, 9 losses

Best & Fairest - Dale Halliday

Leading Goalkicker – Cameron Farmer (13 goals)

Under 19's- Division One

5th - 5 wins, 11 losses

Best & Fairest - Andrew Sierakowski

Leading Goalkicker – Nik Dale (25 goals)

Sydney University Women's

Senior Coach – Yucel Celenk

Womens - Division One

Runners Up (1st) – 11 wins, 2 losses Best & Fairest – Stephanie Walker Leading Goalkicker – Meredith Gray

(17 goals)





UNSW/ES Bulldogs

Senior Coach – Josh Parmenter Seniors - Premier Division

9th - 1 win. 15 losses

Best & Fairest - Tim Widmer

Leading Goalkicker - Ryan Farrelly (22 goals)

Reserves - Division One

10th - 0 win, 18 losses

Best & Fairest - Andrew Goodieson

Leading Goalkicker – Brady Dunn (14 goals)

Thirds - Division Three

10th - 3 wins, 14 losses

Best & Fairest - Aaron Bantoft

Leading Goalkicker - John Harding (22 goals)

Fourths - Division Five

Runners Up (3rd) - 11 wins, 3 losses

Best & Fairest - Jake Reid

Leading Goalkicker - John Hook and Sam Wright (47

goals)

Under 19's- Division One

Runners Up (2nd) - 13 wins, 4 losses, 1 draw

Best & Fairest - Justin Cann

Leading Goalkicker – Ben Davis (39 goals)

UNSW/ES Stingrays

Senior Coach - Tracey Kick Womens - Division One

3rd - 10 wins, 4 losses

Best & Fairest - Jacinda

Barclay

Leading Goalkicker - Sasha Banki (21 goals)

Womens - Division Two

9th - 1 wins, 13 losses

Best & Fairest - Erin Hodson

Leading Goalkicker - Kyrsty Bishop (4 goals)

UTS

Senior Coach - Nic Fosdike

Seniors - Premier Division

6th - 6 wins, 10 losses

Best & Fairest – Josh Maddox

Leading Goalkicker - Daniel

Breese (32 goals)

Reserves - Division One

2nd - 14 wins, 4 losses

Best & Fairest - Oliver Brecht

Leading Goalkicker - Edward Williams (30 goals)

Thirds - Division Three

Runners Up (1st) – 14 wins, 2 losses Best & Fairest – Richard Fitzgerald

Leading Goalkicker – Harold Sleigh (39 goals)

Fourths - Division Five

Premiers (1st) - 12 wins, 1 loss

Best & Fairest - Jacob Alsford

Leading Goalkicker - Lucas Wesney (26 goals)

Western Suburbs

Senior Coach - Kevin Eynaud

Seniors - Premier Division

7th - 4 wins, 12 losses

Best & Fairest – Taran Etto

Leading Goalkicker - Paul Bevan (42 goals)

Reserves - Division Two

7th - 5 wins, 11 losses

Best & Fairest - Tim Woods

Leading Goalkicker – Nicholas Armstrong (9 goals)

Thirds - Division Three

5th - 10 wins, 8 losses

Best & Fairest - Paul English

Leading Goalkicker - Matthew Eurell (62 goals)

Under 19's- Division Two

Premiers (2nd) - 13 wins, 4 loss

Best & Fairest - Kane Foreman

Leading Goalkicker - Ben Zoppo & Dom Kannan (25

goals)



UTS Shamrocks

Senior Coach - Natalie Middleton

Womens - Division Two

3rd - 9 wins, 4 losses

Best & Fairest – Lara Hilmi

Leading Goalkicker - Gillian Behan

(24 goals)

Club Person of the Year - Natalie Middleton



Western Wolves

Senior Coach - Andrew Taylor Seniors - Premier Division

4th - 8 wins, 6 losses

Best & Fairest - Lael Kassem Leading Goalkicker - Kate Lawson

(20 goals)



Wollondilly Knights

Senior Coach – Neil McGarrity

Seniors – Division Four

Premiers (3rd) – 11 wins, 6 losses

Best & Fairest – Russell Andrews

Leading Goalkicker – Jason

Haddock (40 goals)



Wollongong Saints Senior Coach – David Kennedy Womens – Division One

 7^{th} – 1 wins, 13 losses Best & Fairest – Jennifer Stanton

Leading Goalkicker - Catherine Stanton (8 goals)

BENCHMARKING

Competition (excluding Women's)

| Year | Total Clubs | Total Teams | Total Playing No's | Senior Teams | Senior Playing No's | U19s Teams* | U19s Playing No's* |
|------|----------------|----------------|--------------------------|-----------------|---------------------------|----------------|--------------------------|
| 2015 | 23 | 74 | 2763 | 59 | 2249 | 15 | 514 |
| 2014 | 23 | 74 | 2949 | 60 | 2417 | 14 | 532 |
| 2013 | 24 | 79 | 2977 | 62 | 2389 | 17 | 588 |
| 2012 | 23 | 80 | 3030 | 60 | 2361 | 20 | 669 |
| 2011 | 22 | 78 | 2914 | 59 | 2269 | 19 | 645 |
| 2010 | 22 | 71 | 2674 | 54 | 2097 | 17 | 577 |
| 2009 | 20 | 68 | 2451 | 49 | 1841 | 19 | 610 |
| 2008 | 20 | 63 | 2270 | 46 | 1739 | 17 | 531 |
| 2007 | 19 | 62 | 2155 | 45 | | 17 | |

^{*}Previously known as Under 18s

Divisionalisation

Divisionalisation was introduced in 2009 in an attempt to obtain more competitive competition across all grades.

This meant that the competitions became team based as opposed to club based.

Average Winning Margins

| | 2008 | 2009 | 2010 | 2011 | 2012 | 2013 | 2014 | 2015 |
|------------------|------|------|------|------|------|------|------|------|
| Premier Division | 48 | 45 | 55 | 48 | 60 | 49 | 43 | 48 |
| Division One | 78 | 55 | 51 | 47 | 50 | 47 | 27 | 38 |
| Division Two | 69 | 70 | 54 | 45 | 43 | 61 | 55 | 34 |
| Division Three | 87 | 63 | 59 | 55 | 72 | 64 | 55 | 42 |
| Division Four | 72 | 75 | 64 | 45 | 57 | 50 | 41 | 45 |
| Division Five | | | | 57 | 54 | 54 | 62 | 64 |
| U19 Division One | 42 | 65 | 55 | 43 | 67 | 65 | 45 | 41 |
| U19 Division Two | 47 | 59 | 71 | 66 | 61 | 36 | 49 | 65 |
| Women's Div One | | | | | | | 31 | 53 |
| Women's Div Two | | | | | | | 47 | 52 |

Wins & Percentage (excluding Premier Division & U19s)

| Wins | | <3 | 3-5 | 6-8 | 9-11 | 12-14 | >15 | Teams |
|--|---|---|---|---|--|--|--|----------------------------|
| 2008 | No | 7 | 4 | 5 | 7 | 5 | 8 | 36 |
| | % | 19 | 11 | 14 | 19 | 14 | 22 | |
| 2009 | No | 6 | 8 | 5 | 8 | 6 | 6 | 39 |
| | % | 15 | 21 | 13 | 21 | 15 | 15 | |
| 2010 | No | 4 | 9 | 8 | 9 | 9 | 6 | 45 |
| | % | 9 | 20 | 18 | 20 | 20 | 13 | |
| 2011 | No | 6 | 7 | 10 | 11 | 11 | 3 | 48 |
| | % | 12 | 15 | 21 | 23 | 23 | 6 | |
| 2012 | No | 6 | 7 | 10 | 10 | 9 | 7 | 49 |
| | % | 12 | 14 | 20 | 20 | 18 | 14 | |
| 2013 | No | 7 | 6 | 10 | 11 | 12 | 4 | 50 |
| | % | 14 | 12 | 20 | 22 | 24 | 8 | |
| 2014 | No | 5 | 10 | 7 | 9 | 12 | 7 | 50 |
| | % | 10 | 20 | 14 | 18 | 24 | 14 | |
| 2015* | No | 7 | 10 | 15 | 22 | 11 | 1 | 66 |
| | % | 11 | 15 | 21 | 34 | 17 | 2 | |
| Percentage | | <50 | 50-100 | 100-150 | 150-200 | 200-300 | >300 | |
| | | | | | | | 2 000 | |
| 2008 | No | 8 | 8 | 6 | 5 | 5 | 4 | 36 |
| | No % | 22 | | 6 17 | | 5 14 | 4 11 | 36 |
| 2008 | % No | 22 8 | 8 | 6 17 8 | 5 14 4 | 5 14 6 | 4 11 3 | 36 39 |
| 2009 | % | 22 | 8 22 | 6 17 | 5 14 | 5 14 | 4 11 3 8 | |
| | % No % No | 22 8 21 7 | 8 22 10 26 15 | 6 17 8 21 8 | 5 14 4 10 8 | 5 14 6 15 5 | 4 11 3 | |
| 2009 | % No % No % | 22 8 21 7 16 | 8 22 10 26 15 33 | 6 17 8 21 8 18 | 5 14 4 10 8 18 | 5 14 6 15 5 | 4 11 3 8 | 39 45 |
| 2009 | % No % No No No | 22 8 21 7 16 6 | 8 22 10 26 15 33 15 | 6 17 8 21 8 18 | 5 14 4 10 8 18 4 | 5 14 6 15 5 11 | 4 11 3 8 2 4 | 39 |
| 2009 2010 2011 | % No % No % No % | 22 8 21 7 16 6 13 | 8 22 10 26 15 33 15 31 | 6 17 8 21 8 18 18 38 | 5 14 4 10 8 18 4 8 | 5 14 6 15 5 11 4 | 4 11 3 8 2 4 1 | 39 45 48 |
| 2009 | % No % No % No No | 22 8 21 7 16 6 13 8 | 8 22 10 26 15 33 15 | 6 17 8 21 8 18 18 38 | 5 14 4 10 8 18 4 8 2 | 5 14 6 15 5 11 4 8 | 4 11 3 8 2 4 1 2 2 | 39 45 |
| 2009 2010 2011 2012 | % No % No % No No % No % | 22 8 21 7 16 6 13 8 | 8 22 10 26 15 33 15 31 16 33 | 6 17 8 21 8 18 18 38 13 27 | 5 14 4 10 8 18 4 8 2 4 | 5 14 6 15 5 11 4 8 8 | 4 11 3 8 2 4 1 2 2 | 39 45 48 49 |
| 2009 2010 2011 | % No % No % No % No % No % No | 22 8 21 7 16 6 13 8 16 | 8 22 10 26 15 33 15 31 16 33 | 6 17 8 21 8 18 18 38 13 27 | 5 14 4 10 8 18 4 8 2 4 | 5 14 6 15 5 11 4 8 8 16 5 | 4 11 3 8 2 4 1 2 2 4 1 | 39 45 48 |
| 2009 2010 2011 2012 2013 | % No % No % No % No % No % No % | 22 8 21 7 16 6 13 8 16 10 20 | 8 22 10 26 15 33 15 31 16 33 12 24 | 6 17 8 21 8 18 18 38 13 27 13 26 | 5 14 4 10 8 18 4 8 2 4 9 | 5 14 6 15 5 11 4 8 8 8 16 5 | 4 11 3 8 2 4 1 2 2 4 1 2 | 39 45 48 49 50 |
| 2009 2010 2011 2012 | % No | 22 8 21 7 16 6 13 8 16 10 20 6 | 8 22 10 26 15 33 15 31 16 33 12 24 | 6 17 8 21 8 18 18 38 13 27 13 26 | 5 14 4 10 8 18 4 8 2 4 9 18 | 5 14 6 15 5 11 4 8 8 8 16 5 | 4 11 3 8 2 4 1 2 2 4 1 2 | 39 45 48 49 |
| 2009 2010 2011 2012 2013 2014 | % No | 22 8 21 7 16 6 13 8 16 10 20 6 12 | 8 22 10 26 15 33 15 31 16 33 12 24 17 | 6 17 8 21 8 18 18 38 13 27 13 26 11 | 5 14 4 10 8 18 4 8 2 4 9 18 11 22 | 5 14 6 15 5 11 4 8 8 16 5 10 4 | 4 11 3 8 2 4 1 2 2 4 1 2 2 | 39 45 48 49 50 |
| 2009 2010 2011 2012 2013 | % No | 22 8 21 7 16 6 13 8 16 10 20 6 | 8 22 10 26 15 33 15 31 16 33 12 24 | 6 17 8 21 8 18 18 38 13 27 13 26 | 5 14 4 10 8 18 4 8 2 4 9 18 | 5 14 6 15 5 11 4 8 8 8 16 5 | 4 11 3 8 2 4 1 2 2 4 1 2 | 39 45 48 49 50 |

^{*}From 2015 included women's

Club Success

| Club | Last Senior Finals | Last Senior Premiers | Last Any Premiers | Club | Last Senior Finals | Last Senior Premiers | Last Any Premiers |
|-----------------|--------------------------|----------------------------|----------------------|-----------------|--------------------------|----------------------------|----------------------|
| Balmain | 2015 | 2014 | 2014 - Sen | Pennant Hills | 2015 | 2008 | 2015 - Sen |
| Blacktown | 2015 | 2013 | 2015 - Sen | Randwick City | 2014 | 2014 | 2014 - Sen |
| Camden | 2015 | Nil | Nil | Penrith | 2015 | 2011 | 2012- Res |
| Campbelltown | 2015 | 1999 | 2011 – U18s CC | South Coast | Nil | Nil | Nil |
| East Coast | 2015 | 2011 | 2012- U18D1 | Southern Power | 2013 | 2013 | 2014 – Wom D2 |
| Gosford | 2013 | Nil | 2015 - Wom | St George | 2015 | 1993 | 2014 – U19s D1 |
| Holroyd-Parra | 2014 | 2001 | 2001- Sen | Sydney Uni | 2015 | 2005 | 2015 - Res |
| Macquarie Uni | 2015 | 2009 | 2009- Sen | UNSW/ES | 2013 | 2012 | 2012-Sen |
| Manly Warringah | 2015 | 2014 | 2014 - Sen | UTS | 2010 | 2010 | 2015 – Div 5 |
| Moorebank | 2015 | 2010 | 2011 – Res | Western Suburbs | 2014 | 1996 | 2015 – U19s D2 |
| Nor West | 2014 | 2006 | 2006- Sen | Wollondilly | 2015 | 2014 | 2015 - Sen |
| North Shore | 2013 | 2007 | 2015 – U19s D1 | | | | |