

INSIDE Player interviews Match results Team lists

# ONE LAST SHOT

#### TEAMS THIS WEEKEND WON'T GO DOWN WITHOUT A FIGHT

Only three teams remain in the Premier Division Competitions, whilst this weekend will see the culmination of the Lower Division Competitions for 2010.

It will be a repeat of the Premier Division Qualifying Final with Western Suburbs and East Coast Eagles clashing for the right to take on Sydney University in the Grand Final. The Magpies got the points a fortnight ago and will enter the game with plenty of confidence, despite their loss to the Sydney University last Saturday. The Eagles on the otherhand will not give up their crown easily and this contest is expected to go down to the wire.

Sydney University will be awaiting the winner of the Division One Preliminary Final between minor premiers UTS and Manly Warringah. Manly Warringah will enter the game on a high after eliminating Macquarie University with a goal after the siren. UTS on the other hand will be smarting from their defeat at the hands of the Students and will be keen to earn another shot at them.

The seasons two best teams in Division Two will play off in the decider when Southern Power and UTS do battle. There has been very little between these two sides this year however Power have current bragging rights having one two of the three contests.

In Division Three, Moorebank Sports will do battle with Penrith. Moorebank Sports were Minor Premiers however Penrith will enter the game on a high having already eliminated Southern Power and UTS.

Auburn will be looking to finish their first season on a high by claiming the Division Four title. The Tigers have had an unbeaten season to date however their opponents Moorebank Sports have come the closest to lowering their colours in Round 17.

In the Under 18's Premier Cup Preliminary Finals Minor Premiers St George and reigning premiers North Shore will both be looking to advance to the Grand Final and a shot at Sydney University.

In the Under 18's Challenge Cup Grand Final Penrith and Holroyd Parramatta will do battle. Penrith have been the dominant team all year and will be looking to become unbeaten Premiers however the Goannas will be keen to cause the upset.

See you at the footy.





Officeworks - A trusted partner in the publication of the Football Record. Record cover photo's courtesy of Michael Vettas.



## WHAT'S ON THIS WEEK

## FINALS FIXTURE WK3 FINALS FIXTURE WK4

Saturday, 11 September **Lower Division Grand Finals Blacktown Olympic Park** 

**Division Two** 

Southern Power vs UTS @ 3pm

**Division Three** 

Moorebank Sports vs Penrith @ 12.40pm

**Division Four** 

Auburn vs Moorebank Sports @ 10.20am

**U18 Challenge Cup** 

Penrith vs Holroyd-Parramatta @ 8.15am

Sunday, 12 September **Preliminary Finals** Blacktown Olympic Park

**Premier Division** 

Western Suburbs vs East Coast Eagles @ 2.15pm

**Division One** 

UTS vs Manly-Warringah @ 12pm

**U18 Premier Cup** 

East Coast Eagles vs North Shore @ 10am

Saturday, 18 September Premier Division Grand Final Blacktown Olympic Park

#### **Premier Division**

Sydney University vs Winner of Western Suburbs v East Coast Eagles @ 2.30pm

#### **Division One**

Sydney University vs Winner of UTS v Manly-Warringah @ 11.45am

#### U18 Premier Cup

Sydney University vs Winner of East Coast Eagles v North Shore @ 9.30am



## RECREATIONAL FOOTBALL



Competition Locations: Centennial Park, Rozelle, Sutherland, Manly, Pennant Hills

WHEN: Various Weeknights START DATE: From October 7, 2010

**LENGTH:** Ten Weeks **CONTACT:** Troy Luff: troy34@aflpa.com.au

## PAST FINALS RESULTS

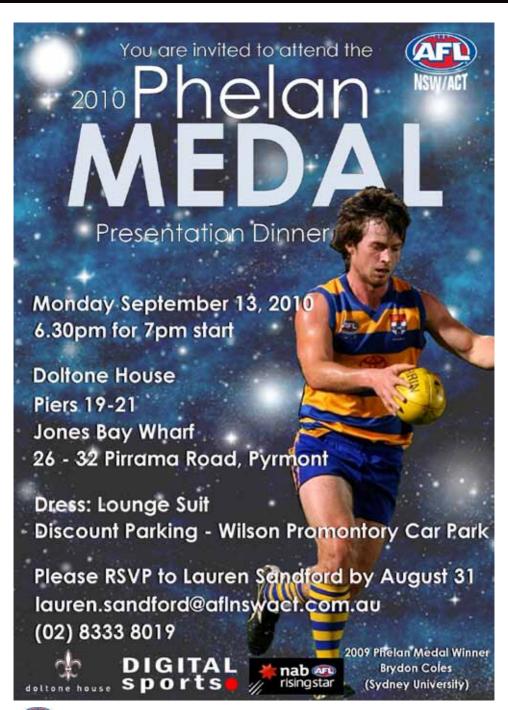
#### AFL SYDNEY PREMIER DIVISION (formerly Sydney Football League) PRELIMINARY FINALS

2009 Blacktown UNSW/ES 12.7.79 def Western Suburbs 9.11.65 2008 Henson Park East Coast 18.14.122 def. UNSW/ES 11.11.77 2007 Henson Park North Shore 18.13.121 def. Pennant Hills 11.10.76 2006 Henson Park Pennant Hills 19.14.128 def. Western Subs 6.6.42 2005 Henson Park North Shore 13.12.90 def. Pennant Hills 6.11.47 2004 Henson Park St George 8.8.56 def. UNSW/ES 5.7.37 2003 Monarch Field UNSW/ES 12.10.82 def. St George 5.6.36 2002 Roger Sheeran UNSW/ES 18.10.118 def. St George 9.10.64 2001 Roger Sheeran Campbelltown 15.13.103 def. St George 9.14.68 2000 Roger Sheeran North Shore 15.8.98 def. St George 11.8.74 1999 Roger Sheeran Balmain 17.17.119 def. Pennant Hills 15.10.100 1998 Wagener North Shore 13.17.95 def. Balmain 18.9.117 1997 Wagener Balmain 21.16.142 def. North Shore 11.6.72 1996 Wagener Pennant Hills 16.12.108 def. St George 7.10.52 1995 Monarch Field Pennant Hills 15.12.102 def. Baulkham Hills 8.8.56 1994 Macq Fields North Shore 18.13.121 def. Western Subs 8.12.60 1993 Gore Hill North Shore 26.16.172 def. Western Subs 13.15.93 1992 Wagener North Shore 19.21.135 def Western Subs 15.16.106 1991 Football Park Holroyd Parra 19.12.126 def Western Subs 14.11.95 1990 Erskinville North Shore 16.13.109 def Campbelltown 14.6.90 1989 Erskinville North Shore 25.23.173 def St George 10.12.72 1988 Erskinville Campbelltown 19.12.126 def North Shore 13.12.90

# AFL SYDNEY DIVISION TWO (formerly Sydney Football Association & AFL Sydney First Division) GRAND FINALS

2009 Blacktown Mac Uni 11.15.81 def UTS 8.5.53 2008 Mahoney Park UTS 13.16.94 def. Manly-Warr 11.12.78 2007 Kelso Oval Manly-Warr 10.14.74 def. Southern Shar 9.9.63 2006 Kelso Oval UTS 9.12.66 def. Sydney Uni 6.4.40 2005 Kelso Oval Sydney Uni 13.8.86 def. UTS 10.6.66 2004 Kelso Oval Wollongong 9.6.60 def. Sydney Uni 7.8.50 2003 Kelso Oval Sydney Uni 10.15.75 def. UNSW/ES 8.5.53 2002 Village Green UNSW/ES 18.14.122 def. Sydney Uni 8.6.54 2001 Gipps Rd Holroyd-Parra 14.10.94 def. Wollongong 11.11.77 2000 Sydney Uni Macquarie Uni 14.15.99 def. Sydney Uni 12.7.79 1999 Gipps Rd Macquarie Uni 10.9.69 def. Sydney Uni 7.11.53 1998 Gipps Rd Macquarie Uni 19.8.122 def. Sydney Uni 8.12.60 1997 Roger Sheeran Sydney Uni 13.13.91 def. Manly-Warr 12.8.80 1996 Gipps Rd Manly-Warr 23.17.155 def. Uni of NSW 11.9.75 1995 Rosedale Manly-Warr 20.20.140 def. Uni of NSW 6.6.42 1994 Wagener Uni of NSW 15.18.108 def. Wollongong 14.13.97 1993 Wagener Uni of NSW 15.12.102 def. Balmain 8.16.64 1992 Erskinville Balmain 14.14.98 def Manly Warr 4.9.33 1991 Mac Uni Baulkham Hills 15.19.109 def Balmain 12.17.89 1990 Erskinville Manly Warr 15.13.103 def Balmain 15.9.99 1989 Erskinville Balmain 13.14.92 def Manly Warr 5.17.47 1988 Erskinville Balmain 16.13.109 def Manly Warr 6.10.46 1987 Erskinville Sydney Uni 25.9.159 def Bankstown 13.19.97





# TEAM OF THE YEAR NOMINATIONS

| DEFENDERS (6 TO B   | E SELECTED)       |                    |                   |
|---------------------|-------------------|--------------------|-------------------|
| ROHAN BATES         | BALMAIN DOCKERS   | ROWAN BILKEY       | EAST COAST EAGLES |
| RYAN BOTTIN-NOONAN  | CAMPBELLTOWN      | DAMIAN DELL'AQUILA | PENNANT HILLS     |
| DECLAN DONOHUE      | ST GEORGE         | CHRIS JORDAN       | CAMPBELLTOWN      |
| JEREMY KIEL         | UNSW/ES           | ROHAN LILLY        | WESTERN SUBURBS   |
| BEN PHYSICK         | EAST COAST EAGLES | RON WASON          | NORTH SHORE       |
| KIERAN WRIGHT       | PENNANT HILLS     |                    |                   |
| MIDFIELDERS (8 TC   | BE SELECTED)      |                    |                   |
| MIKE BEARDSLEY      | EAST COAST EAGLES | DAMIEN BOWLES      | EAST COAST EAGLES |
| SAM CARRUTHERS      | NORTH SHORE       | MATT EDWINS        | CAMPBELLTOWN      |
| CHAD FLETCHER       | BALMAIN DOCKERS   | PETER KEFALAS      | UNSW/ES           |
| DAVID LINSEN        | WESTERN SUBURBS   | BEN MANKARIOUS     | SYDNEY UNIVERSITY |
| ADAM MCCONNOCHIE    | SYDNEY UNIVERSITY | TIM SCHMIDT        | BALMAIN DOCKERS   |
| DANIEL SPITERI      | EAST COAST EAGLES | JEREMY STILLER     | NORTH SHORE       |
| DWAIN WATKINS       | WESTERN SUBURBS   |                    |                   |
| FORWARDS (6 TO E    | BE SELECTED)      |                    |                   |
| BEN ABSOLUM         | WESTERN SUBURBS   | BEN ATTWOOD        | NORTH SHORE       |
| NICK DAVIS          | BALMAIN DOCKERS   | PETER DUGMORE      | EAST COAST EAGLES |
| MARK EGAN           | SYDNEY UNIVERSITY | MATT EURELL        | WESTERN SUBURBS   |
| ALEX LEE            | SYDNEY UNIVERSITY | OWEN LOVE          | CAMPBELLTOWN      |
| LACHLAN PRYOR       | NORTH SHORE       | JAMIE VLATKO       | EAST COAST EAGLES |
| MATTHEW WITHERS     | WESTERN SUBURBS   |                    |                   |
| RUCKMEN ( 2 TO BE   | SELECTED)         |                    |                   |
| LUKE BILBE          | PENNANT HILLS     | JANIS BLUMS        | BALMAIN DOCKERS   |
| TOM ELKINGTON       | SYDNEY UNIVERSITY | RUSSELL GRIGG      | NORTH SHORE       |
| MICHAEL HOLMES      | ST GEORGE         | BILL LAFFERTY      | WESTERN SUBURBS   |
| EARL SHAW           | UNSW/ES           |                    |                   |
| COACH ( 1 TO BE SEI | LECTED)           |                    |                   |
| TREVOR BURNETT      | WOLLONGONG        | MICHAEL CAREY      | UNSW/ES           |
| SHANE DEMIR         | ST GEORGE         | KEVIN EYNAUD       | PENNANT HILLS     |
| NIC FOSDIKE         | BALMAIN DOCKERS   | GLENN GARNER       | EAST COAST EAGLES |
| ROHAN GRAHAM        | NORTH SHORE       | RADLEE MOLLER      | CAMPBELLTOWN      |
| ROGER MOTEN         | SYDNEY UNIVERSITY | CRAIG TOGNOLINI    | WESTERN SUBURBS   |
| UMPIRE ( 1 TO BE SI | ELECTED)          |                    |                   |
| NATHAN ELSWORTHY    | CARL FLETCHER     | JUSTIN FOX         |                   |
| MATT GESTIER        | ANTON LEWIS       | MICHAEL PECK       |                   |

# PAST PHELAN/SNOW MEDAL WINNERS

| Phelan Medal                     |      | Snow Medal                      |
|----------------------------------|------|---------------------------------|
| Brydon Coles – Sydney University | 2009 | Tyrone Armitage — Manly - Warr  |
| Matthew Carey—Pennant Hills      | 2008 | Andrew Davis — UTS              |
| Charlie Richardson—Pennant Hills | 2007 | Jason Philp — Southern Sharks   |
| Troy Luff—UNSW/ES                | 2006 | Jason Philp — Southern Sharks   |
| Dean Davies—North Shore          | 2005 | Alex Lee — Manly-Warr           |
| Stephen Pech—UNSW/ES             | 2004 | Rodney Craig — Southern Sharks  |
| Jason Turner—Campbelltown        | 2003 | Andrew Bawden — Southern Sharks |
| Troy Luff—Balmain                | 2002 | Trevor Burnett — Wollongong     |
| Jason McPherson—UNSW/ES          | 2001 | Trevor Burnett — Wollongong     |
|                                  |      | Phillip Cianci — Macquarie Uni  |
| Mark Mackenzie—Balmain           | 2000 | Salem Kassem — Holroyd-Parra    |
| Trevor Burnett—Campbelltown      | 1999 | Mark Knight — Uni of NSW        |
| Jarrod Crosby—Baulkham Hills     | 1998 | Grant Campbell — Wollongong     |
| Simon Wilson—St George           | 1997 | Peter Robertson — Manly-Warr    |
| Joe Cormack—Western Suburbs      | 1996 | Stephen Byrnes — Uni of NSW     |
| Graham Jones—Baulkham Hills      | 1995 | Stephen Byrnes — Uni of NSW     |
| Chris O'Dwyer—East Sydney        | 1994 | David Armstrong — Penrith       |
| Tony Quinn—St George             | 1993 | Mick Schow — Wollongong         |
| Darren Oates—St George           | 1992 | Tim Anderson — Manly-Warr       |
| Lee Campbell—Campbelltown        |      |                                 |
| David West—St George             | 1991 | Trevor Burnett — Wollongong     |
| Michael Davis—Sydney Uni         | 1990 | Doug Scholz — Baulkham Hills    |
| Rod Podbury—Campbelltown         |      |                                 |
| Michael Porta—Holroyd-Parra      | 1989 | Paul Annett — Uni of NSW        |
| Gary Spillane—Pennant Hills      | 1988 | Fred Hummell—Balmain            |
| Rod Podbury—Campbelltown         | 1987 | Tim Driscoll—Sydney Uni         |
| Rod Podbury—Campbelltown         | 1986 | Clauvis Zaarour—Manly-Warr      |
| Frank Gleeson—Balmain            | 1985 | Rob Heyblok—Macquarie Uni       |
| Graham Jones—Western Suburbs     | 1984 | Andy Horton—Liverpool           |
| Michael Toy—Pennant Hills        | 1983 | Reinhart Schuster—Liverpool     |
| Rod Podbury—Bankstown Sports     |      |                                 |
| John Pilkington—Newtown          | 1982 | Ted Dolkens—Manly-Warr          |
| Laurie Axford—East Sydney        | 1981 | Ken Westwood—Bankstown Sports   |
|                                  |      | Guy Wynn—St Ives                |
| John Pilkington—Newtown          | 1980 | Steve Podbury—Bankstown Sports  |
| Rob Claridge—East Sydney         | 1979 | Peter Moggarch—Sydney Uni       |
| Jack McCormack—Southern Dist.    | 1978 | Peter Ord—Macquarie Uni         |
| Dale Dalton—St George            | 1977 | Noel Chin-Chen—Warringah        |

## PLAYER PROFILE



Name: Ryan Silvester

Club: East Coast Eagles

Age: 25

Nickname: Silvo

Goals this year: Win a flag

What specialty dish do you cook: Cereal with

milk

Pre-match meal: lasagne

Favourite food: lasagne

Dream car: black Range Rover

The AFL team I support is: West Coast

Favourite playing position: Half forward

Most difficult opponent: Alex Lee

Best AFL Sydney player seen: Jamie

Vlatko

**Occupation:** Student

Last CD bought: Crystal Castles 2

Which boots do you wear: Puma

Favourite movie: dumb and dumber

Do you wear your socks up or down: down

Favourite fruit: not much of a fruit fan

Most annoying teammate: Mark Goodey

Favourite fast food: KFC

Funniest teammate: Mark Goodey

The last book I read was: Wayne Carey - The

Truth Hurts, Good read.

Do you have any pre-match superstitions: no

Most embarrassing football moment:

celebrating a point

Best football asset: endurance

Greatest football achievement: 2005 WAFL

Reserves Premiership

Best football advice given to you: work hard,

get the results

Worst injury: broken arm



www.sydneyafl.com.au www.aflnswact.com.au

# MARK GOODEY (EAST COAST EAGLES)



# AFL Sydney on Foxtel

Don't miss any of the excitement of the AFL Sydney competition on Channel 518 on Friday night from 6:30pm to 7:30pm.

The match of the week is also available to view online: www.sydneyafl.com.au and click on AFL Sydney TV.

**Western Suburbs v East Coast Eagles** 



THE MEAN FIDDLER 
Cnr Commercial and Windsor Road, Rouse Hill 
Phone



#### NOR-WEST **MAGPIES** EAST COAST

On a wet and windy day at Bruce Purser It was a weekend of mixed fortunes for the bat n. Any of various nocturnal flying Reserve, Western Suburbs came oh so close Eagles in week 2 of the Finals series. The mammals of the order Chiroptera, having to gaining direct entry into this year's Grand under 18's were looking to book a spot in membranous wings that extend from the Final. Against top team Sydney University the big dance but fell short to the Students forelimbs to the hind limbs or. the Magpies had to contend with difficult whilst the Premier Division dug deep to score conditions. Kicking against the breeze in the a glorious victory over the Demons. Huge Another accurate definition would be, the first quarter the Magpies responded well to congratulations should go to the Sydney kryptonite of the Nor-West Jets. Not since an early Uni goal and actually had the better University football club on the fantastic effort 2002 have the Jets knocked off UTS in Division of the quarter. They went in at quarter time of getting three teams through to the main 2, but we all know the story with Holroyd-3 points down but inaccurate kicking was just event. during the match.

to think about. Dave Linsen put in another for the challenge. tremendous display winning the ball time And it is another do or die game for the PD Johno Dowl and playmaker Josh Howe, fresh and time again out of the centre. He and Eagles. Whilst last week's game was a cliff from a 6 week day spa out in the field. With Medair Kassem along with Dwain Watkins hanger, for the boys to get through in the overnight rain turning the pristine Gipps Road gave the side every opportunity to win in a manner they did shows a determination that surface into a Dead 6 at best, this was shaping centre square clearance that was fit only for is required in finals football. The boys will hold as a battle of attrition between 2nd and 4th. mud wrestling. After an early goal to Uni the bitter memories of the sub standard effort The first quarter started as expected, with Magpies turned up the pressure putting on they showed against the Magpies two weeks both sides settling into the pace of the game, three goals to grab a 21 point lead by the ago and will go into this game with a renewed and nervous energy and a wet ball making for halfway point of the quarter and things looked confidence. The Eagles have struggled plenty of mistakes. UTS showed their depth very rosy. However the boys failed to land the throughout 2010 with a string of injuries but and flexed their muscle in the second term, killer blow and let the Students kick 4 goals a number of players are finding fitness at the and if not for the swirling conditions, may to go in to the last change 2 points in front. right end of the season. They had given the Students a sniff of victory Thank you to all of the volunteers who have Coach Bull asked his players to dig deeper in and some momentum but with the breeze in helped out on the gate in the finals, and also the all important premiership quarter, and the last quarter were confident of prevailing, to our fantastic volunteer base that has been knew a huge turn around was needed to bring When Ben Absolum goaled from the boundary on board all year. line to put the side in front Magpies fortunes were again on the rise but despite having the ball down their end the boys couldn't put the Students away and they scored 2 breakaway goals to break Magpie spirits.

The loss was certainly a major disappointment but there was a lot of positives to take out of the game and certainly no reason to be too disheartened. The side has earned its second chance this year and must steel itself not to let the disappointment of defeat affect its goals for the rest of the finals. Last year the boys failed to rebound in the Preliminary Final and missed out on the chance to win the flag. This will be foremost in their minds as they again tackle last years' premiers East Coast Eagles for the chance to again take on Sydney University in the Grand Final.

the first of the little things that beset them Both Eagles teams will take to the field this happen come finals. weekend for one last crack at the Grand Final. The feeling was positive in the Jets camp on A strong second quarter with the breeze saw The under 18s will look to regain some form Saturday, as they faced the task of knocking them go in at half time with a 15 lead and the in the game against North Shore. In Round 7, off the Bats, with the victor earning the right Magpie supporters gave them a rousing cheer the Bombers recorded a 7 point victory over to meet Southern Power in the big dance at off the ground. Matt Eurell was dangerous the Eagles and again in round 15, the Bombers Blacktown. Missing from the previous week in front of goal and Eid Kassem and Darryn took the points with a 25 point victory. It will were key players Marty Ingham and Sam Cresswell were also giving the Students plenty take a big effort but the Eagles will be primed Makins, as well as key position player Andrew

## GOANNAS

The club wishes our Under 18 team the best of luck today as they take on Penrith in the Grand Final. Mark Johnston has done a tremendous Webster and Pascoe out of the ruck. In the job with the team over the last two years, end it wasn't enough, UTS 14.14-98 to Norand their spot on the biggest stage has been well earned. With a number of these players moving into senior footy next year, the club's future is in good hands.

The boys earned their place in the grand final in tough conditions at Gipps Road. In a low scoring affair, the boys made a slow start, and but well within touch. The third quarter is known as the premiership quarter, and the Goannas showed why, blitzing the Power to take the lead, and then holding on in a tense last quarter to record a fantastic win

Parramatta the week before, anything can

Travers, but welcomed back centre bison have put the result out of the Jets' hands. the game back to a level surface. The Jets added an early goal, but UTS were punishing Nor-West with their costly turnovers. With a massive 43 point gap at the last break, and with the wind advantage in the last, Bull and Hillier threw caution to the wind, and changed West 6.7-43.

The Jets have had an incredible 2010, making the Division 2 preliminary after contesting the Division 3 prelim in 2009, and 10 wins for their Division 4 team, and can look forward to 2011 with great confidence. The Jets farewell with a hard fought win over Southern Power Joel Bunce and Chris Graf, as well as Club co-captain Jack Pascoe, and all-time leading goalkicker and dual premiership player Luke were behind at each of the first two breaks, Ayling, and thank all four players for their services to the club, and wish them all the best in their future endeavours.



#### PENRITH MOOREBANK UMPIRING

going down to the Bats in their previous reemergence of our senior's reserves. two meetings this year, Penrith went in as underdogs, however, they bounced out of Whilst 2009 saw neither senior team achieve The winner of this prestigious award will be booting three goals in the slippery conditions. managed to field a team who gave their all. long break. The match was won in the third Blacktown Olympic Park. term as Penrith, with the scent of a grand final berth in their nostrils, raced away to boot five Seniors will take on Penrith who have been the home and away season. Whilst the Rams on the day. will again go in as underdogs, they will be determined to take out the club's first senior The club would like to thank our major will be a great day in their history.

The Penrith Rams would like to acknowledge day and the boys can do you proud. the continued support of our major partners. IGA Signature, Ice Break Ice Coffee, Goulburn Valley and the Red Cow Inn.

## SYDNEY UNI

Terrific effort for the Club - three teams all straight into the GF! All matches were hard fought encounters in difficult conditions, showing plenty of grit and determination. The opportunity to raise the premiership cup in the top flight competition for just the second time in the club's history is truly exciting for all the players and supporters who have helped make the club what it is today. Good luck to the competing teams this weekend, we're eagerly waiting whoever will be joining us in the big one!

first senior grand final in 17 years after a 23 process with a focus on youth. In 2008 we Sydney Umpires Group would like to point victory over UTS in the Preliminary achieved our first goal of forming our first congratulate the following umpires who have Final on Saturday at Gipps Rd Oval. After under 18's team and in 2009 we saw the been nominated for the Umpire of the Year

the blocks to boot the first three goals of the their aim of making the finals our under 18's announced at the 2010 Phelan Medal Award match to eventually take a 13 point lead at did so in only their second year. 2010 saw Night. We wish the following umpires the very the first break, with nippy rover Ben Robinson our 18's struggle again however they always best of luck: The second term was an even affair with both Seniors though have shown the improved Nathan Elsworthy - Carl Fletcher - Justin Fox teams trading goals, before a long range effort depth at the club which is solely due to Matt Gestier - Anton Lewis - Michael Peck right on half time by Max McNamara saw the our focus on youth and have both teams Rams extend their lead to 19 points at the competing in the Grand Final this weekend at The AFL Sydney Umpires group would also

goals to one and take an unassailable 47 point be our hardest opponent all year right from Throughout the 2010 season Roy has three quarter time lead. The Bats fought back our first practice match to our last game at continued to work hard at developing his hard in the final term with four unanswered Rosedale. Reserves will take on the new umpiring skills and this coupled with his goals as the young Rams tired, but the game Auburn team who are at this stage still support and assistance to the broader had already been sewn up. Penrith now unbeaten and whilst deserving the tag of umpiring group makes him a very worthy take on minor premiers Moorebank Sports, favorites our boys are confident of causing an winner - congratulations! Good Luck to every another side that defeated them twice during upset and getting the club off to a good start umpire who has worked hard throughout the

flag since 1991. The U/18's have the chance sponsors Moorebank Sports for their support END OF SEASON EVENTS to take home the first flag of the AFL Sydney this year along with Joe Vella who has put season as they front up to Holroyd-Parramatta together a comprehensive photo collection President's Night in the grand final. Although the young Rams of our year to date and also Paul Haigh at The Grand Final appointments will be side have remained undefeated throughout the Liverpool Champion for the non stop announced at President's Night on Tuesday the season, the Goannas have come the promotion of our club through the local 14th September. This year the event will be closest to knocking them off this year, and a media. Lastly we would like to thank all of the held at the NSW Leagues Club, in the city. tough battle is expected in what the club hope people who have supported us over the past Tickets are \$60 per person for a buffet dinner four years and we hope you are there on the and payment is due now.



Photo of: Daniel Gojanovic

The IGA Penrith Rams have qualified for their Four years ago our club started a rebuilding The committee and members of the AFL Award by the AFL (NSW/ACT).

like to congratulate the "Hoyts Umpire of the Month" - Roy Goh.

year and been rewarded with a Grand Final appointment this weekend.

#### **Presentation Night**

With the season over and summer around the corner, celebrate the achievements of the group at Presentation Night, on Saturday 9th October. This event will be held at Chatswood Golf Club and the ticket price of \$90 includes a three course dinner, beer, wine and soft drinks. Partners are welcome. Payments are required by 23rd September. Please RSVP to Alison Stevens or Frank Dicosmo at social@ nswafua.com.au or on the RSVP sheets at training.

#### **Grand Final Night**

It is an NSWAFUA tradition that after the Premier Division Grand Final day (Saturday 18th September), all umpires (regardless of whether they have umpired that day) come together and celebrate the season. This year the drinks will be held at The Duke of Edinburgh Hotel, 148 Enmore Rd, Enmore, from 6:30pm.

## **UMPIRING**

#### **Division Two**

Southern Power vs UTS @ 3pm

Field: Carl Fletcher (12), Alex Manfred (14),

Matthew Baigent (17)

Boundary: Angus Heritage, Shane McSpeerin

Goal: Anna Lashko. Emma Polette Emergency: James McBrien (21)

#### **Division Three**

Moorebank Sports vs Penrith @ 12.40pm Field: Michael O'Grady (10), Chris Hayter (38) Boundary: David Harding, Alistair Hughes Goal: Cathy Garroway, Emma Webb Wagg

Emergency: Matthew Eddy (16)

#### **Division Four**

Auburn vs Moorebank Sports @ 10.20am Field: Peter Humphries (35), Aidan Grosas (51) Boundary: Alison Stevens, John Trieu Goal: Scott McNeilage, Peter Nilson Emergency: Chris Marathakis (24)

#### U18 Challenge Cup

Penrith vs Holroyd-Parramatta @ 8.15am Field: Dean Garroway (52), Marco Basaglia (61) Boundary: Harrison Bond, Liam McNeilage Goal: Stephen Armstrong, Peter Roehrig

#### **Premier Division**

Western Suburbs vs East Coast Eagles @ 2.15pm Field: Matthew Gestier (2), Nathan Elsworthy (5), Justin

Boundary: Pat Cran, Gordon MacArthur, Luke McSpeerin

Goal: Frank Dicosmo, Angus Mckenzie-Wills

Emergency: Danny Deigan (3)

#### **Division One**

UTS vs Manly-Warringah @ 12pm

Field: Anton Lewis (1), Pierce Field (11), Paul Barron (22)

Boundary: Les Gonye, Sean Richardson

Goal: Roy Goh, Sergio Villagra

#### **U18 Premier Cup**

East Coast Eagles vs North Shore @ 10am

Field: Mark Hopkins (20), Will MacArthur (31), Sam

Skinner (44)

Boundary: Andy Burgess, Campbell Hislop Goal: Adam Gardner, Anthony Mitchell







Celebrating 80 years in 2010

PROUDLY SUPPORTING AFL SYDNEY UMPIRES



www.sydneyafl.com.au www.aflnswact.com.au

## WESTERN SUBURBS

NAME

**ROHAN LILLY** CHRIS LEES KRIS COCHRANE BEN ABSOLUM

DANIEL LAMBERT

MEDAIR KASSEM

**CLINT MCGRATH** EID KASSEM

DWAIN WATKINS (VC)

STEPHEN HUDSON (C)

MATT EURELL (LG) BILL LAFFERTY

ANDY EURELL

TIM LAMBERT

**BLAKE BRAY** LYN ROEHRIG

DAVID LINSEN MARCUS LINSEN

JACK BARRET

JARRYD LEAR DAVID CUSICK

JOEL MINICHIELO

**BRENTON MUMME** MARK BREAKWELL

CAL MCGUIRK (LG)

DARRYN CRESWELL

MATTHEW WITHERS (VC)

NO

4 5

6

7

9

11

12 14

15

16

17

18

21

22

25

29 30

31

32

35 37

40

## EAST COAST

| NO | NAME              | G | В |
|----|-------------------|---|---|
| 2  | KRISTIAN PEARSON  |   |   |
| 3  | JAMIE VLATKO      |   |   |
| 8  | SHANE RYAN        |   |   |
| 9  | JON VLATKO        |   |   |
| 10 | PETER DUGMORE     |   |   |
| 11 | RYAN SILVESTER    |   |   |
| 13 | MARK MAHER        |   |   |
| 14 | MARK GOODEY       |   |   |
| 15 | KIERAN MCREDMOND  |   |   |
| 16 | STEVE MERKEL      |   |   |
| 17 | BEN PHYSICK       |   |   |
| 18 | JACK DIMERY       |   |   |
| 19 | EUGENE KRUGER     |   |   |
| 20 | DANIEL SPITERI    |   |   |
| 21 | DAMIEN CHARLESTON |   |   |
| 23 | BEN ROGERS        |   |   |
| 24 | TRENT BAKER       |   |   |
| 25 | DEAN COSTELLO     |   |   |
| 26 | RYAN FITTON       |   |   |
| 27 | PETER VLATKO      |   |   |
| 28 | DAMIEN BOWLES     |   |   |
| 29 | ROWAN BILKEY      |   |   |
| 30 | STEVE O'CONNOR    |   |   |
| 35 | SCOTT PIERCE      |   |   |
| 36 | MIKE BEARDSLEY    |   |   |
| 37 | DARREN CHAPMAN    |   |   |
| 44 | JUSTIN STEER      |   |   |
| 49 | ETTIOSA OKUNBOR   |   |   |



























# **DIVISION ONE - PRELIMINARY FINAL**

# **UTS**

| NO | NAME             | G | В   |
|----|------------------|---|-----|
| 1  | TIM WALLACE      |   |     |
| 2  | TOM CHADWICK     |   |     |
| 4  | ANDREW DAVIS     |   |     |
| 6  | MATTHEW RYAN     |   |     |
| 7  | JOT LYNAS        |   |     |
| 11 | DAVID LAVENDER   |   |     |
| 12 | ANDREW KEITH     |   |     |
| 14 | ANDREW MORLEY    |   |     |
| 15 | ALAN KYMANTAS    |   |     |
| 21 | LUKE TRIMBOLI    |   |     |
| 22 | FRANK BOLAND     |   |     |
| 24 | TOM STEINFORT    |   |     |
| 26 | JAMES GARDINER   |   |     |
| 27 | BEN RUNDLE       |   |     |
| 28 | MARK TREWHELLA   |   |     |
| 31 | DUSTIN TEASDALE  |   |     |
| 33 | MARK PENNYCUICK  |   |     |
| 34 | SAM WAY          |   |     |
| 40 | MICHAEL MULLINS  |   |     |
| 43 | PATRICK WILSON   |   |     |
| 45 | FEARGHAL PURCELL |   |     |
| 50 | STEVEN NEAL      |   |     |
| 65 | HENRY MCGREGOR   |   |     |
| 78 | SIMON FITZGERALD |   |     |
| QΛ | TOM MCCBECOB     |   | l l |

# MANLY-WARRINGAH

| NO | NAME                 | G | В |
|----|----------------------|---|---|
| 1  | BLAKE BRENDAN        |   |   |
| 2  | JACK HAWKINS         |   |   |
| 3  | RICHARD BELL         |   |   |
| 4  | JUSTIN HALL          |   |   |
| 5  | TOM BECKETT          |   |   |
| 6  | SANDY BENT           |   |   |
| 8  | BART THOMPSON        |   |   |
| 9  | ANTHONY<br>ROBERTSON |   |   |
| 10 | MARCUS COBAN         |   |   |
| 11 | PAUL BOURKE          |   |   |
| 12 | JAMES MASON          |   |   |
| 13 | GARETH BENBOW        |   |   |
| 14 | MATT AHERN           |   |   |
| 15 | ERIC BURKE           |   |   |
| 16 | RYAN WEARNE          |   |   |
| 17 | JAMES HUME           |   |   |
| 18 | LEVI BRAIN           |   |   |
| 19 | CRAIG PRIDGEON       |   |   |
| 20 | ANGUS BUNCLE         |   |   |
| 22 | CAMERON KERR         |   |   |
| 23 | LUKE MURFITT         |   |   |
| 24 | JACOB GRAHAM         |   |   |
| 25 | WILL BASSIL          |   |   |
| 26 | ROB HART             |   |   |
| 30 | CAMERON KERR         |   |   |













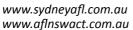














# **EAST COAST**

| NO | NAME               | G | В |
|----|--------------------|---|---|
| 1  | CAMPBELL FORD      |   |   |
| 2  | DANIEL LIM         |   |   |
| 4  | DAMON STEER        |   |   |
| 5  | MICHAEL NANCE      |   |   |
| 6  | NATHAN LEE         |   |   |
| 7  | MICHAEL CLINCH     |   |   |
| 8  | JESSE CLARK        |   |   |
| 9  | NATHAN CAMPBELL    |   |   |
| 10 | JACK HEMMINGS      |   |   |
| 11 | ETHAN BARCLAY      |   |   |
| 12 | TATE DIMECH        |   |   |
| 14 | AARON SAVAGE       |   |   |
| 15 | MATTHEW NEWSON     |   |   |
| 17 | ALEX FOXALL        |   |   |
| 20 | JONATHON SPENCER   |   |   |
| 21 | JOSHUA CUTTING     |   |   |
| 23 | JAREN SERDAR       |   |   |
| 24 | TRENT MONAGHAN     |   |   |
| 26 | DEAN COSTELLO      |   |   |
| 30 | LOUIS BUTLER       |   |   |
| 31 | ANTHONY BADDOCK    |   |   |
| 33 | CHRIS POLKINGHORNE |   |   |
| 35 | CIARAN FITZSIMONS  |   |   |
| 36 | JOSHUA PATIRA      |   |   |
| 38 | DOMINIC KILLWORTH  |   |   |
| 39 | JOSHUA BANCROFT    |   |   |
| 43 | JAKE PIANTA        |   |   |
| 46 | CORY DIMECH        |   |   |
| 46 | M. GOLDSWORTHY     |   |   |
| 47 | JACKSON PECQUEUX   |   |   |
| 61 | MARTIN KARAFILIS   |   |   |
| 63 | DANIEL HOY         |   |   |

# **NORTH SHORE**

| NO | NAME                  | G | В |
|----|-----------------------|---|---|
| 1  | RYAN TERREY           |   |   |
| 2  | MICHAEL TRENT         |   |   |
| 3  | CHARLIE CALLANDER     |   |   |
| 4  | DAMIEN SMITH          |   |   |
| 6  | JUSTIN FALCONER       |   |   |
| 8  | MITCHELL SCOTT        |   |   |
| 10 | JAMES BYERS           |   |   |
| 11 | MAX CARTER            |   |   |
| 12 | SEB TREVASKIS         |   |   |
| 13 | TOM AYNSLEY           |   |   |
| 14 | JOSH NATI             |   |   |
| 16 | ALEX HARMER           |   |   |
| 18 | LACHLAN KILPATRICK    |   |   |
| 19 | CAMERON LUDOWYKE      |   |   |
| 20 | ALEX BUIS             |   |   |
| 21 | CHRIS HURST           |   |   |
| 22 | TIM BRANSGROVE        |   |   |
| 23 | ANGUS RODGERS         |   |   |
| 24 | NED ANDERSON          |   |   |
| 25 | TIM WESTON            |   |   |
| 27 | PAT CODLING           |   |   |
| 28 | AIDAN MACCULLOCH      |   |   |
| 29 | RORY PRYOR            |   |   |
| 30 | MITCHELL<br>ROBERTSON |   |   |
| 31 | ZACH BRAY             |   |   |
| 34 | PETER CLEMENSON       |   |   |
| 35 | HUGH BUDDIN           |   |   |















# **DIVISION TWO - GRAND FINAL**

# SOUTHERN POWER

# UTS

| NO | NAME                    | G | В |
|----|-------------------------|---|---|
| 1  | LIAM DAVIS              |   |   |
| 2  | ALAN FRITSCH            |   |   |
| 4  | JAMES CLARKE            |   |   |
| 7  | PHILLIP HAMER           |   |   |
| 8  | STUART BRIERTY          |   |   |
| 9  | MICHAEL BELLMAN         |   |   |
| 10 | DOUGLAS SHOWELL         |   |   |
| 11 | MITCHELL NEW            |   |   |
| 14 | DUANE WILD              |   |   |
| 15 | MICHAEL FINDLAY         |   |   |
| 18 | ADAM COOK               |   |   |
| 20 | ADAM CARMODY            |   |   |
| 21 | ROD LOXLEY              |   |   |
| 22 | DAVID TAYLOR            |   |   |
| 23 | MATTHEW GRAHAM          |   |   |
| 24 | MARSHALL CAIRNDUFF      |   |   |
| 25 | LEON JOHNSON            |   |   |
| 27 | IAN HOLDER              |   |   |
| 28 | WILLIAM OAKLEY          |   |   |
| 29 | BEN JOHNSON             |   |   |
| 34 | RYAN KING-<br>THORNBURG |   |   |
| 36 | MATTHEW YOUNG           |   |   |
| 38 | RHYS DAVIS              |   |   |
| 44 | SIMON DAVIES            |   |   |

| NO | NAME               | G | В |
|----|--------------------|---|---|
| 3  | GEORGE CAPOZZI (C) |   |   |
| 6  | ANDREW THAIN       |   |   |
| 10 | ZAC JARDINE        |   |   |
| 13 | BARRY HOLLAND      |   |   |
| 16 | TRENT MASTERS      |   |   |
| 20 | STEVEN BOYD        |   |   |
| 20 | SCOTT ROBERTSON    |   |   |
| 23 | NICK HASLEM        |   |   |
| 30 | ALEX WHOOLEY       |   |   |
| 32 | JACOB FOX          |   |   |
| 35 | JAMES CURTIS       |   |   |
| 36 | STUART MCKELVIE    |   |   |
| 37 | PAUL KAPIRIS       |   |   |
| 42 | SAM KING           |   |   |
| 43 | ROCH HANMORE       |   |   |
| 50 | STEVE NEAL         |   |   |
| 51 | DARREN CLINTON     |   |   |
| 52 | SEAN FLEMING       |   |   |
| 53 | BRETT PAWSKY       |   |   |
| 56 | MATHEW WILLIAMS    |   |   |
| 57 | RYAN EAGLE         |   |   |
| 61 | JAMES MADSEN       |   |   |
| 62 | THOMAS WHITING     |   |   |
| 63 | MATHHEW WARNOCK    |   |   |
| 66 | ADRIAN IRELAND     |   |   |
| 71 | PHILIP BREDIN ©    |   |   |
| 77 | JACOB PRINCE       |   |   |
| 78 | TIM GROSS          |   |   |
| 82 | ALEX COWELL        |   |   |



























# **DIVISION THREE - GRAND FINAL**

# **MOOREBANK**

| NO | NAME                           | G | В |
|----|--------------------------------|---|---|
| 1  | DANIEL SAUNDERS                |   |   |
| 2  | PAUL MARKOU                    |   |   |
| 3  | ANDREW GALT                    |   |   |
| 8  | WADE APPS                      |   |   |
| 9  | BRIAN CURRANT                  |   |   |
| 11 | ROBERT THOMPSON-<br>LAING (VC) |   |   |
| 13 | MATTHEW SLIOGERTS              |   |   |
| 15 | ANDREW CRUWYS                  |   |   |
| 21 | ADAM FURLEY (C)                |   |   |
| 23 | BLAKE PARKER                   |   |   |
| 26 | SHAUN WICKEN                   |   |   |
| 29 | JOHNATHON MOORE                |   |   |
| 30 | BRADLEY SCHOPP                 |   |   |
| 33 | VICTOR PHAM                    |   |   |
| 34 | DANIEL SCHULSTAD               |   |   |
| 35 | ADAM MOORE (C)                 |   |   |
| 37 | RHYS HORTON                    |   |   |
| 38 | DANIEL GOJANOVIC               |   |   |
| 41 | BRETT STEPHAN                  |   |   |
| 44 | ZAK KUBICKI                    |   |   |
| 45 | BENJAMIN NORTJE                |   |   |
| 50 | MITCHELL DONOVAN               |   |   |
| 44 | ZAK KUBICKI                    |   |   |
| 45 | BENJAMIN NORTJE                |   |   |
| 49 | DANIEL MCCORMAC                |   |   |
| 50 | MITCHELL DONOVAN               | ` |   |

## **PENRITH**

| NO | NAME              | G | В |
|----|-------------------|---|---|
| 1  | BRYCE RONEY       |   |   |
| 2  | NATHAN ALLISON    |   |   |
| 3  | REECE JOHNSON     |   |   |
| 7  | DEAN SILJANOSKI   |   |   |
| 8  | BLAKE ROBERTS     |   |   |
| 10 | BEN ROBINSON      |   |   |
| 11 | DAVID BRADLEY     |   |   |
| 12 | TAYT CORLESS      |   |   |
| 13 | SAM LOCKHART      |   |   |
| 14 | JOSHUA ANASIS     |   |   |
| 15 | TIM CUMMINS       |   |   |
| 16 | BRAD PATHIUS      |   |   |
| 19 | ADAM WEST         |   |   |
| 20 | JOHN KEANE (VC)   |   |   |
| 21 | DAVID CUMMINGS    |   |   |
| 22 | JOSH HALL         |   |   |
| 23 | MITCHELL REINHARD |   |   |
| 25 | ADAM SHARP        |   |   |
| 26 | LACHLAN SMITH (C) |   |   |
| 27 | TOM HALL          |   |   |
| 28 | MAX MCNAMARA      |   |   |
| 30 | JUSTIN WELLER     |   |   |
| 31 | NATHAN ROWLEY     |   |   |
| 32 | MATTHEW PAYNE     |   |   |
| 36 | MARK WOODFORD     |   |   |
| 39 | MARK JACKSON      |   |   |
| 44 | BARON SAVANAH     |   |   |
| 48 | ALEX HENRY        |   |   |
| 51 | JAKE SHELLEY      |   |   |









# **DIVISION FOUR - GRAND FINAL**

# **AUBURN**

| NO | NAME              | GOALS | BEHINDS |
|----|-------------------|-------|---------|
| 1  | OZEM KASSEM       |       |         |
| 2  | NASSER HUSSEIN    |       |         |
| 3  | SHADI FARAJ       |       |         |
| 4  | RAMEH ZAOUD       |       |         |
| 5  | MOHAMMAD YAGHI    |       |         |
| 6  | SIRAJ MUSTAPHA    |       |         |
| 7  | MOUSTAFA NAHLE    |       |         |
| 8  | EMAD ELKHEIR      |       |         |
| 9  | MOHAMAD TARBINE   |       |         |
| 10 | MAJID HUSSEIN     |       |         |
| 11 | YOUSSEF DABLAN    |       |         |
| 12 | SALEM KASSEM      |       |         |
| 13 | RARBIE TAHA       |       |         |
| 14 | ASAD SURAYA       |       |         |
| 15 | HAKAM KASSEM      |       |         |
| 17 | OMAR KASSEM       |       |         |
| 18 | ALI FARAJ         |       |         |
| 19 | WASSIM ZOABI      |       |         |
| 20 | BILAL HUSSEIN     |       |         |
| 21 | WALID JAMAL-EDINE |       |         |
| 25 | AMMAR JAMAL-EDINE |       |         |
| 27 | IBRIHIM KASSEM    |       |         |
| 28 | MOUHAMED MASRI    |       |         |
| 32 | MOHAMED TAHA      |       |         |
| 33 | DONALD DIMMOCK    |       |         |
| 35 | HILLAL KARA-ALI   |       |         |

| 1/4 Time | 1/2 Time | 3/4 Time |
|----------|----------|----------|
|----------|----------|----------|

| Time | Ų, | Final |  |
|------|----|-------|--|
|      |    | _     |  |
|      |    |       |  |
|      |    |       |  |

# **MOOREBANK**

| NO      | NAME               | G    | В     |
|---------|--------------------|------|-------|
| 1       | PETER CONNAIRE     |      |       |
| 3       | MICHAEL PREPOST    |      |       |
| 4       | JOSEPH DENSLEY     |      |       |
| 5       | ANTHONY LOUREY     |      |       |
| 6       | TY DAVIS ( C )     |      |       |
| 7       | CHRISTOPHER HARRY  |      |       |
| 8       | MARK CULLINORE     |      |       |
| 9       | MATTHEW FOSTER     |      |       |
| 10      | PAUL SMITH         |      |       |
| 11      | ADAM WESTWOOD      |      |       |
| 12      | DAVID MCLEOD       |      |       |
| 13      | RYAN FORRESTER     |      |       |
| 14      | JAKE WESTON        |      |       |
| 15      | JEFF DROSCLE       |      |       |
| 17      | NICHOLAS DENKO     |      |       |
| 18      | JOSH ALLPORT ( VC) |      |       |
| 19      | RYAN ECKERT        |      |       |
| 25      | BRIAN FERRETT      |      |       |
| 26      | MATTHEW PAALL      |      |       |
| 28      | ADRIAN RODRIGUEZ   |      |       |
| 36      | LINDSAY CLARK      |      |       |
| 39      | CASH RAINBOW       |      |       |
| 40      | RICHARD BENSON     |      |       |
| 42      | DANIEL HOLMAN      |      |       |
| 46      | DANIEL VAN DE WOUW |      |       |
| 47      | BRENDAN MING       |      |       |
| 52      | RODNEY SHERATON    |      |       |
| 56      | PETER HOOPER       |      |       |
| 57      | LOGAN TURNBULL     |      |       |
| 1/4 Tir | ne 1/2 Time 3/4    | Time | Final |













# U18 CHALLENGE CUP - GRAND FINAL

# **PENRITH**

| NO | NAME              | G | В |
|----|-------------------|---|---|
| 1  | DANIEL SCHROOT    |   |   |
| 2  | LIAM MURPHY       |   |   |
| 3  | JAMES COLQUHOUN   |   |   |
| 4  | CAMPBELL HISLOP   |   |   |
| 5  | GRADY TAPPING     |   |   |
| 6  | JAMES HEATH       |   |   |
| 7  | JACK PONTON       |   |   |
| 8  | HARLEY STIBBARD   |   |   |
| 9  | BEN MCGOVERN      |   |   |
| 10 | NICK ADAMS        |   |   |
| 11 | RICK OOMS         |   |   |
| 12 | TOM NOBLE         |   |   |
| 13 | CHRIS NOLAN       |   |   |
| 14 | MATTHEW PAYNE     |   |   |
| 15 | JAMES DEVLIN      |   |   |
| 16 | LUKE SIMMONS      |   |   |
| 17 | MATT REARDON      |   |   |
| 18 | JACKSON SWARBRICK |   |   |
| 19 | MALEN WATSON      |   |   |
| 20 | JOSEPH HUNT       |   |   |
| 21 | JOHN SPICER       |   |   |
| 22 | SHAUN STEVENS     |   |   |
| 23 | GORDON HOWELL     |   |   |
| 24 | NATHAN WALKER     |   |   |
| 25 | ADAM SHARP        |   |   |
| 26 | NIC EDWARDS       |   |   |
| 27 | BEN PRIEST        |   |   |
| 28 | HAYDEN STRONG     |   |   |
| 30 | BRENDAN REED      |   |   |

# 1/4 Time







# HOLROYD-PARR.

| NO | NAME              | G | В |
|----|-------------------|---|---|
| 1  | JARRYD SMITH (VC) |   |   |
| 2  | GREG MARTIN       |   |   |
| 3  | BRENT JOHNSTON    |   |   |
| 4  | RYAN JOHNSTON (C) |   |   |
| 5  | ALBERT LEUNG      |   |   |
| 6  | STEPHEN WHITNEY   |   |   |
| 7  | JYE BRENNAN       |   |   |
| 8  | BEN JENISON       |   |   |
| 9  | SEAN MARCHANT     |   |   |
| 10 | JAKE MOBBS        |   |   |
| 11 | HARRISON PEMBLE   |   |   |
| 12 | RONNIE TALAB      |   |   |
| 13 | TIMOTHY WATSON    |   |   |
| 14 | SCOTT NOLAN       |   |   |
| 15 | BRADLEY GREEN     |   |   |
| 16 | PETER MARTINOLI   |   |   |
| 17 | MATT MARTLAND     |   |   |
| 18 | MARCO COLEDAN     |   |   |
| 19 | MATTHEW BURN      |   |   |
| 20 | ALEX HILLIER      |   |   |
| 21 | XAVIER FENNELL    |   |   |
| 22 | THOMAS MARTIN     |   |   |
| 23 | SAM NEILL         |   |   |
| 24 | MATTHEW CAHILL    |   |   |
| 25 | BLAKE MCFARLANE   |   |   |
| 26 | BRAD BURN         |   |   |
| 27 | WAI-YIN TSANG     |   |   |
| 28 | JACOB VAN GROESON |   |   |
| 41 | RHYSE LUBEZIC     |   |   |











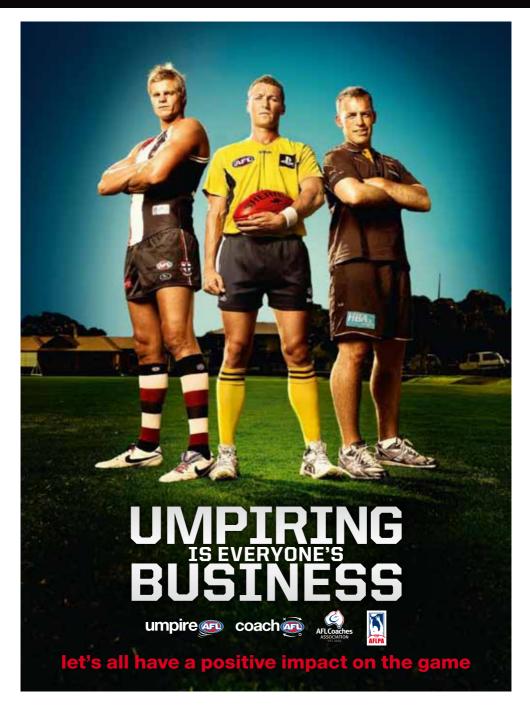












## CODE OF CONDUCT

#### **PARENTS, SPECTATORS & SUPPORTERS:**

- \* Remember that you are there for the participants to enjoy the game.
- \* Encourage participation, but don't force it.
- \* Teach that enjoyment is more important than winning.
- \* Never ridicule mistakes or losses Supporters are there to support not downgrade.
- \* Lead by example and respect all players, coaches, umpires, administrators and spectators.
- \* Physical or verbal abuse will not be tolerated.
- \* Recognise all volunteers who give up their valuable time.
- \* Never publicly criticise umpires, rather raise personal concerns with club officials in private.
- \* Do not use remarks based on race, religion, gender or ability as many such comments are politically incorrect and it is your coach, team-mates, Club and family that are let down with such remarks.
- \* Respect the facilities and equipment of their own and opposing Clubs.
- \* Do not engage in physical and/or verbal intimidation, abuse or conduct toward any player, official, umpire or supporter. Such actions are totally unacceptable.
- \* Condemn the use of violence in any form, whether it is by spectators, coaches, officials or players.
- \* Abusive language is unacceptable.

## **ALCOHOL**

## IS NOT PERMITTED

TO BE TAKEN

**ONTO THE** 

**GROUND** 



## WHERE CAN YOU FIND US?

# All you need to know about AFL Sydney is available online

# www.sydneyafl.com.au

Latest News Results

2010 Fixtures Ladders

Photo Gallery AFL Sydney Forms

All the details and player information will be available on the website by 9pm on the day of the match

Quality action photos of selected AFL Sydney games can be viewed at:
www.saflphotos.com.au/info/
Enquiries: Michael Vettas on 0414 899 515



# AFL Sydney Statistics After Round 18

| PREMIER DIVISION | P  | w  | L  | D | F    | Α    | %   | P  |
|------------------|----|----|----|---|------|------|-----|----|
| SYDNEY UNI       | 18 | 16 | 2  | - | 2123 | 1260 | 168 | 64 |
| WEST. SUBURBS    | 18 | 15 | 3  | - | 1861 | 1058 | 175 | 60 |
| EAST COAST       | 18 | 13 | 5  | - | 2129 | 1105 | 192 | 52 |
| NORTH SHORE      | 18 | 12 | 6  | - | 1915 | 1300 | 147 | 48 |
| PENNANT HILLS    | 18 | 10 | 8  | - | 1496 | 1384 | 108 | 40 |
| ST GEORGE        | 18 | 6  | 12 | - | 1193 | 1706 | 69  | 24 |
| BALMAIN          | 18 | 6  | 12 | - | 1242 | 2173 | 57  | 24 |
| CAMPBELLTOWN     | 18 | 6  | 12 | - | 1173 | 2075 | 56  | 24 |
| UNSW/ES          | 18 | 4  | 14 | - | 1377 | 1771 | 77  | 16 |
| WOLLONGONG       | 18 | 2  | 16 | - | 1229 | 1906 | 64  | 8  |

| DIVISION THREE | P  | w  | L  | D | F    | Α    | %   | P  |
|----------------|----|----|----|---|------|------|-----|----|
| MOOREBANK      | 18 | 16 | 2  | - | 1762 | 759  | 232 | 64 |
| UTS            | 18 | 14 | 4  | - | 1656 | 822  | 201 | 56 |
| PENRITH        | 18 | 13 | 5  | - | 1814 | 930  | 195 | 52 |
| SOUTHERN POWER | 18 | 11 | 6  | - | 1489 | 1004 | 148 | 48 |
| MACQUARIE UNI  | 18 | 10 | 8  | - | 1338 | 1168 | 114 | 40 |
| EAST COAST     | 18 | 7  | 11 | - | 1174 | 1234 | 95  | 28 |
| SYDNEY UNI     | 18 | 6  | 12 | - | 1058 | 1335 | 79  | 24 |
| CAMPBELLTOWN   | 18 | 6  | 12 | - | 893  | 1714 | 52  | 24 |
| PENNANT HILLS  | 18 | 4  | 14 | - | 719  | 1588 | 45  | 16 |
| HOLROYD-PARR.  | 18 | 2  | 16 | - | 621  | 1970 | 31  | 8  |
|                |    |    |    |   |      |      |     |    |

| DIVISION ONE  | Р  | w  | L  | D | F    | Α    | %   | Р  |
|---------------|----|----|----|---|------|------|-----|----|
| UTS           | 18 | 16 | 2  | - | 1664 | 592  | 281 | 64 |
| MANLY-WARR.   | 18 | 14 | 4  | - | 1478 | 898  | 164 | 56 |
| SYDNEY UNI    | 18 | 13 | 5  | - | 1385 | 730  | 189 | 52 |
| MACQUARIE UNI | 18 | 12 | 5  | - | 1483 | 876  | 169 | 52 |
| NORTH SHORE   | 18 | 11 | 7  | - | 1311 | 1049 | 124 | 44 |
| PENNANT HILLS | 18 | 8  | 10 | - | 1052 | 1279 | 82  | 32 |
| EAST COAST    | 18 | 5  | 13 | - | 928  | 1352 | 68  | 20 |
| WEST. SUBRUBS | 18 | 5  | 13 | - | 799  | 1508 | 52  | 20 |
| WOLLONGONG    | 18 | 3  | 15 | - | 824  | 1733 | 47  | 12 |
| UNSW/ES       | 18 | 2  | 16 | - | 775  | 1682 | 46  | 8  |

| DIVISION FOUR    | Р  | w  | L  | D | %   | Р  |
|------------------|----|----|----|---|-----|----|
| AUBURN           | 18 | 18 | 0  | - | 286 | 72 |
| SAINTS AFC       | 18 | 12 | 5  | - | 186 | 52 |
| MOOREBANK SPORTS | 18 | 12 | 6  | - | 195 | 48 |
| MAC UNI WARRIORS | 18 | 12 | 6  | - | 188 | 48 |
| UTS              | 18 | 11 | 6  | - | 178 | 48 |
| PENRITH          | 18 | 11 | 7  | - | 126 | 44 |
| MANLY-WARRINGAH  | 18 | 10 | 8  | - | 120 | 40 |
| NOR-WEST         | 18 | 10 | 8  | - | 92  | 40 |
| SYDNEY UNI       | 18 | 7  | 11 | - | 85  | 28 |
| MAC UNI KOOKAS   | 18 | 7  | 11 | - | 50  | 28 |
| UNSW/ES          | 18 | 6  | 12 | - | 72  | 24 |
| SOUTHERN POWER   | 18 | 5  | 13 | - | 67  | 20 |
| CAMDEN           | 18 | 3  | 15 | - | 44  | 12 |
| HOLROYD-PARR.    | 18 | 0  | 18 | - | 15  | 0  |

| DIVISION TWO      | Р  | w  | L  | D | F    | Α    | %   | MR |
|-------------------|----|----|----|---|------|------|-----|----|
| SOUTHERN<br>POWER | 18 | 17 | 1  | - | 2178 | 648  | 336 | 94 |
| UTS               | 18 | 17 | 1  | - | 1758 | 789  | 222 | 94 |
| HOLROYD-PARR.     | 18 | 12 | 6  | - | 1576 | 1236 | 127 | 66 |
| NOR-WEST          | 18 | 10 | 8  | - | 1534 | 1168 | 131 | 55 |
| SYDNEY UNI        | 17 | 9  | 8  | - | 1128 | 1063 | 106 | 52 |
| BALMAIN           | 17 | 6  | 11 | - | 98   | 1581 | 62  | 35 |
| ST GEORGE         | 17 | 5  | 12 | - | 1048 | 1396 | 75  | 29 |
| CAMDEN            | 17 | 5  | 12 | - | 859  | 1519 | 56  | 29 |
| MANLY-WARR.       | 18 | 5  | 13 | - | 1000 | 1529 | 65  | 27 |
| UNSW/ES           | 18 | 2  | 16 | - | 871  | 2004 | 43  | 11 |

| U18 PREMIER CUP | Р  | w  | L  | D | %   | MR |
|-----------------|----|----|----|---|-----|----|
| EAST COAST      | 16 | 12 | 3  | - | 225 | 81 |
| NORTH SHORE     | 16 | 11 | 3  | - | 194 | 81 |
| SYDNEY UNI      | 16 | 10 | 5  | - | 196 | 68 |
| ST GEORGE       | 15 | 10 | 5  | - | 109 | 66 |
| PENNANT HILLS   | 16 | 8  | 7  | - | 146 | 56 |
| WEST. SUBURBS   | 16 | 7  | 9  | - | 76  | 43 |
| ST IGNATIUS'    | 15 | 5  | 9  | - | 101 | 40 |
| UNSW/ES         | 16 | 4  | 11 | - | 66  | 31 |
| WOLLONGONG      | 15 | 4  | 11 | - | 59  | 26 |
| CAMPBELLTOWN    | 15 | 0  | 15 | - | 9   | 0  |

# AFL Sydney Statistics After Round 18

| U18 CHALLENGE     | Р  | w  | L  | D | %    | Р   |
|-------------------|----|----|----|---|------|-----|
| PENRITH           | 16 | 12 | 0  | - | 1265 | 100 |
| SOUTHERN POWER    | 15 | 10 | 4  | - | 134  | 73  |
| HOLROYD-PARR.     | 16 | 8  | 7  | - | 128  | 56  |
| MANLY-WARRINGAH   | 15 | 6  | 9  | - | 63   | 40  |
| MACQUARIE UNI     | 15 | 5  | 10 | - | 57   | 33  |
| MOOREBANK SPORTS  | 15 | 4  | 11 | - | 52   | 26  |
| EAST COAST EAGLES | 16 | 3  | 13 | - | 42   | 18  |

## Club Championship

|                         | SEN | RES | U18/3'S | W   | TOT  |
|-------------------------|-----|-----|---------|-----|------|
| UTS                     | 96  | 68  | 28      |     | 192  |
| SOUTHERN POWER          | 102 | 48  | 30      |     | 180  |
| SYDNEY UNIVERSITY       | 96  | 52  | 26      |     | 174  |
| MOOREBANK SPORTS        | 96  | 48  | 14      |     | 158  |
| PENRITH                 | 78  | 44  | 36      |     | 158  |
| NORTH SHORE             | 72  | 44  | 30      |     | 146  |
| WESTERN SUBURBS         | 90  | 20  | 18      |     | 128  |
| MACQUARIE<br>UNIVERSITY | 78  | 36  | 14      |     | 128  |
| EAST COAST EAGLES       | 78  | 20  | 30      |     | 128  |
| MANLY WARRINGAH         | 84  | 20  | 18      |     | 122  |
| NOR WEST                | 60  | 40  | 18      | 10  | 110  |
| PENNANT HILLS           | 60  | 32  | -       |     | 110  |
| HOLROYD PARRAMATTA      | 72  | 8   | 18      |     | 102  |
| ST GEORGE               | 36  | 22  | 22      |     | 83   |
| BALMAIN DOCKERS         | 36  | 26  | 25      | 6.2 | 68.2 |
| CAMPBELLTOWN            | 36  | 24  | 5       |     | 65   |
| CAMDEN                  | 33  | 12  | -       | 4.5 | 49.5 |
| UNSW/ES                 | 24  | 8   | 14      |     | 46   |
| WOLLONGONG              | 12  | 12  | 13      |     | 37   |

### Leading Goalkickers

| PREMIER DIVISION  |          |    |     |
|-------------------|----------|----|-----|
| M. EURELL         | (WSUB)   | 5  | 69  |
| J. VLATKO         | (EC)     | 1  | 67  |
| M. EGAN           | (SUNI)   | 4  | 63  |
| N. DAVIS          | (BAL)    | 2  | 62  |
| B. ABBOTT         | (UNSW)   | 0  | 44  |
|                   |          |    |     |
| P. WILSON         | (UTS)    | 4  | 52  |
| S. CATIONS        | (MAC)    | 3  | 40  |
|                   | (SYD)    |    |     |
| C. WALSH          | ` '      | 0  | 31  |
| B. HARLAND        | (MAC)    | 1  | 30  |
| A. THAIN          | (UTS)    | 0  | 28  |
| DIVISION TWO      |          |    |     |
| A. FRITSCH        | (SPOW)   | 2  | 103 |
| A. THAIN          | (UTS)    | 0  | 49  |
| A. KYPRIANOU      | (BAL)    | 4  | 43  |
| D. WORRELL        | (HOL)    | 0  | 39  |
| L. AYLING         | (NWEST)  | 4  | 37  |
| L. AYLING         | (INWEST) | 4  | 3/  |
| DIVISION THREE    |          |    |     |
| L. HALL           | (POW)    | 7  | 62  |
| R. THOMPSON-LAING | (MOO)    | 6  | 60  |
| C. PERKINS        | (SYD)    | 10 | 49  |
| B. ROBERTS        | (PEN)    | 3  | 49  |
| B. ROBINSON`      | (PEN)    | 1  | 41  |
| D. NODINGON       | (1 214)  | •  | 7.  |
| DIVISION FOUR     |          |    |     |
| S. KASSEM         | (AUB)    | 1  | 108 |
| O. KASSEM         | (AUB)    | 10 | 54  |
| T. DAVIS          | (MOO)    | 0  | 48  |
| J. BRADLEY        | (PEN)    | 1  | 40  |
| S. UGLOW          | (WARR)   | 3  | 40  |
|                   | , ,      |    |     |
| U18 PREMIER CUP   |          |    |     |
| G. ROBBIE         | (SUNI)   | 2  | 53  |
| B. SHARP          | (STG)    | 2  | 47  |
| C. SPECHA         | (WSUB)   | 2  | 46  |
| E. BARCLAY        | (EAST)   | 0  | 35  |
| U18 CHALLENGE CUP |          |    |     |
| B. MCGOVERN       | (PEN)    | 7  | 79  |
| B. MCLEAN         | (HOL)    | 1  | 50  |
|                   |          |    |     |

### KEEP UP TO DATE WITH ALL THINGS FOOTY

TUNE INTO SYDNEY'S 2GB, 873AM EVERY SATURDAY MORNING AT 11AM FOR THE BOUNCE - A RADIO SHOW KEEPING EVERYONE UP TO DATE WITH WHAT'S HAPPENING IN THE AFL. THE SHOW IS HOSTED BY BRAD MCEWAN FROM CHANNEL 10 AND COMEDIAN CHRIS RADBURN.

A. MCKENZIE-WILLS

J. BRENNAN

AT 5PM SWITCH OVER TO 2SM 1269 AM FOR AFL TODAY. HEAR INTERVIEWS WITH THE GAMES BIGGEST STARS.



48

34

(MAN)

(HOL)

# **AFL Sydney Statistics** After Finals - Week Two

#### Premier Division

SYDNEY UNIVERSITY 3.0, 6.1, 10.9, 14.10 (94) WESTERN SUBURBS 2.3, 8.4, 10.6, 12.9 (81)

GOALS

SYDNEY UNIVERSITY

M. Egan 4, A. Lee 2, B. Mankarious 2, D. Mitchell 1, J. McGuirk 1,

A. McConnochie 1, T. Roberts 1, A. Kraefft 1, J. Martin 1

WESTERN SUBURBS

M. Eurell 4, E. Kassem 3, D. Cresswell 2, R. Lilly 1, K. Cochrane 1,

SYDNEY UNIVERSITY

D. Mitchell, J. Caspersonn, A. McConnochie, T. Elkington, A. Turco,

WESTERN SUBURBS

D. Linsen, M. Kassem, D. Lambert, D. Watkins, M. Eurell, D. Cusick

EAST COAST EAGLES 1.0, 6.2, 8.2, 12.5 (77) PENNANT HILLS 5.3, 5.3, 8.7, 10.12 (72)

GOALS

FAST COAST FAGLES

M. Goodey 4, J. Vlatko 2, R. Fitton 1, P. Dugmore 1, T. Baker 1,

D. Chapman 1, D. Spiteri 1, J. Dimery 1

PENNANT HILLS

A. Brawn 4, T. Angel 2, N. Bills 2, M. Aitken 1, L. Bilbe 1

EAST COAST EAGLES

J. Steer, D. Charleston, M. Goodey, J. Dimery, D. Costello, E. Kruger

PENNANT HILLS

M. McCamey, K. Wright, A. Fraunfelter, J. Clarke, A. Brawn, D. Dell'Aquila

#### Division One

MANIY-WARRINGAH 3.1, 3.2, 7.6, 9.6 (60) MACQUARIE UNIVERISITY 2.2, 4.5, 6.6, 8.10 (58)

GOALS

MANLY-WARRINGAH

C. McManus 4, L. Murfitt 2, J. Graham 1, A. Robertson 1, J. Hall 1

MACQUARIE LINIVERSITY

B. Harland 2, B. Moore 2, S. Cations 1, D. Connors 1, B. Cooper 1, J. Murphy 1

BEST

MANLY-WARRINGAH

C. McManus, M. Ahern, A. Robertson, J. Graham, L. Murfitt, G. Benbow MACQUARIE UNIVERSITY

D. Brogan, T. Scoular, B. Cooper, G. Clarke, A. Polkinghorne, J. Brackin

#### **Division Two**

LITS 2.2, 6.7, 10.10, 14.14 (98) NOR-WEST 3.0, 3.1, 4.3, 6.7 (43)

GOALS

A. Thain 4, P. Kapiris 4, A. Cowell 2, D. Clinton 2, G. Capozzi 1,

B. Pawsky 1 NOR-WEST

L. Ayling 3, P. Webster 1, C. Wenselowski 1, S. Tibben 1

LITS

B. Holland, D. Clinton, R. Hanmore, A. Whooley, J. Curtis, P. Kapiris

J. Cass, B. Cain, O. Butcher, L. Eldridge, J. Pascoe, C. Graf

### **Division One**

4.2, 6.3, 8.3, 13.6 (84) SYDNEY UNIVERSITY UTS 1.2, 3.3, 4.4, 4.5 (29)

GOALS

SYDNEY UNIVERSITY

C. Walsh 5, N. Lye 3, M. Killicoat 1, C. Wilkinson 1, A. Holmes 1,

C. Kendrick 1, N. Roberts 1

M. Trehwella 1, A. Davis 1, P. Wilson 1, H. McGregor 1

SYDNEY UNIVERSITY

W. Pearse, M. Atkinson, C. Kendrick, L. Higgins, M. Carey, N. Roberts

A. Keith, H. McGregor, A. Kymantas, T. Chadwick, A. Morley, S. Way

## **Division Three**

PENRITH 43 85 139 1312 (90) UTS 2.2, 5.4, 6.4, 10.7 (67)

GOALS

J. Anasis 3, B. Robinson 3, D. Cummings 3, B. Roberts 2,

M. McNamara 1, T. Cummins 1

R. Benson 4, S. Donaldson 1, M. Keene 1, H. Baldock 1, N. Allardice 1, D. Coffey 1, D. Beaton 1

BEST

PENRITH

D. Bradley, B. Roney, J. Keane, J. Anasis, A. West, D. Siljanoski

LITS

H. Baldock, S. Donaldson, S. McKelvie, M. Russell, S. Silver, D. McGrath

# AFL Sydney Statistics After Finals - Week Two

### **Division Four**

MOOREBANK SPORTS 5.3, 6.6, 9.7, 11.8 (74) SAINTS AFC 1.1, 2.1, 4.4, 8.4 (52)

GOALS

MOOREBANK SPORTS

N. Denko 3, J. Droscher 2, M. Paall 1, M. Seckold 1, B. Ferrett 1, A. Westwood 1, P. Connaire 1, J. Allport 1

SAINTS a.f.c

B. Somerville 3, S. Graham 2, C. Barnes 1, J. King 1, M. Dunlea 1 BEST

MOOREBANK SPORTS

A. Westwood, N. Denko, P. Smith, J. Allport, M. Paall, C. Rainbow SAINTS a.f.c

S. Wallace, J. King, A. Tremellen, T. Shaw, P. Conduit, M. Dunlea

### U18 Premier Cup

SYDNEY UNIVERSITY 1.3, 8.8, 9.9, 11.16 (82) EAST COAST EAGLES 2.0, 2.4, 6.4, 7.5 (47)

GOALS

SYDNEY UNIVERSITY

T. Aitken 3, T. Barrett 2, H. Orr 1, A. Yakimov 1, G. Robbie 1, D. Knight 1, C. Moller 1. T. Considine 1

EAST COAST EAGLES

E. Barclay 2, D. Lim 2, A. Foxall 2, C. Polkinghorne 1 BEST

SYDNEY UNIVERSITY

H. Orr, T. Barrett, M. Hartley, M. Krochmal, T. Considine, D. Knight EAST COAST EAGLES

C. Ford, J. Clark, D. Lim, A. Baddock, J. Pianta, D. Killworth

NORTH SHORE 3.2, 3.4, 5.7, 8.9 (57) PENNANT HILLS 1.1, 4.5, 4.6, 6.10 (46)

**GOALS** 

NORTH SHORE

T. Weston 2, A. Rodgers 2, R. Pryor 1, M. Carter 1, S. Trevaskis 1, M. Trent 1

PENNANT HILLS

T. Wales 3, T. Rivers 2, D. Bull 1

BEST

NORTH SHORE

M. Trent, C. Callander, L. Kilpatrick, P. Clemenson, A. Harmer,

S. Trevaskis

PENNANT HILLS

O. Tweeddale, T. Wales, S. Wray, R. Dawe, F. Nixon, T. Edmonds

## U18 Challenge Cup

HOLROYD-PARRAMATTA 0.3, 1.6, 4.12, 6.12 (48) SOUTHERN POWER 1.0, 2.2, 2.3, 5.8 (38)

GOALS

HOLROYD-PARRAMATTA

J. Brennan 2, J. Smith 1, P. Martinoli 1, A. Hillier 1, R. Talab 1 SOUTHERN POWER

B. McLean 3. D. Jackson 1. C. Andrews 1

REST

HOLROYD-PARRAMATTA

S. Neill, B. Jenison, J. Smith, B. Johnston, M. Coledan, M. Cahill SOUTHERN POWER

B. McLean, D. Jackson, A. Clarke, T. Van Greunsven, A. Wynn, J. Furci

## AFL (NSW/ACT) E-Newsletter

AFL (NSW/ACT) now has a fortnightly E-Newsletter keeping everyone up to date with all that is happening in NSW and the ACT. To subscribe to the newsletter and for your chance to win a signed Sydney Swans Guernsey visit www. aflnswact.com.au and click on "Sign up for our Newsletter" on the homepage. The winner of the prize will be selected at random.

## Join AFL (NSW/ACT) on Facebook

AFL (NSW/ACT) has just joined the social network site Facebook. To become a fan write AFLNSWACT in the search engine at the top of the page, click on our logo and then "like this page." Once complete you find out all of the latest news first!

## **AFL SYDNEY FIXTURE**

Rd 1: April 10 - 11

North Shore 20.16.136 vs. Wollongong 11.7.72 Balmain Dockers 8.5.53 vs. Sydney Uni 30.25.205 East Coast 19.13.127 vs. UNSW/ES 5.6.36 Western Suburbs 14.11.95 vs. St George 8.10.58 Pennant Hills 19.19.133 vs. Cambelltown 8.4.52

Rd 2: April 17

Campbelltown 13.10.88 vs. Balmain Dockers 10.3.67 St George 9.6.60 vs. East Coast 20.17.137 Sydney Uni 12.11.83 vs. Western Suburbs 22.14.146 UNSW/ES 5.10.40 vs. North Shore 15.8.98 Wollongong 4.6.30 vs. Pennant Hills 4.9.33

Rd 3: April 23 - 25

East Coast 10.8.68 vs Sydney Uni 10.15.75
Cambelltown 12.13.85 vs. Wollongong 10.15.75
North Shore 23.26.164 vs. St George 12.7.79
Western Suburbs 20.12.132 vs. Balmain 5.14.44
Pennant Hills 15.17.107 vs. UNSW/ES 19.10.124

Rd 4: May 1 - 2

North Shore 17.17.119 vs. Sydney Uni 6.14.50 St George 13.9.87 vs. Pennant Hills 10.8.68 UNSW/ES 17.8.110 vs. Wollongong 11.17.83 Balmain Dockers 2.4.16 vs. East Coast 36.25.241 West. Suburbs 18.14.122 vs. Campbelltown 16.8.104

Rd 5: May 8 - 9

Pennant Hills 8.18.66 vs. Sydney Uni 16.14.110 North Shore 21.23.149 vs. Balmain 6.5.41 East Coast 13.7.85 vs. Western Suburbs 9.13.67 Wollongong 6.13.49 vs. St George 9.8.62 Campbelltown 13.22.100 vs. UNSW/ES 11.6.72

Rd 6: May 15 - 16

Balmain Dockers 9.2.56 vs. Pennant Hills 24.10.154 Sydney Uni 20.19.139 vs. Wollongong 11.11.77 East Coast 13.22.100 vs. Campbelltown 18.12.120 St George 18.5.113 vs. UNSW/ES 10.11.71 Western Suburbs 11.12.78 vs. North Shore 11.8.74

Rd 7: May 22 - 23

North Shore 12.10.82 vs. East Coast Eagles 14.7.91 UNSW/ES 9.13.67 vs. Sydney Uni 15.17.107 Campbelltown 6.13.49 vs. St George 10.19.79 Wollongong 22.13.145 vs. Balmain 15.10.100 Pennant Hills 11.20.86 vs. Western Suburbs 8.6.54

Rd 8: May 29 - 30

Balmain Dockers 17.5.107 vs. UNSW/ES 14.10.94 East Coast 15.15.105 vs. Pennant Hills 7.6.48 Western Suburbs 19.12.126 vs. Wollongong 5.8.38 Sydney Uni 10.15.75 vs. St George 7.5.47 North Shore 23.13.151 vs. Campbelltown 12.11.83

Rd 9: June 5

Pennant Hills 10.10.70 vs. North Shore 5.12.42 St George 12.6.78 vs. Balmain Dockers 19.10.124 Campbelltown 9.14.68 vs. Sydney Uni 19.18.132 UNSW/ES 5.7.37 vs. Western Suburbs 9.14.68 Wollongong 6.8.44 vs. East Coast Eagles 22.16.148

Finals Wk 1: August 28-29

**Western Suburbs 15.11.101** vs East Coast 10.10.70 **Pennant Hills 12.8.80** vs North Shore 8.15.63

AFD I

www.sydneyafl.com.au www.aflnswact.com.au Rd 10: June 19 - 20

Campbelltown 8.9.57 vs. Pennant Hills 6.7.43 UNSW/ES 9.8.62 vs. East Coast 17.15.117 St George 7.5.47 vs. Western Suburbs 15.12.102 Wollongong 8.8.56 vs. North Shore 15.15.105 Sydney Uni 25.12.162 vs. Balmain Dockers 8.2.50

Rd 11: June 26 - 27

Western Suburbs 10.10.70 vs. Sydney Uni 12.8.80 North Shore 14.21.105 vs. UNSW/ES 8.7.55 Pennant Hills 14.9.93 vs. Wollongong 13.7.85 East Coast 18.14.122 vs. St George 4.8.32 Balmain 13.11.89 vs. Campbelltown 9.12.66

Rd 12: July 3

St George 7.5.47 vs. North Shore 13.9.87 Balmain 3.11.29 vs. Western Suburbs 17.23.125 Wollongong 20.15.135 vs. Campbelltown 48.32 UNSW/ES 8.10.58 vs. Pennant Hills 9.15.69 Sydney Uni 16.19.115 vs. East Coast 12.5.77

Rd 13: July 10

North Shore 14.10.94 vs. Sydney Uni 24.10.154 Pennant Hills 21.11.137 vs. St George 12.7.79 Wollongong 5.16.46 vs. UNSW/ES 23.10.148 Campbelltown 1.4.10 vs. West. Suburbs 26.15.171 East Coast 17.19.121 vs. Balmain Dockers 7.2.44

Rd 14: July 17 - 18

Balmain Dockers 9.9.63 vs. North Shore 14.10.94 UNSW/ES 14.14.98 vs. Campbelltown 11.10.76 Sydney Uni 16.12.108 vs. Pennant Hills 7.13.55 Western Suburbs 15.13.103 vs. East Coast 8.12.60 St George 12.12.84 vs. Wollongong 11.10.76

Rd 15: July 31

Western Suburbs 9.9.63 vs. Pennant Hills 6.6.42 East Coast 10.17.77 vs. North Shore 3.9.27 Balmain Dockers 12.11.83 vs Wollongong 10.11.71 St George 10.7.67 vs. Campbelltown 10.14.74 Sydney Uni 16.16.112 vs. UNSW/ES 11.12.78

Rd 16: August 7 - 8

Wollongong 7.6.48 vs. Sydney Uni 12.11.83 Campbelltown 2.3.15 vs. East Coast 21.19.145 UNSW/ES 8.8.56 vs. St George 12.12.84 Pennant Hills 12.16.88 vs. Balmain Dockers 7.9.51 North Shore 8.14.62 v Western Suburbs 15.13.103

Rd 17: August 14 - 15

North Shore 22.14.146 vs. Pennant Hills 15.10.100 Western Suburbs 19.14.128 vs. UNSW/ES 12.5.77 Sydney Uni 32.23.215 vs. Campbelltown 8.5.53 East Coast 33.33.231 vs. Wollongong 8.7.55 Balmain Dockers 15.12.102 vs. St George 10.6.66

Rd 18: August 21

St George 3.6.24 vs. Sydney Uni 17.15.117
Pennant Hills 15.14.104 vs. East Coast 15.5.77
UNSW/ES 14.10.94 vs. Balmain Dockers 18.16.124
Wollongong 6.7.43 vs. Western Suburbs 17.6.108
Campbelltown 6.5.41 vs. North Shore 28.12.180

Finals Wk 2: September 4-5 Sydney University 14.10.94 vs. Western Suburbs 12.9.81 East Coast Eagles 12.5.77 vs. Pennant Hills 10.12.72

# AFL STATISTICS

| NAME                | Р  | W  | L  | D | F    | Α    | %   | PTS |
|---------------------|----|----|----|---|------|------|-----|-----|
| COLLINGWOOD         | 22 | 17 | 4  | 1 | 2349 | 1658 | 141 | 70  |
| GEELONG CATS        | 22 | 17 | 5  | 0 | 2518 | 1702 | 147 | 68  |
| ST KILDA            | 22 | 15 | 6  | 1 | 1935 | 1591 | 121 | 62  |
| WESTERN<br>BULLDOGS | 22 | 14 | 8  | 0 | 2174 | 1734 | 125 | 56  |
| SYDNEY SWANS        | 22 | 13 | 9  | 0 | 2017 | 1863 | 108 | 52  |
| FREMANTLE           | 22 | 13 | 9  | 0 | 2168 | 2087 | 103 | 52  |
| HAWTHORN            | 22 | 12 | 9  | 1 | 2044 | 1847 | 110 | 50  |
| CARLTON             | 22 | 11 | 11 | 0 | 2143 | 1983 | 108 | 44  |
| KANGAROOS           | 22 | 11 | 11 | 0 | 1930 | 2208 | 87  | 44  |
| PORT ADELAIDE       | 22 | 10 | 12 | 0 | 1749 | 2123 | 82  | 40  |
| ADELAIDE            | 22 | 9  | 13 | 0 | 1763 | 1870 | 94  | 36  |
| MELBOURNE           | 22 | 8  | 13 | 1 | 1863 | 1971 | 94  | 34  |
| BRISBANE LIONS      | 22 | 7  | 15 | 0 | 1775 | 2158 | 82  | 28  |
| ESSENDON            | 22 | 7  | 15 | 0 | 1930 | 2402 | 80  | 28  |
| RICHMOND            | 22 | 6  | 16 | 0 | 1714 | 2348 | 73  | 24  |
| WEST COAST          | 22 | 4  | 18 | 0 | 1773 | 2300 | 77  | 16  |

#### **Finals Week One**

Geelong 11.13.79 v St Kilda 12.11.83 Fremantle 14.10.94 v Hawthorn 8.16.64 Collingwood 17.22.124 v Western Bulldogs 8.14.62 Sydney Swans 14.15.99 v Carlton 13.16.94

#### **Finals Week Two**

Geelong Cats v Fremantle at MCG Western Bulldogs v Sydney Swans at MCG